

Credit Card Transaction Report

Revenue

55M

Amount

45M


Interest

8M

Count

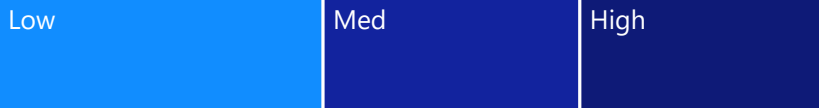
12M

Card_Category	Sum of Revenue	Sum of Total_Trans_Amt	Sum of Interest_Earned
Blue	4,61,39,397.74	36957875	64,95,887.74
Silver	55,86,332.28	4586746	8,12,081.28
Gold	24,54,072.16	2024078	3,73,784.16
Platinum	11,35,608.05	953314	1,61,629.05
Total	5,53,15,410.23	44522013	78,43,382.23

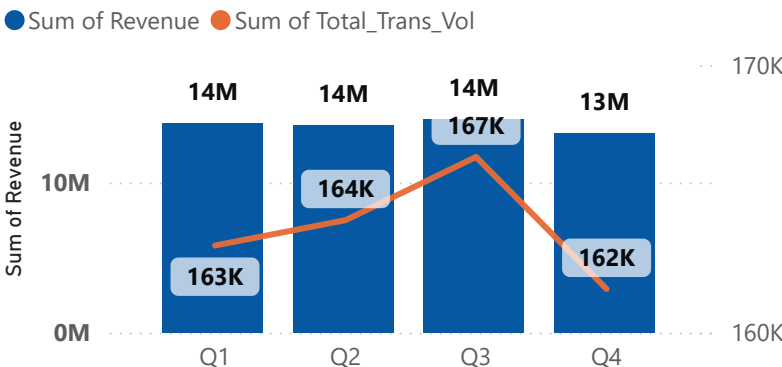


Week_Start_Date

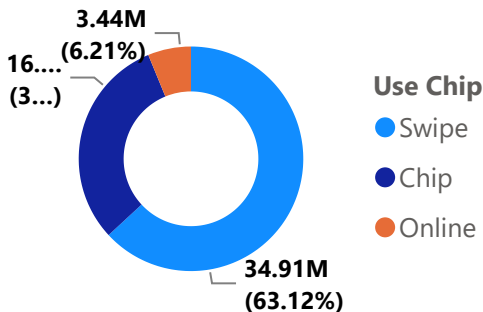
All



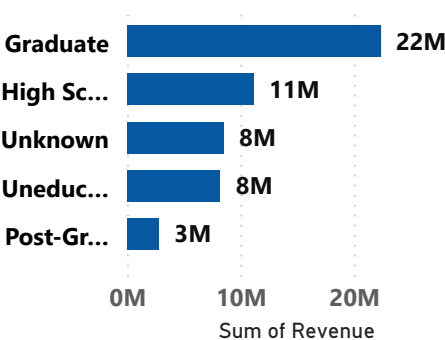
Sum of Revenue and Sum of Total_Trans_Vol by Qtr



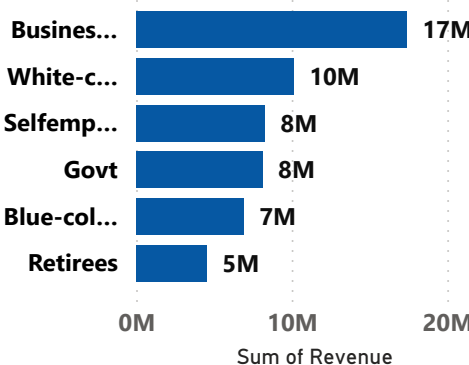
Sum of Revenue by Use Chip



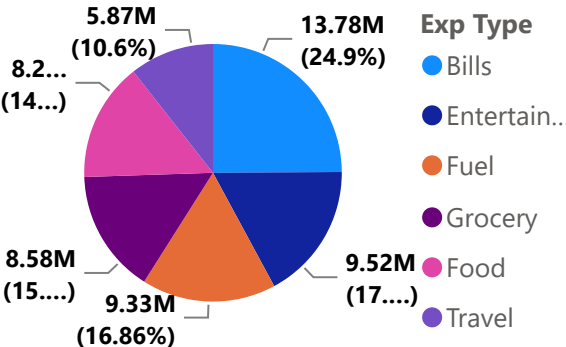
Sum of Revenue by Education_Level



Sum of Revenue by Customer_Job



Sum of Revenue by Exp Type



Sum of Revenue by Card_Category

