

Credit Card Transaction Report

Q4

Q3

Q2

Q1

week_start_date

All

Revenue

57M

Trans amt

46M

Total Interest

8M

Trans Count

667K

card_category	Sum of Revenue	Sum of total_trans_amt	Sum of interest_earned
---------------	----------------	------------------------	------------------------

Platinum	1135608	953314	161629
----------	---------	--------	--------

Gold	2533682	2091362	384755
------	---------	---------	--------

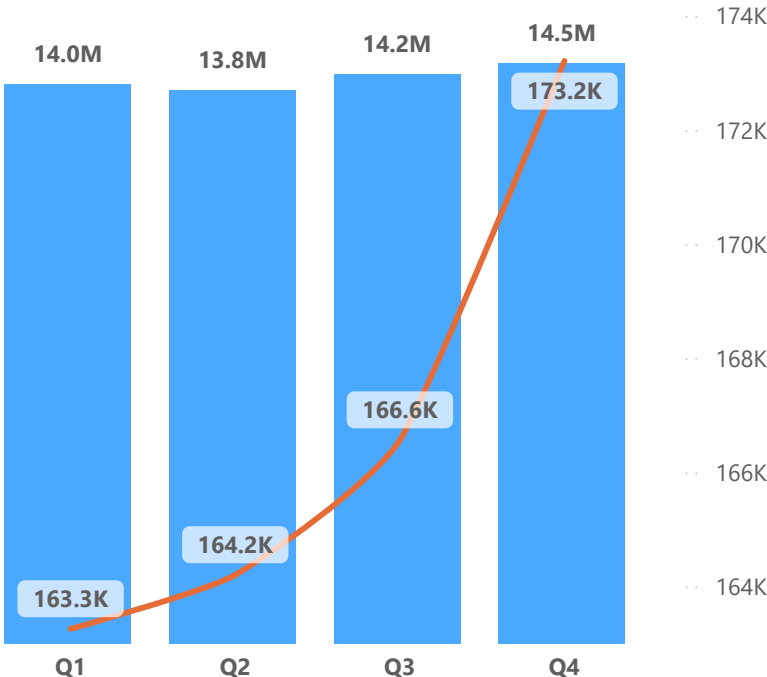
Silver	5659109	4647596	821923
--------	---------	---------	--------

Blue	47188612	37840749	6614173
------	----------	----------	---------

Total	56517011	45533021	7982480
-------	----------	----------	---------

QTR Revenue and total trans count

Sum of Revenue Sum of total_trans_ct



F

M

Low In

Mid In

High In

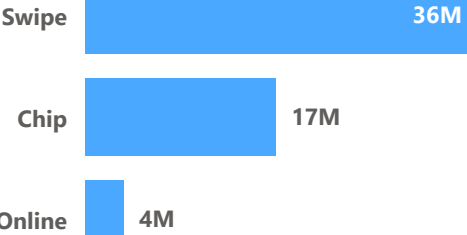
Gold

Silver

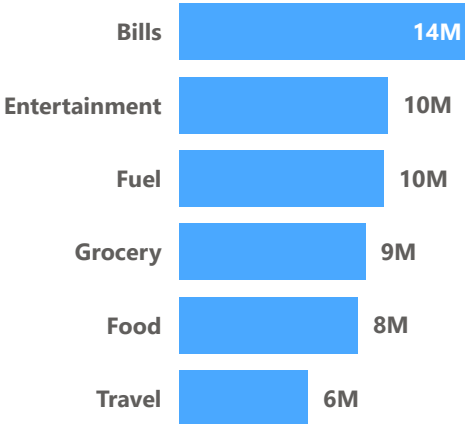
Blue

Platinum

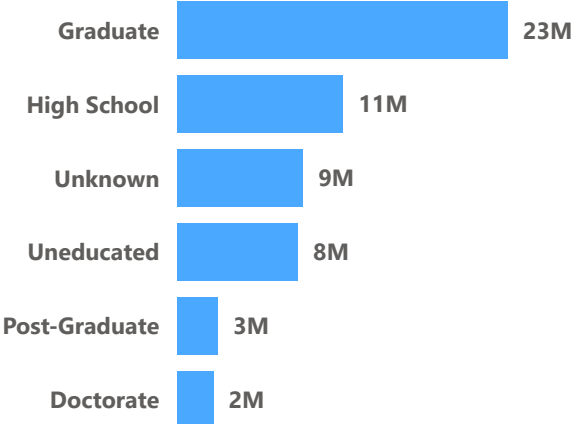
Revenue by Chip use



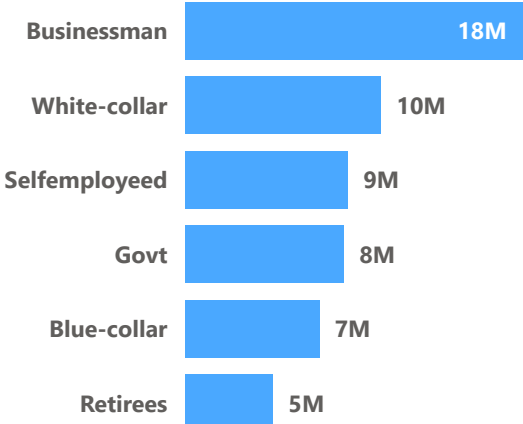
Revenue by Expenditure type



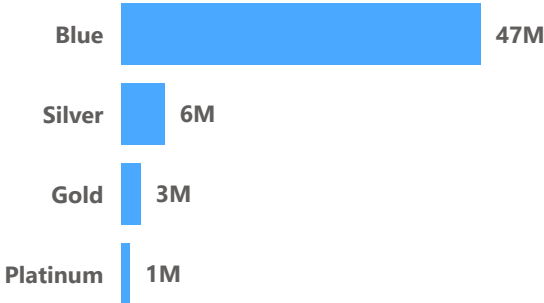
Revenue by Education level



Revenue by Customer job



Revenue by Card category



Credit Card Customer Report

Q4

Q3

Q2

Q1

week_start_date

All

Revenue

57M

Total Interest

8M

Income

588M

CSS

3.19

Swipe

Online

Chip

Gold

Silver

Blue

Platinum

M

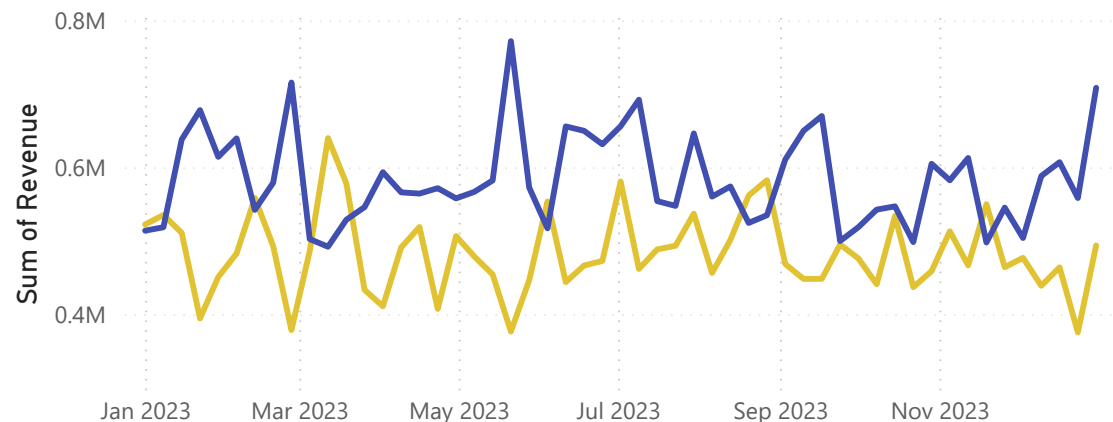
31M

F

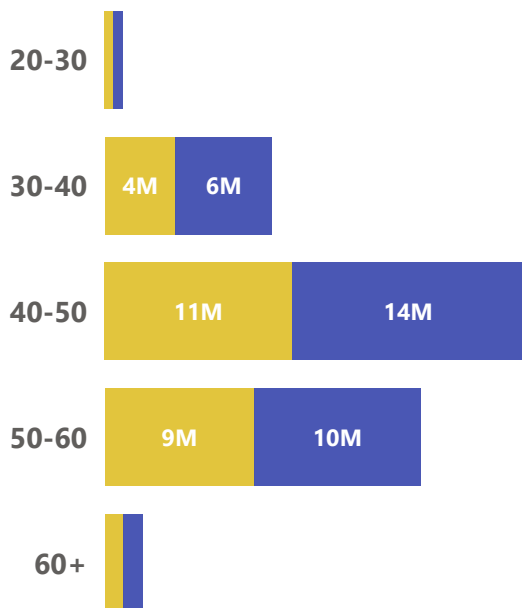
26M

Sum of Revenue by Year, Month, Day and gender

gender ● F ● M

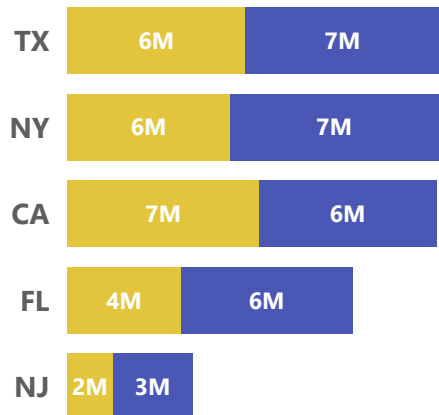


Revenue by Age group

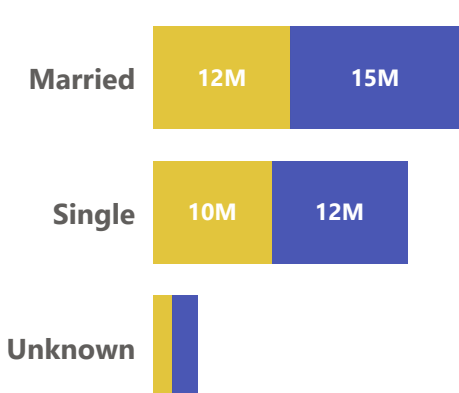


customer_job	Sum of Revenue	Sum of interest_earned	Sum of income
Blue-collar	7040606	967751	73516911
Businessman	17697472	2584604	190350431
Govt	8335534	1182231	90834727
Retirees	4617448	641692	49619308
Selfemployeed	8542826	1141510	77659931
Total	56517011	7982480	587599783

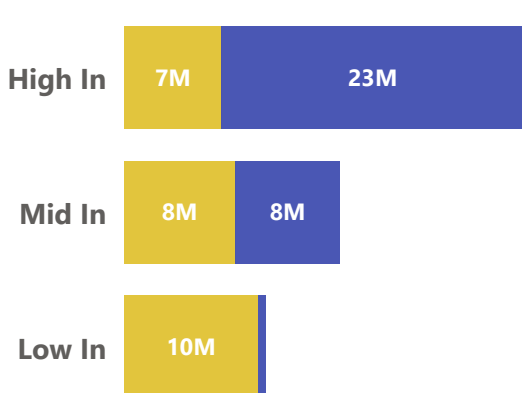
Revenue by Top 5 State Code



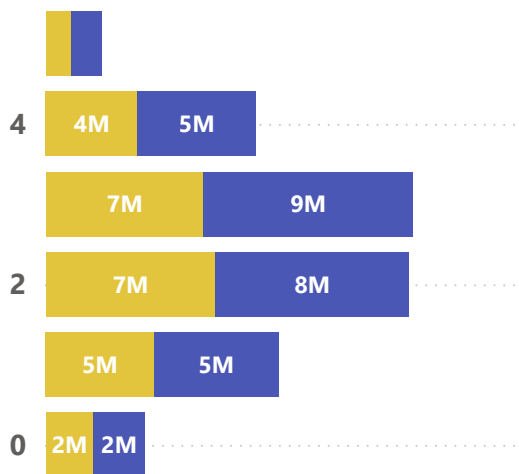
Revenue by Marital status



Revenue by Income group



Revenue by Dependent



Revenue by Education level

