

# Food and Beverages Sales Analysis Dashboard

Total Revenue

17.91M

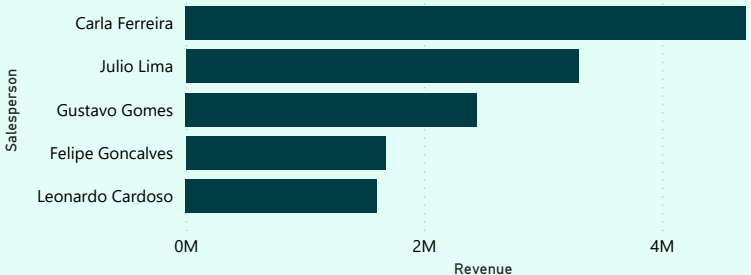
ATP

340.73

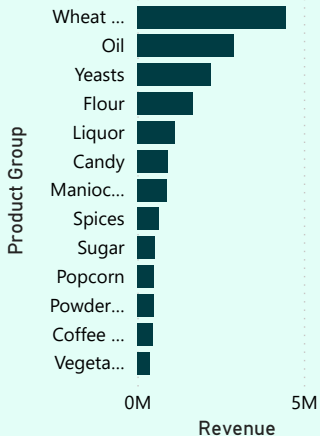
Total Orders

53K

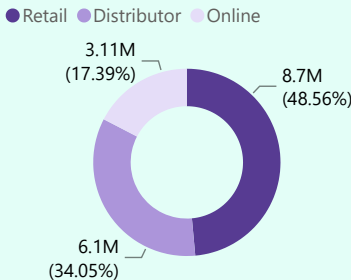
Revenue by Sales Person



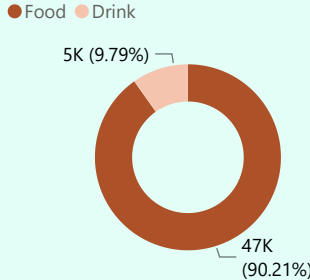
Revenue by Product Group



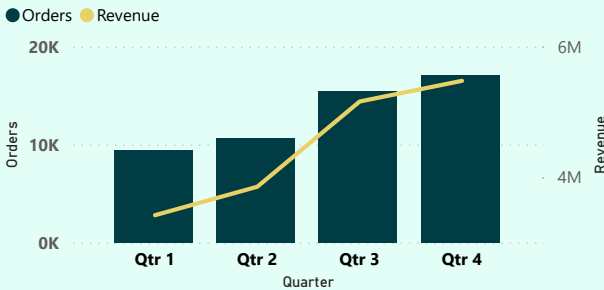
Revenue by Channel



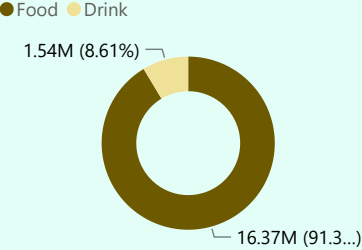
Orders by Product Category



Orders and Revenue by Quaeter



Revenue by Product Category



Product Category

Drink

Food

Channel

Distributor

Online

Retail

Quarter

Qtr 1

Qtr 2

Qtr 3

Qtr 4

Salesperson	Orders	ATP	Revenue
Carla Ferreira	9570	491.89	47,07,402.55
Isabella Sousa	1772	491.14	8,70,301.84
Gustavo Gomes	6790	360.40	24,47,136.24
Kaua Araujo	2429	338.17	8,21,424.61
Julio Lima	10022	329.42	33,01,482.32
Mateus Costa	2767	283.79	7,85,240.57
Leonardo Cardoso	5901	272.45	16,07,711.70
Felipe Goncalves	6285	266.72	16,76,337.10
Gustavo Barros	2497	265.99	6,64,172.30
Julieta Gomes	99	263.17	26,053.51
Total	52560	340.74	1,79,09,232.49