



PIZZA SALES REPORT

Pizza Category

All

01-01-2015

31-12-2015



Home



Best/ Worst Sellers

Busiest Days and Times

DAYS

Orders are **highest** on weekends,
Friday / Saturday Evenings.

Monthly

There are **maximum** orders from
month of **July and January.**

SALES AND PERFORMANCE

CATEGORY

Classic Category contributes
to **maximum** sales and total
orders

SIZE

Large size pizza contributes to
maximum sales

817.86K
Total Revenue

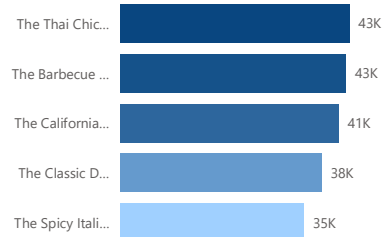
21350
Total Orders

2.32
Avg Pizzas Per Order

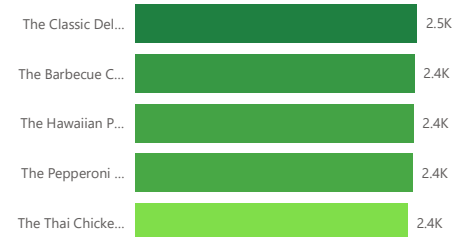
49574
Total Pizzas sold

38.31
Avg Order value

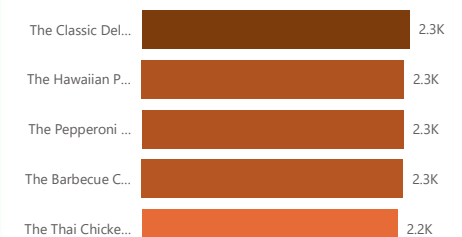
Top 5 Pizzas by Revenue



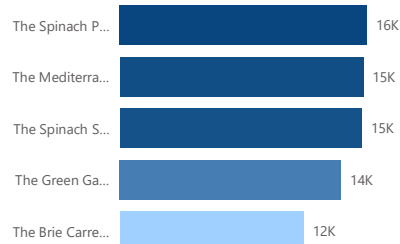
Top 5 Pizzas by Pizza quantity



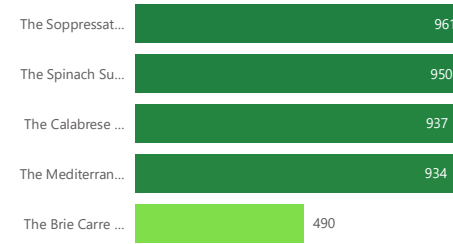
Top 5 Pizzas by Total Orders



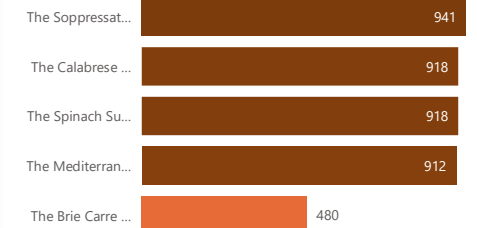
Bottom 5 Pizzas by Revenue



Bottom 5 Pizzas by Pizza quantity



Bottom 5 Pizzas by Total Orders





PIZZA SALES REPORT

Pizza Category

All

01-01-2015

31-12-2015



Best/ Worst Sellers



Home

Busiest Days and Times

DAYS

Orders are **highest** on weekends, Friday / Saturday Evenings.

Monthly

There are **maximum** orders from month of July and January.

SALES AND PERFORMANCE

CATEGORY

Classic Category contributes to **maximum** sales and total orders

SIZE

Large size pizza contributes to **maximum** sales

817.86K

Total Revenue

21350

Total Orders

2.32

Avg Pizzas Per Order

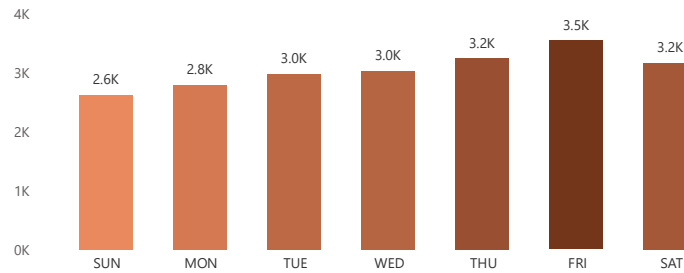
49574

Total Pizzas sold

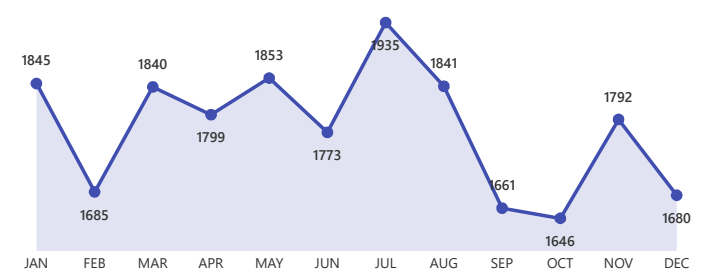
38.31

Avg Order value

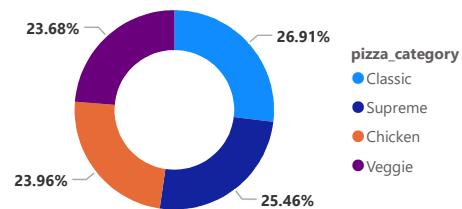
Daily Trends for Total Orders



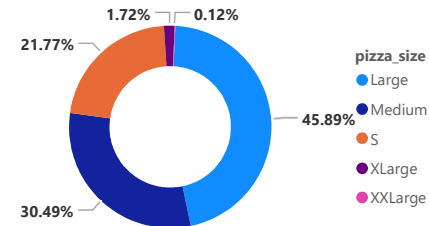
Monthly Trend for Total Order



% of sales by pizza category



% of sales by pizza Size



Total Pizzas sold by pizza category

