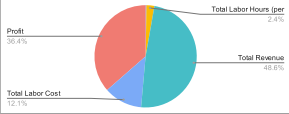


Farmer	Number of Workers	Hours Worked per Worker (per day)	Total Labor Hours (per day)	Revenue per Hour (R)	Labor Cost per Hour (C)	Total Revenue	Total Labor Cost	Profit
Farmer X	60	10	600	20	5	12000	3000	9000
Farmer Y	30	5	150	20	5	3000	750	2250

Farmer X and Farmer Y

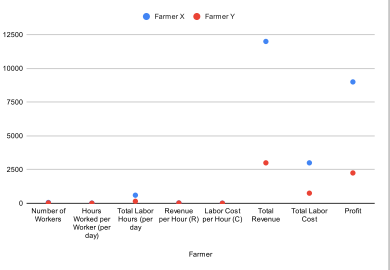


Farmer X and Farmer Y

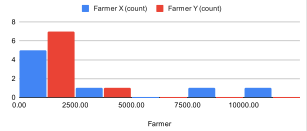
Number of Workers



Farmer X and Farmer Y



Farmer X and Farmer Y



Farmer X and Farmer Y

