







Functional Testing for Confluence

Below are the list of test cases which are executed as a part of [Zephyr test cycle](#)

	Test Case	Excepted Result
1	Login with different users <ul style="list-style-type: none">• Administrator• User• Developers• Anonymous	Success full log in and all functionality should be working fine
2	Check All Spaces available or not Click on  select General Configuration -> System Information -> Total Spaces Click on  select General Configuration -> System Information -> Site Spaces	Count should be same as production
3	Check Contents Click on  select General Configuration -> System Information -> Content (All Versions) Click on  select General Configuration -> System Information -> Content (Current Versions)	Count should be same as production
4	Check Available Users Click on  select General Configuration -> System Information -> Local Users	Count should be same as production
5	Check Available groups Click on  select General Configuration -> System Information -> Local Groups	Count should be same as production
6	Check all Plugins available for use	Plugins should be usable as like production
7	Check the Links between confluence and Other Applications	All application links should be enabled and working fine
8	Space Permissions <ul style="list-style-type: none">• Group Permissions<ol style="list-style-type: none">1.confluence-users -> View All, Add pages, Add Blog, Add Comments, Add Attachments, Export Space2.dts-administrators -> All Permissions3.dts-developers -> All Permissions• Individual permissions• Anonymous permissions	should be same as production
9	Global Permissiions confluence-users -> Attach Files to User Profile,Personal Space, (Create Space, Confluence Administrator, System Administrator) confluence-administrators -> Attach Files to User Profile, Personal Space, Create Space, Confluence Administrator, System Administrator dts-administrators -> Attach Files to User Profile,Personal Space, Create Space, Confluence Administrator, System Administrator	should be same as production

10	Page Permissions <ul style="list-style-type: none"> • View • Edit • View and Edit 	Should be able to view a pge who have view permission and shoule be able to edit who have edit permission.
11	Spaces <ul style="list-style-type: none"> • Create Space • Edit Space • Delete Space 	Admin can able to create,edit,delete a space
12	Pages <ul style="list-style-type: none"> • Create Page • View Page • Edit Page • Delete Page • Copy page • Move page • Export page to PDF • Export page to Word • Import Word document • Share Page 	Admin can able to perform all functionality successfully
13	Child pages <ul style="list-style-type: none"> • Create, view, Edit Child page • Change to parent page 	admin can able to create,view, edit and delete successfully Child pages.
14	Attachments <ul style="list-style-type: none"> • Add Attachment to a page • Delete Attachments • Download single Attachment • Download all Attachments as a zip 	Admin can successfully upload attachments,download attachments
15	Comments <ul style="list-style-type: none"> • Add Comment • View Comments • edit Comments • Delete Comments 	can able to add, view,edit,delete a comments
16	Search <ul style="list-style-type: none"> • Search Pages • Search Attachments • Search Spaces • Search Users 	Successfully search pages,attachments, spaces and users
17	Rearrange Pages Order Click On Space tools -> Select Content Tools -> Select Reorder pages -> Drag And Drop Pages In Order	Admin can able to reorder pages
18	Add and Delete Watchers from page Choose Watch > Manage Watchers <ul style="list-style-type: none"> • Add someone as a watcher of the page, post, or space – type their username in the relevant search box and hit Add • Remove an existing page, post, or space watcher – choose the trash icon next to their name 	Can successfully add and stop watchers

19	Confluence-User(Login with Confluence-User group User) <ul style="list-style-type: none"> • Create Page • Delete page • Add Attachment • delete Attachment • Add Comment • delete Comments 	Confluence-User can able to create page, add attachment ,add comment and should be restricted to delete page,delete attachment and delete comment.
20	Create Calendar and add Existing calendar	Calendar should be create Successfully
21	Test all Add-On features	Compare the add-on test pages with the previous version. Refer - https://confluence.dts.fm.rbsgrp.net/display/DTSENG/Add-Ons+Test+cases+fro+confluence+v5.10+and+v6.11
22	Run Crowd-Confluence Sync	Sync should complete successfully and new added users/groups should reflect in the application