

316

Salinity

30

20

10

May 20 00:00

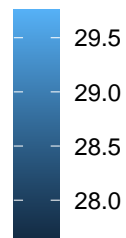
May 20 12:00

May 21 00:00

May 21 12:00

Date

Temperature (C)



321

Salinity

30

20

10

May 20 00:00

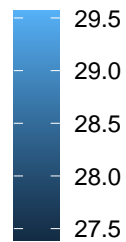
May 20 12:00

May 21 00:00

May 21 12:00

Date

Temperature (C)



326

Salinity

30

20

10

May 20 00:00

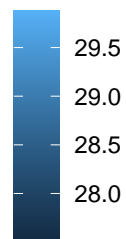
May 20 12:00

May 21 00:00

May 21 12:00

Date

Temperature (C)



327

Salinity

30

20

10

May 20 00:00

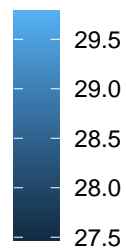
May 20 12:00

May 21 00:00

May 21 12:00

Date

Temperature (C)



331

Salinity

30

20

10

May 20 00:00

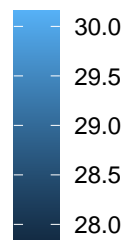
May 20 12:00

May 21 00:00

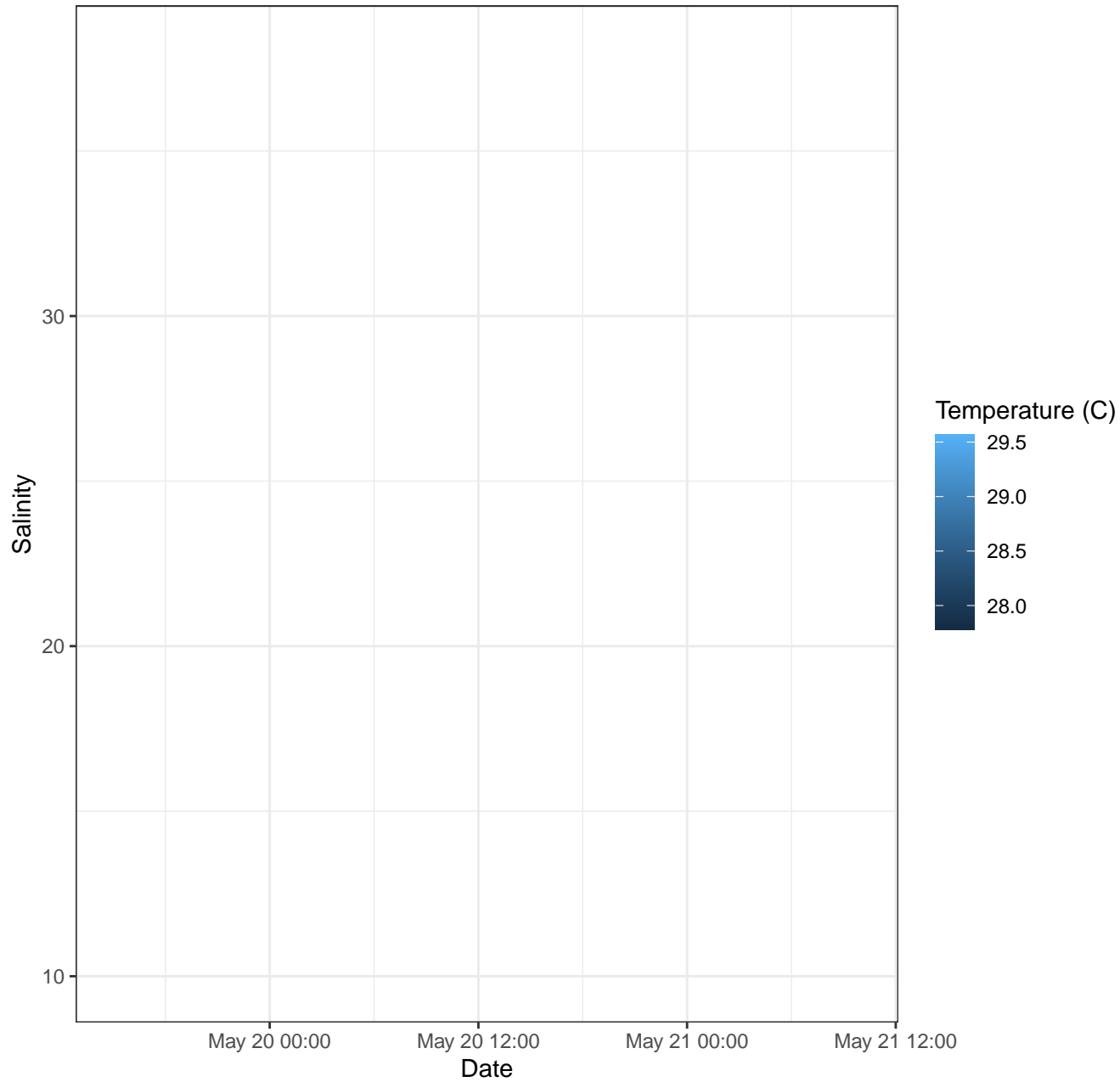
May 21 12:00

Date

Temperature (C)



334



336

Salinity

30

20

10

May 20 00:00

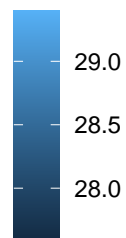
May 20 12:00

May 21 00:00

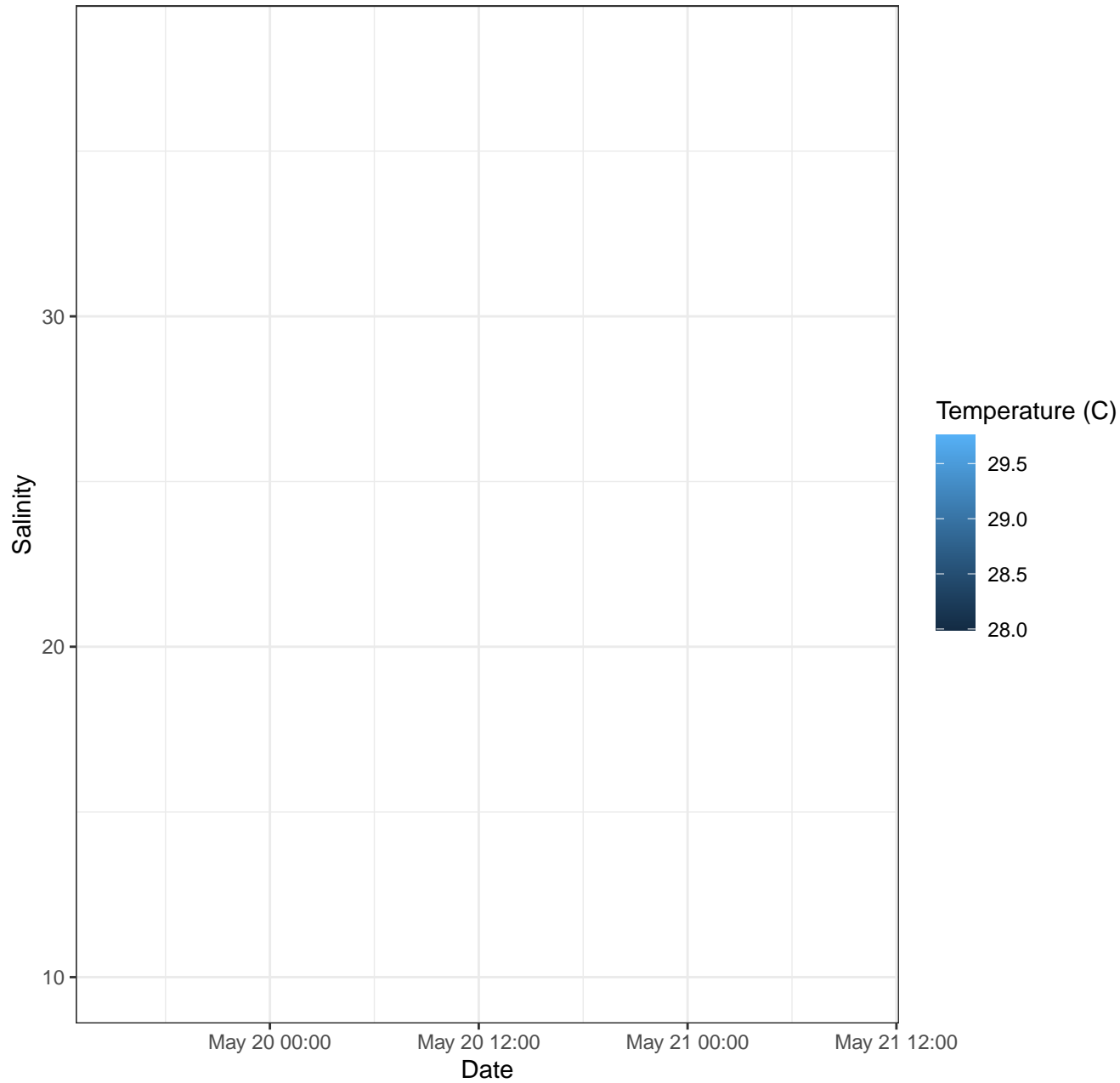
May 21 12:00

Date

Temperature (C)



337





339

Salinity

30

20

10

May 20 00:00

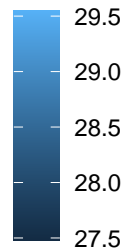
May 20 12:00

May 21 00:00

May 21 12:00

Date

Temperature (C)



343

Salinity

30

20

10

May 20 00:00

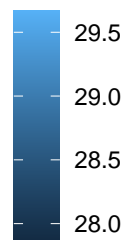
May 20 12:00

May 21 00:00

May 21 12:00

Date

Temperature (C)



344

Salinity

30

20

10

May 20 00:00

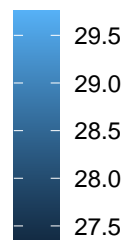
May 20 12:00

May 21 00:00

May 21 12:00

Date

Temperature (C)



345

Salinity

30

20

10

May 20 00:00

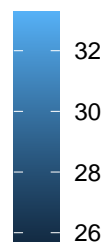
May 20 12:00

May 21 00:00

May 21 12:00

Date

Temperature (C)



352

Salinity

30

20

10

May 20 00:00

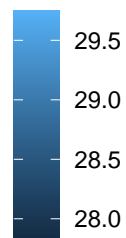
May 20 12:00

May 21 00:00

May 21 12:00

Date

Temperature (C)



354

Salinity

30

20

10

May 20 00:00

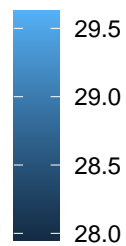
May 20 12:00

May 21 00:00

May 21 12:00

Date

Temperature (C)



355

Salinity

30

20

10

May 20 00:00

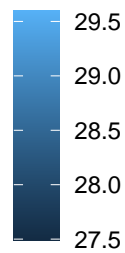
May 20 12:00

May 21 00:00

May 21 12:00

Date

Temperature (C)



738

Salinity

30

20

10

May 20 00:00

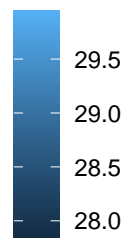
May 20 12:00

May 21 00:00

May 21 12:00

Date

Temperature (C)





740

Salinity

30

20

10

May 20 00:00

May 20 12:00

May 21 00:00

May 21 12:00

Date

Temperature (C)

