

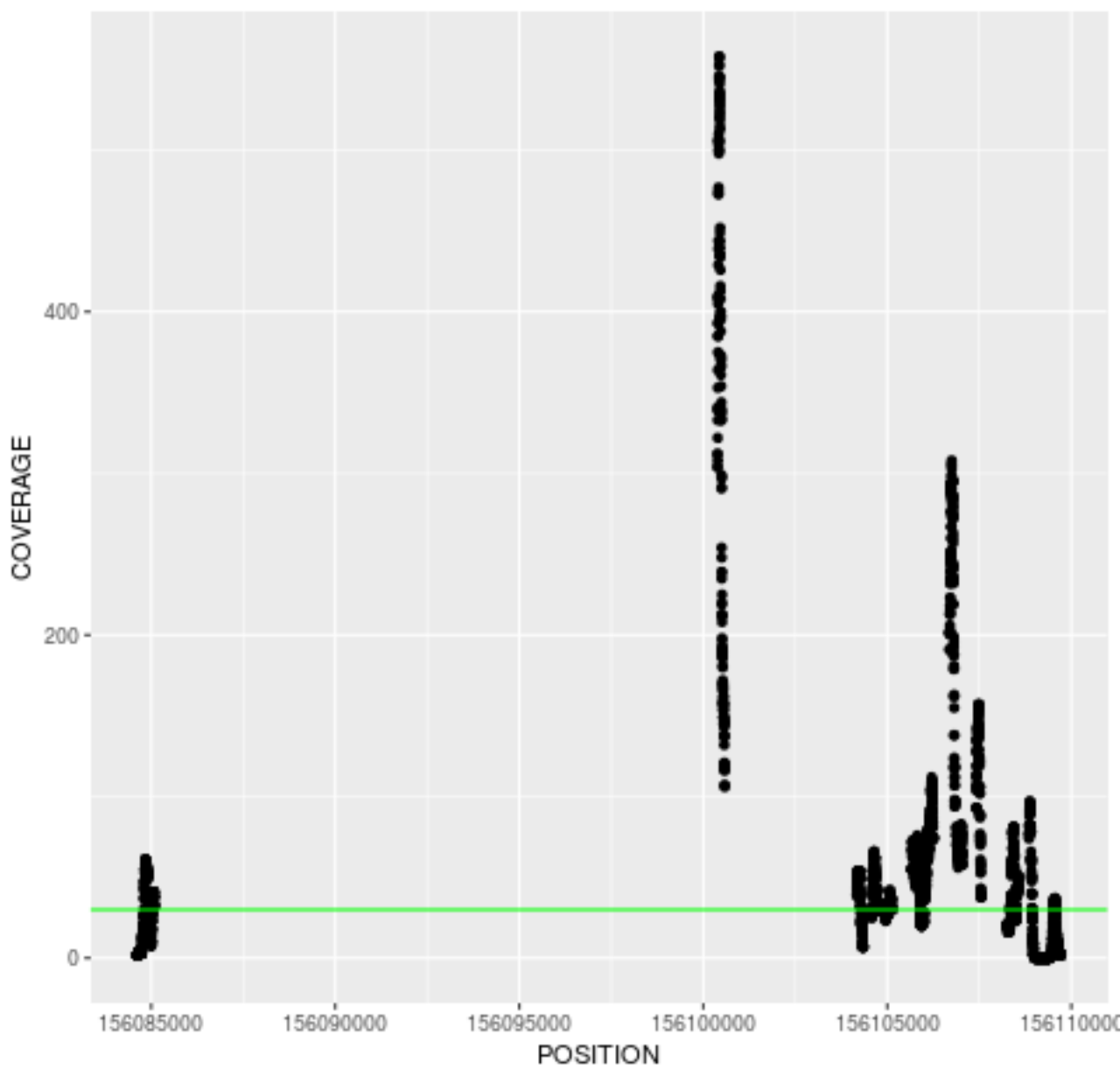
Report for Patient1_RG_MD_IR_BQ.bam category: Pathogenic |rs59026483
|LMNA:4000 |Pathogenic| total: 1

category: Benign |rs4641 |LMNA:4000 |Benign| |rs7430407 |SCN5A:6331
|Benign| |rs9835588 |SCN5A:6331 |Benign| |rs41312949 |SCN5A:6331 |Benign|
|rs6599230 |SCN5A:6331 |Benign| |rs3729948 |MYBPC3:4607 |Benign|
|rs8004990 |MYH6:4624 |Benign| |rs382872 |MYH6:4624 |Benign| |rs178640
|MYH6:4624 |Benign| |rs451794 |MYH6:4624|MIR208A:406990|Benign|
|rs535111647 |MYH6:4624|MIR208A:406990|Benign| |rs730880363 |MYH6:4624|MIR208A:406990|Benign/Uncertain
|rs193922652 |MYH6:4624|MIR208A:406990|Benign/Likely benign| |rs750532463
|MYH6:4624|MIR208A:406990|Likely benign| |rs796853250 |MYH6:4624|MIR208A:406990|Benign|
|rs555976716 |MYH6:4624|MIR208A:406990|Benign| |rs365990 |MYH6:4624
|Benign| |rs452036 |MYH6:4624 |Benign| |rs434273 |MYH6:4624 |Benign|
|rs2277474 |MYH6:4624 |Benign| |rs564923630 |MYH7:4625 |Benign/Likely be-
nign| |rs45504498 |MYH7:4625 |Benign/Likely benign| |rs7157716 |MYH7:4625
|Benign| |rs735711 |MYH7:4625 |Benign| total: 24

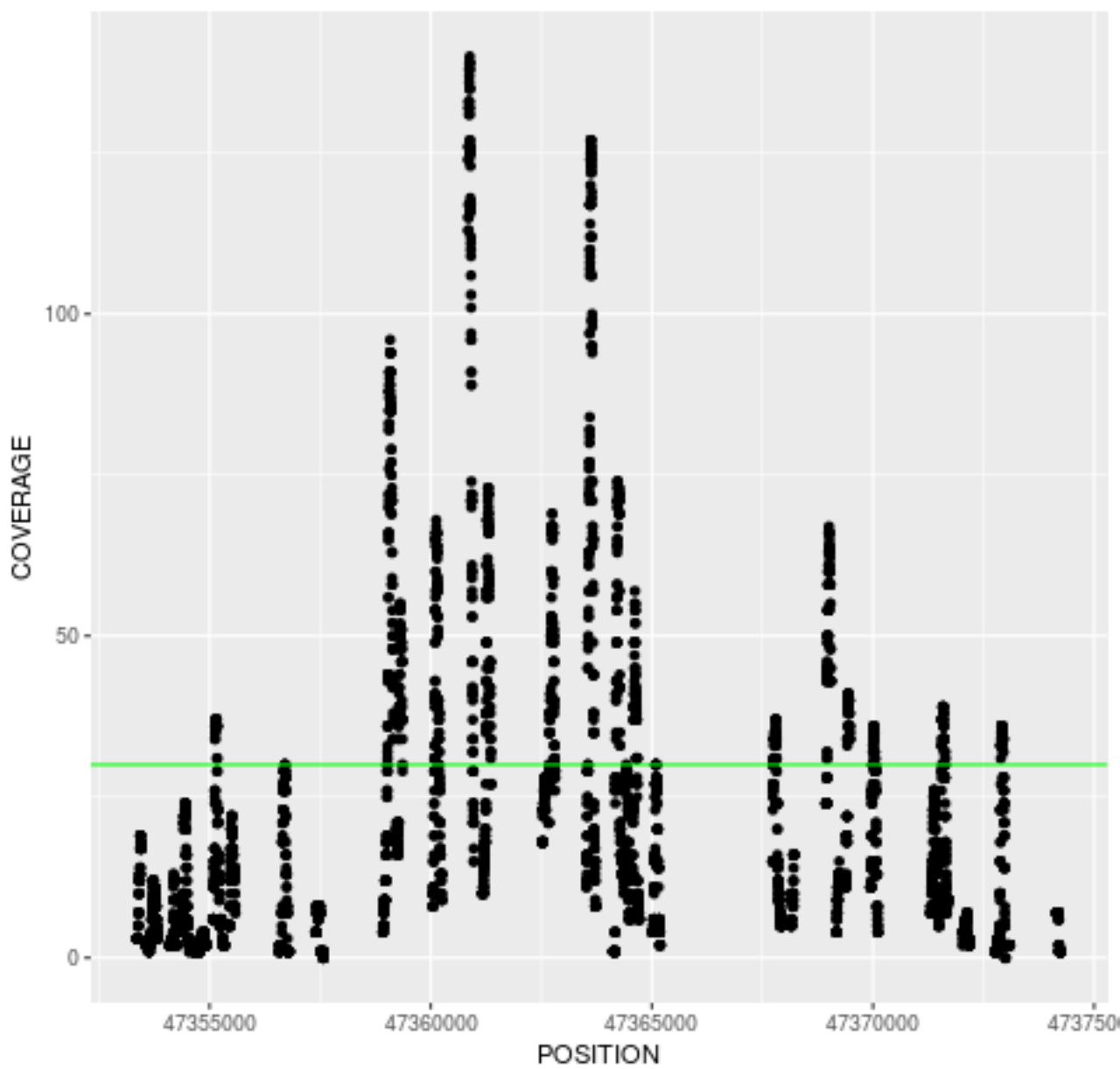
category: Conflicting interpretations |rs397516766 |MYH6:4624|MIR208A:406990|Conflicting
interpretations of pathogenicity/Uncertain significance| |rs727503235
|MYH6:4624|MIR208A:406990|Conflicting interpretations of pathogenic-
ity/Uncertain significance| total: 2

category: Non-pathogenic, non-benign, and non-conflicting |rs794728905
|SCN5A:6331 |Uncertain significance| |rs397516764 |MYH6:4624|MIR208A:406990|Uncertain
significance| |rs796313537 |MYH6:4624|MIR208A:406990|Uncertain signifi-
cance| |rs796876119 |MYH6:4624|MIR208A:406990|Uncertain significance|
total: 4

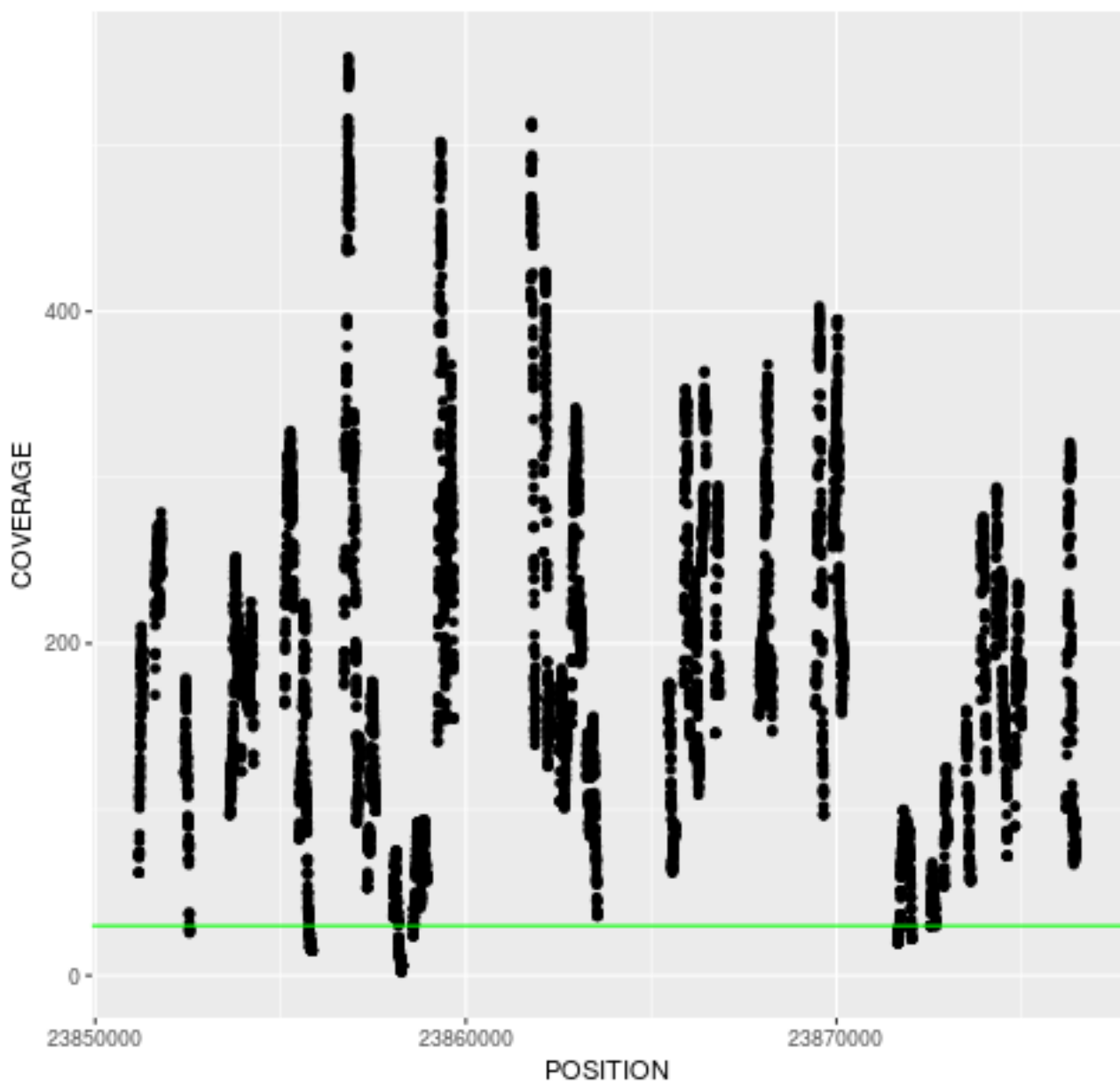
Depth of Coverage: LMNA_coverage



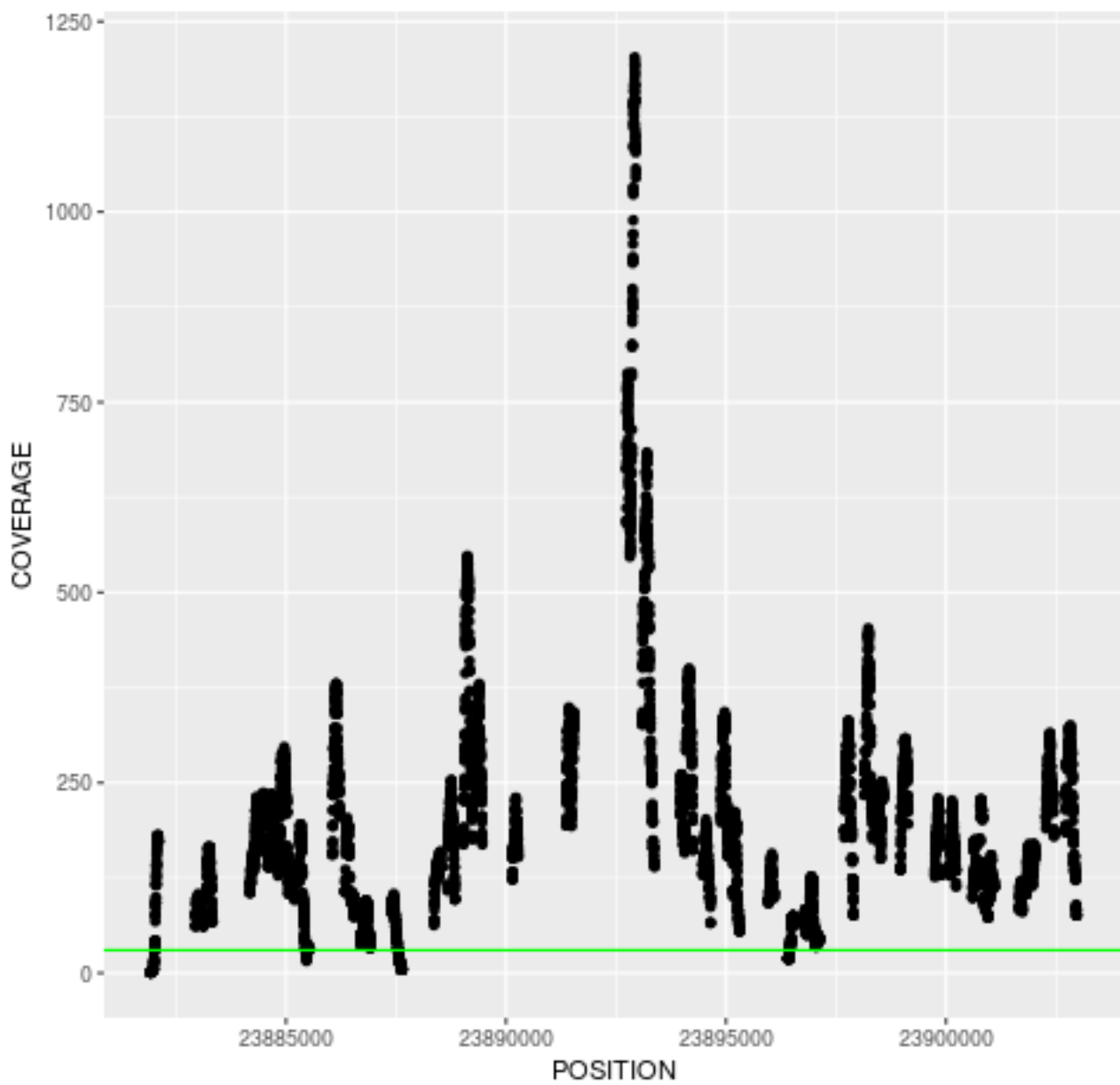
Depth of Coverage: MYBPC3_coverage



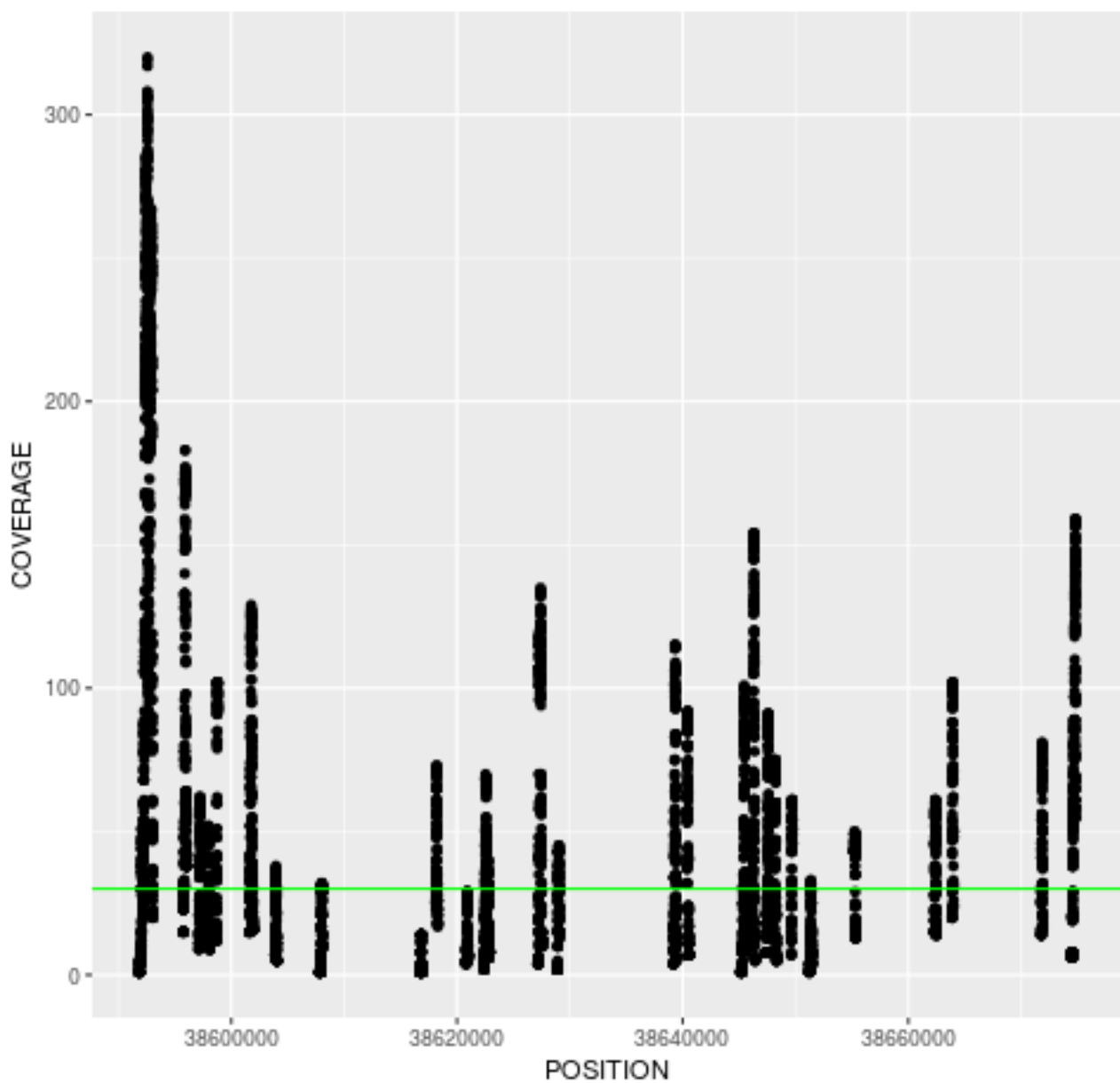
Depth of Coverage: MYH6_coverage



Depth of Coverage: MYH7_coverage



Depth of Coverage: SCNSA_coverage



Depth of Coverage: TNNT2_coverage

