

# USER GUIDE

Harvel Electric

GROUP NO: 3

BATCH: T1.2008.E1

# I. Overview

- Before you begin, please make sure that you have a working internet connection.
- Click on home.html locate inside the folder Source file to get start

# II. Instruction

This section contain some instruction on how to navigate the website:

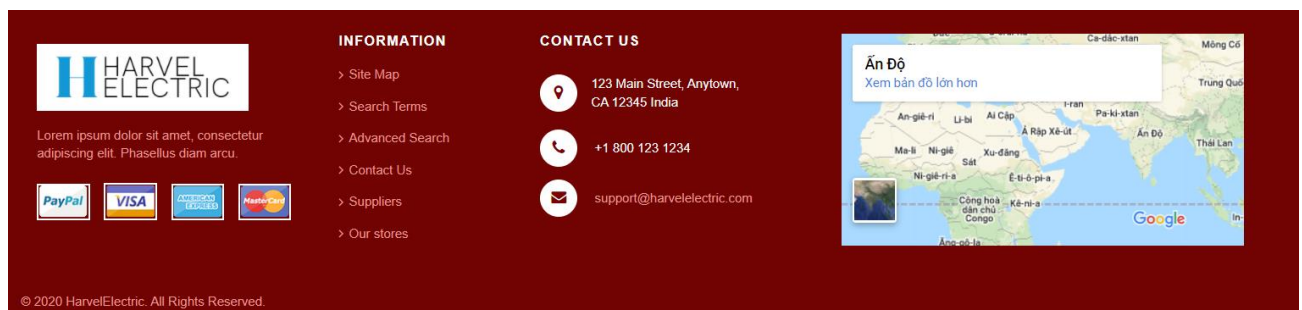
- The logo and Website name lie on the top left corner of the page, followed by the search bar, Log In, Sign up and Cart-icon.



- Search for product in Search bar
- To go to login page, please click on Log In
- To go to sign up page, please click on Sign up
- Navigation bar contain information about all the main pages of the website, locate right underneath the logo



- To go to a particular page, click on the page name in the navigation bar:
  - To go to home page, please click on HOME
  - To go to product page, please click on LAPTOP-PC / MOBILES/ REFRIGERATOR/ WASHING MACHINE/ HOME APPLIANCES
  - To go to news page, please click on NEWS
  - To go to Contact us page, please click on CONTACT US
  - To download list price, please click on DOWNLOAD PRICES
- Footer contain location of the shop and other information.



# III. Information about the Web pages

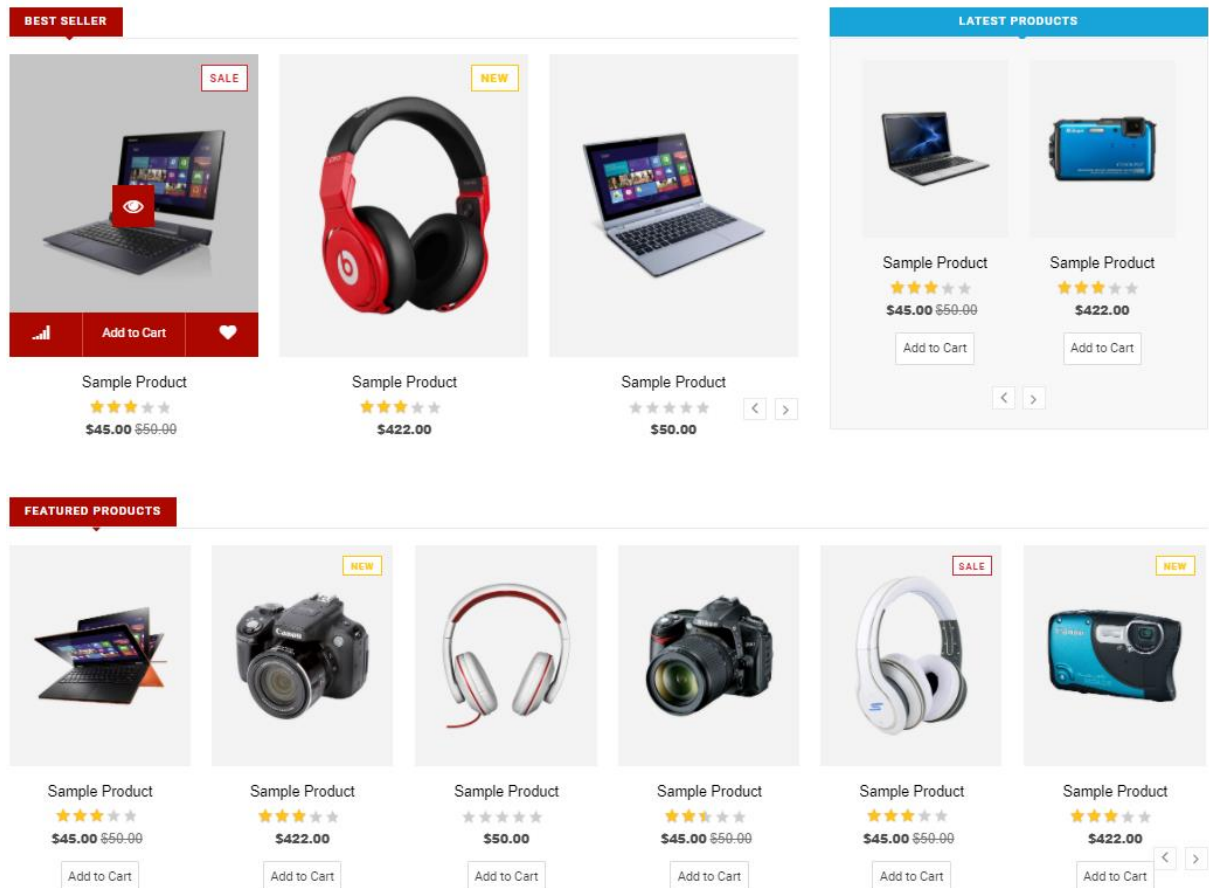
This section contain information about each page in the website:

## 1. Home page

Home page contains some information as below:

- Navigated menu


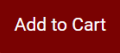

- Gallery Slide, we can use for promotion's banner or some highlighted products that the shop wants to share the most.
- List highlighted products, click on image of each product if user want to know more product details.



- 
- Footer contain briefly contact information about the club, location of the shop and other information.






## 2. *Product page*

In this page, user show all information about products of the shop:

- Carousel with best selling products
- Products list: contain all products of the shop, when user hover over each product:
  - Click on image of product , go to product details page.
  - Click on  go to compare product page
  - Click on  to add to cart, click  to view the products has been added to cart.

### 3. Product details page

This page shows details about product, zoom the products image, reviews about this product.



Roll over image to zoom in

## Sample Product

< >

★★★★★ 1 Review(s) | Add Your Review

~~\$315.99~~ **\$309.99**

IN STOCK

Lorem ipsum dolor sit amet, consectetur adipiscing elit. Nam fringilla augue nec est tristique auctor. Donec non est at libero vulputate rutrum. Morbi ornare lectus quis justo gravida semper. Nulla tellus mi, vulputate adipiscing cursus eu. Nunc facilisis sagittis ullamcorper. Proin lectus ipsum, gravida et mattis vulputate, tristique ut lectus. Sed et lorem nunc. Vestibulum ante ipsum primis in faucibus orci luctus et ultrices posuere cubilia Curae; Aenean eleifend laoreet congue. Vivamus adipiscing nisl ut dolor dignissim semper. Nulla luctus malesuada tincidunt...

QUANTITY:

-

1

+

ADD TO CART

ADD TO WISHLIST

ADD TO COMPARE

EMAIL TO FRIEND

PRODUCT DESCRIPTION

REVIEWS

#### Write Your Own Review

How do you rate this product? \*

	1 *	2 *	3 *	4 *	5 *
Price	<input type="radio"/>	<input type="radio"/>	<input type="radio"/>	<input type="radio"/>	<input type="radio"/>
Value	<input type="radio"/>	<input type="radio"/>	<input type="radio"/>	<input type="radio"/>	<input type="radio"/>
Quality	<input type="radio"/>	<input type="radio"/>	<input type="radio"/>	<input type="radio"/>	<input type="radio"/>

Nickname\*

Summary\*

Review \*

SUBMIT REVIEW

### 4. News page

To go to news page, please click on NEWS on Navigation bar.

This page shares skills and knowledge about technology.

### 5. Contact us pages

- To go to Contact us page, please click on CONTACT US on Navigation bar.
- This page contain Form validation.

## Contact Us

Full Name:\*

Company:

Email:\*

Phone:\*

☒ Male ☐ Female

Comment:

### Information

- [Site Map](#)
- [Search Terms](#)
- [Advanced Search](#)
- [Contact Us](#)
- [Suppliers](#)
- [Our stores](#)

- User will have to submit all contact and content they want to tell to shop.

### 6. *Log in pages*

- To go to Log in page, please click on *Log In* on the top right corner of the page.
- This page contain Form validation that user can login to the user account.

### 7. *Sign up pages*

- To go to Log in page, please click on *Sign up now* on the top right corner of the page.
- This page contain Form validation such as: required to enter user name, password, the Email Address field must be in format [xxxx@xxx.xxx](#), phone number must be from 8 to 12 digits,..
- User will have to submit to become a member of the shop.

## Create your account

**User name**

Please enter your Name

**Password**

**Confirm Password**

**Phone**

**Email**