






User Stories for Swaglabs

User Story ID	User Story	Description
US-001	Locked out user should not be able to login	<p>User should be able to navigate to swaglabs demo site using URL: https://www.saucedemo.com/ Login using below credentials. User should not be able to login and display message "Epic sadface: Sorry, this user has been locked out."</p> <p>Credentials: Username= locked_out_user Password= secret_sauce</p>
US-002	Standard user should be able to login	<p>Standard user credential:</p> <p>Credentials: Username= standard_user Password= secret_sauce</p>   <p>After logged in, click on an above highlighted icon and only below entities should be present on Home Page:</p> <ol style="list-style-type: none"> 1. All Items 2. About 3. Logout
US-003	Check filter on home page	<p>On home page, filter need to be present as mentioned in below image.</p>  <p>Only below filters should be available:</p> <ol style="list-style-type: none"> 1. Price (low to high) 2. Price (high to low)
US-004	Adding to cart	<p>In Home Page, ADD TO CART should be available to add items to cart. On click of it, items should be added to Cart (Highlighted in below image).</p>

User Stories for Swaglabs

		  <p>On click of cart symbol, should be able to get list of items added.</p>
US-005	Cart Page and Check out page	<p>Cart Page header should be “Swaglabs Cart”.</p> <p>Cart Page should have below entities:</p> <ol style="list-style-type: none"> 1. Quantity 2. DESCRIPTION 3. REMOVE button (on click of this, should remove items from cart) 4. CHECKOUT button (on click of this, should navigate to next page i.e. checkout page) 5. CONTINUE SHOPPING button (on click of this, should navigate to previous home page) <p>Checkout Page header should be “CHECKOUT: YOUR INFORMATION”</p> <p>Checkout Page should have below attributes:</p> <ol style="list-style-type: none"> 1. First Name (Mandatory field) 2. Last Name 3. Zip/Postal Code (Should be 6 digits only)