



# PARADAS

**ENTRADA/MAÑANA**

**ENTRADA TARDE**

**SABADO Y DOMINGO**

**SABADO**

**DOMINGO**

**05:00**

**22:30**

**17:00** METEPEC (CALVARIO)

**05:10**

**22:40**

**17:10** INF. SAN FRANCISCO

**05:15**

**22:45**

**17:15** SAN JERONIMO

**05:25**

**22:55**

**17:25** PRADOS DE TOLLOCAN

**05:30**

**23:00**

**17:30** LA CRESPA

**05:40**

**23:10**

**17:40** PLANTA

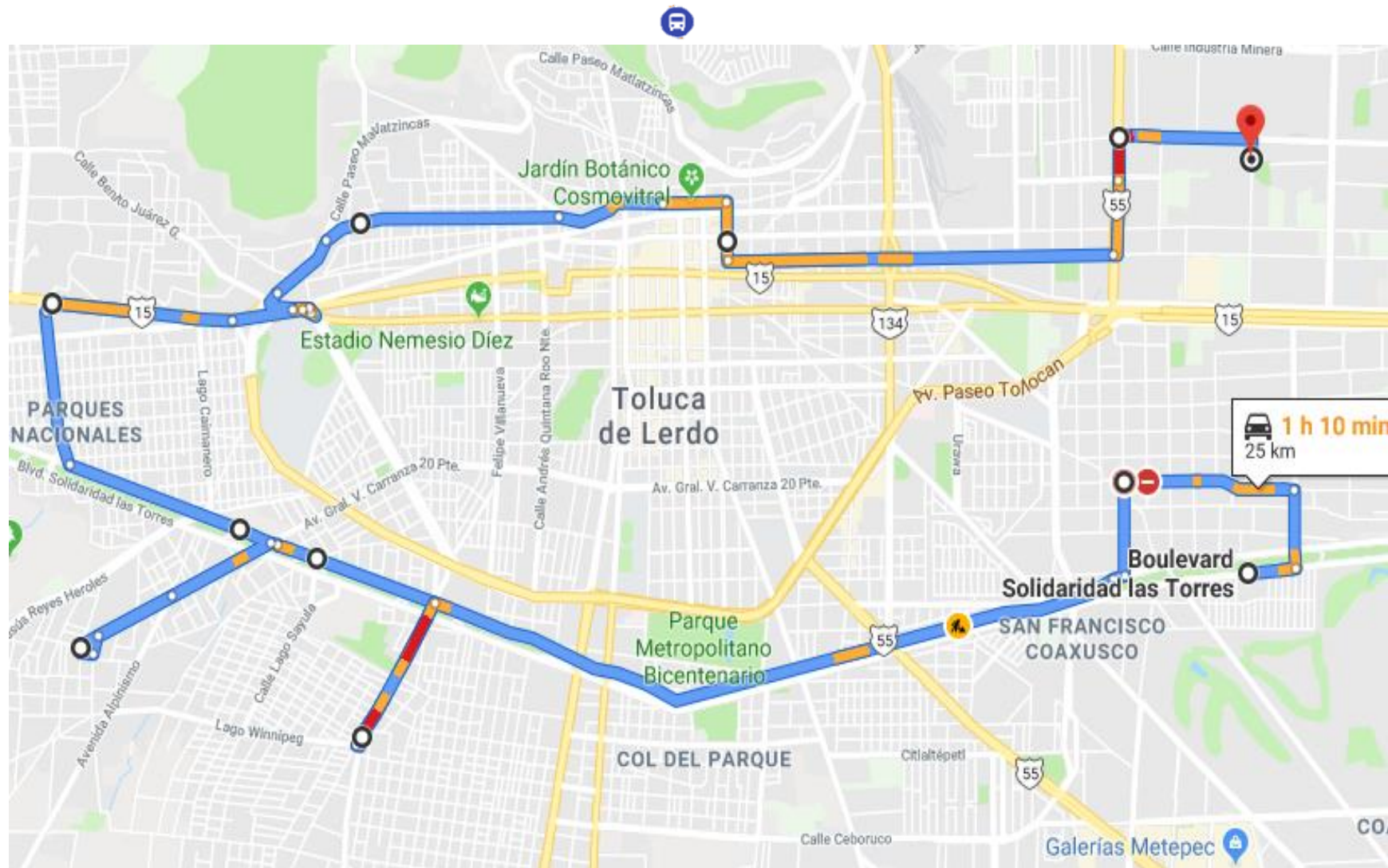


**TRANSPORTE  
EMPRESARIAL**  
ESCOLAR Y TURISMO DE MÉXICO S.A. DE C.V.



**BOSCH**  
Invented for life

## ruta 2 SEMINARIO



# PARADAS

## ENTRADA/MAÑANA SABADO Y DOMINGO

## ENTRADA TARDE SABADO      DOMINGO

|                        |              |  |
|------------------------|--------------|--|
| <b>04:40</b>           | <b>22:10</b> | <b>16:40</b> INF. SAN GABRIEL                    |
| <b>04:45</b>           | <b>22:15</b> | <b>16:45</b> SANTA ANA 16 DE SEPTIEMBRE          |
| <b>04:50</b>           | <b>22:20</b> | <b>16:50</b> SANTA ANA (IGLESIA)                 |
| <b>04:55</b>           | <b>22:25</b> | <b>16:55</b> AV. SOLIDARIDAD LAS TORRES          |
| <b>05:05</b>           | <b>22:35</b> | <b>17:05</b> SEMINARIO 2do. MODULO               |
| <b>05:13</b>           | <b>22:43</b> | <b>17:13</b> SAN BUENAVENTURA (VIRGEN)           |
| <b>05:15</b><br>CHICAS | <b>22:45</b> | <b>17:15</b> AV. SOLIDARIDAD LAS TORRES – TORRES |
| <b>05:20</b><br>MATEOS | <b>22:50</b> | <b>17:20</b> COMERCIAL MEXICANA DE ADOLFO LÓPEZ  |
| <b>05:25</b>           | <b>22:55</b> | <b>17:25</b> CIRCUNVALACIÓN – TEXCOCO            |
| <b>05:30</b>           | <b>23:00</b> | <b>17:30</b> HUMBOLT                             |
| <b>05:32</b>           | <b>23:02</b> | <b>17:32</b> INDEPENDENCIA                       |
| <b>05:35</b>           | <b>23:05</b> | <b>17:35</b> 1ro. DE MAYO                        |
| <b>05:40</b>           | <b>23:10</b> | <b>17:40</b> PLANTA                              |



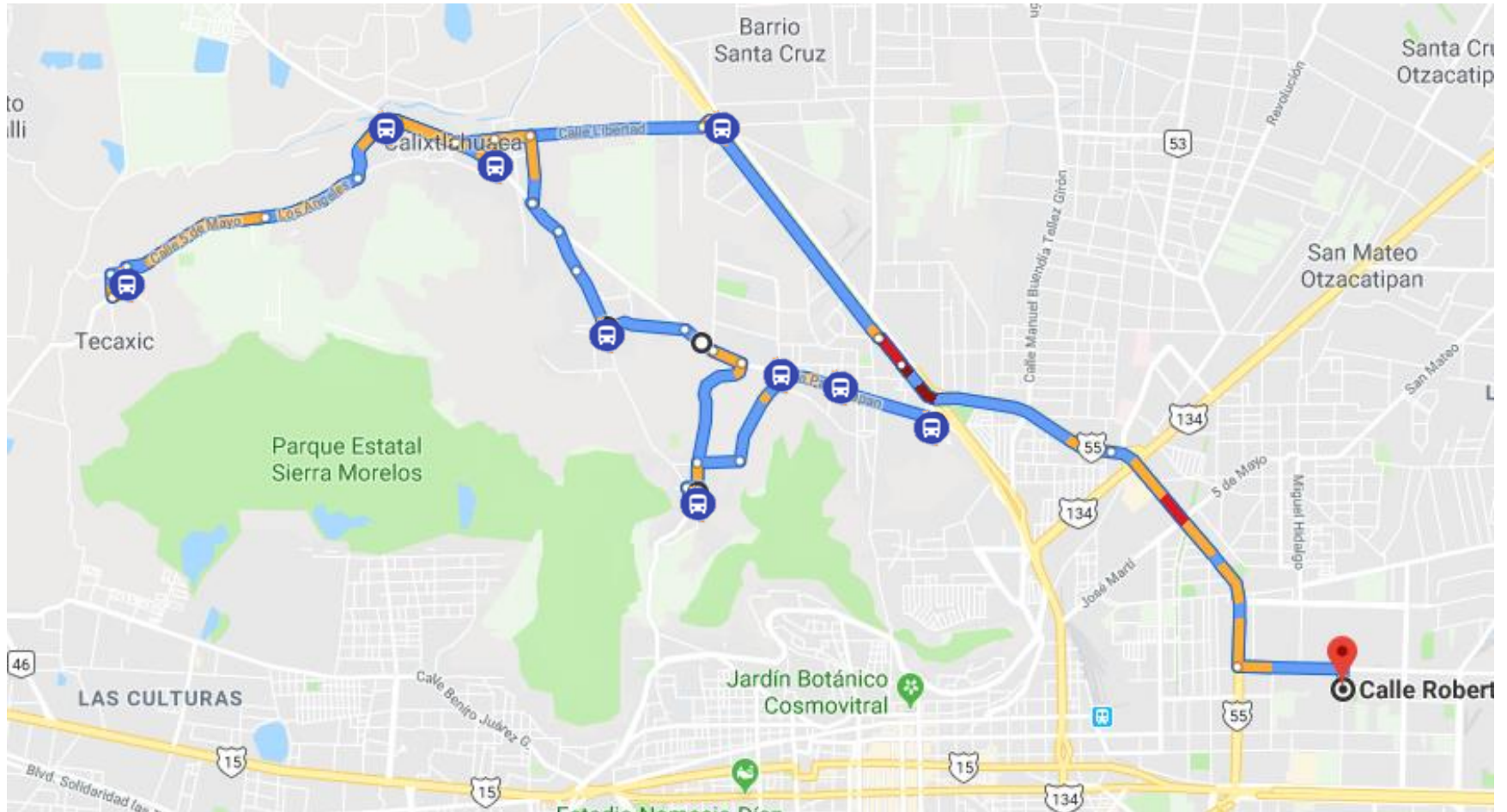


**TRANSPORTE  
EMPRESARIAL**  
ESCOLAR Y TURISMO DE MÉXICO S.A. DE C.V.



**BOSCH**  
Invented for life

## ruta 3 CALIXTLAHUACA



# PARADAS

## ENTRADA SABADO

### MAÑANA

### NOCHE

|              |              |   |
|--------------|--------------|---|
| <b>04:40</b> | <b>22:10</b> | <b>16:40</b> 3 CAMINOS (OXXO)                       |
| <b>04:42</b> | <b>22:12</b> | <b>16:42</b> 3 CAMINOS SEMAFORO                     |
| <b>04:43</b> | <b>22:13</b> | <b>16:43</b> RIO PAPALOAPAN (OXXO)                  |
| <b>04:50</b> | <b>22:20</b> | <b>16:50</b> SANTIAGO TLAXOMULCO                    |
| <b>05:00</b> | <b>22:30</b> | <b>17:00</b> SAN MARCOS (TIENDA)                    |
| <b>05:10</b> | <b>22:40</b> | <b>17:10</b> CALIXTLAHUACA (DESV. TECAXIC)          |
| <b>05:18</b> | <b>22:48</b> | <b>17:18</b> TECAXIC (CALVARIO)                     |
| <b>05:25</b> | <b>22:55</b> | <b>17:25</b> CALIXTLAHUACA (TRIANGULO)              |
| <b>05:30</b> | <b>23:00</b> | <b>17:30</b> CALIXTLAHUACA – AUTOPISTA (GASOLINERA) |
| <b>05:40</b> | <b>23:10</b> | <b>17:40</b> PLANTA                                 |

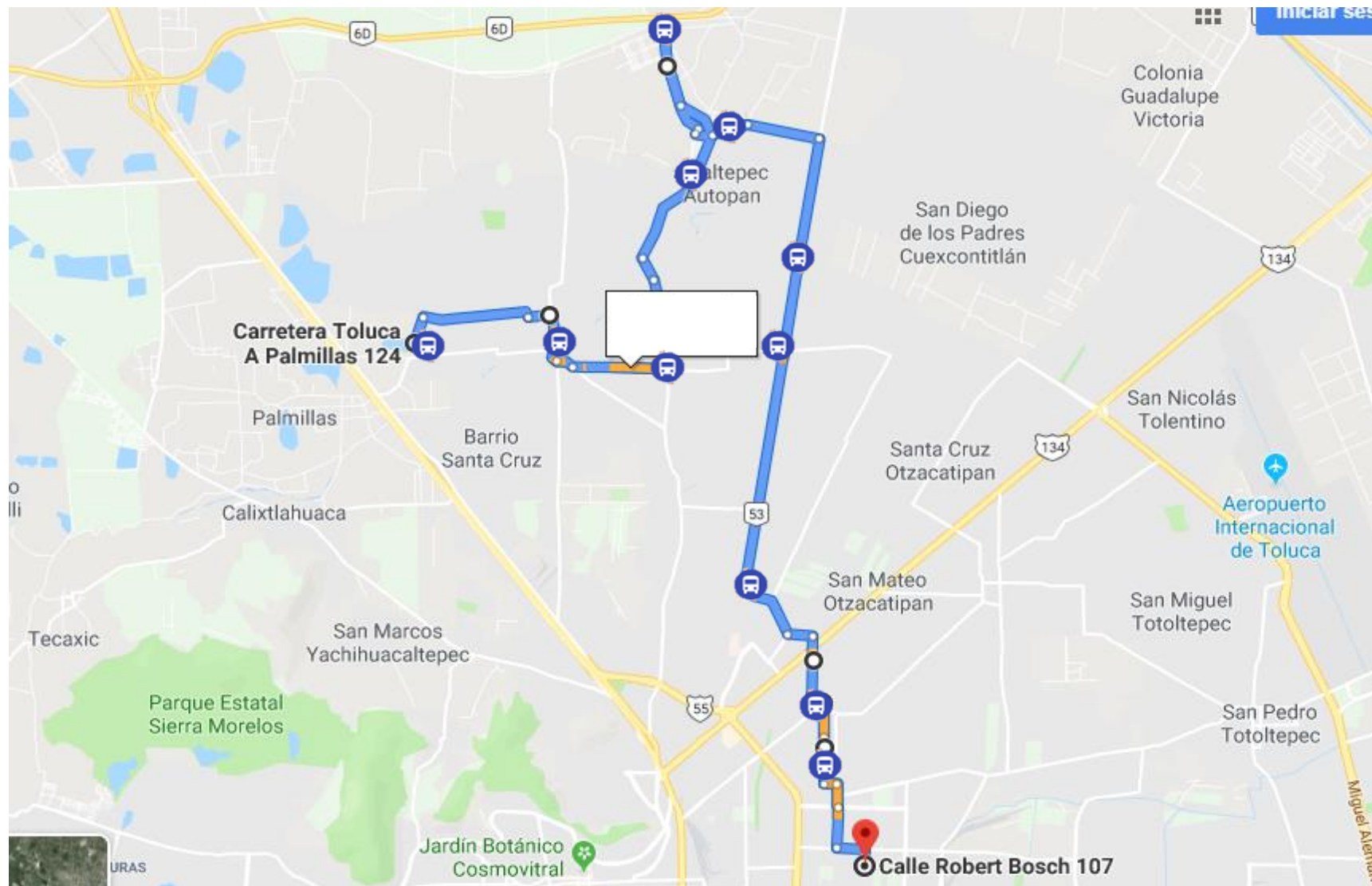


**TRANSPORTE  
EMPRESARIAL**  
ESCOLAR Y TURISMO DE MÉXICO S.A. DE C.V.



**BOSCH**  
Invented for life

## ruta 4 PALMILLAS



# PARADAS

ENTRADA/MAÑANA  
SABADO Y DOMINGO

ENTRADA TARDE  
SABADO      DOMINGO

|       |       |   |
|-------|-------|---|
| 04:30 | 22:00 | 16:30 PALMILLAS                         |
| 04:40 | 22:10 | 16:40 SAN PABLO AUTOPAN (MODULO)        |
| 04:45 | 22:15 | 16:45 SAN PABLO (DESV. PUEBLO NUEVO)    |
| 04:52 | 22:22 | 16:52 PUEBLO NUEVO (SOBRE CARRETERA)    |
| 04:59 | 22:29 | 16:59 JICALTEPEC (2da. PARADA)          |
| 05:02 | 22:32 | 17:02 SAN DIEGO LINARES                 |
| 05:10 | 22:40 | 17:10 CASAS ARA                         |
| 05:15 | 22:45 | 17:15 SAN ANDRES                        |
| 05:20 | 22:50 | 17:20 SAN ANDRES MODULO                 |
| 05:25 | 22:55 | 17:25 SAN CRISTOBAL                     |
| 05:30 | 23:00 | 17:30 SAN LORENZO TEPALTITLÁN           |
| 05:32 | 23:02 | 17:32 SAN LORENZO TEPALTITLÁN (VILLADA) |
| 05:40 | 23:10 | 17:40 PLANTA                            |



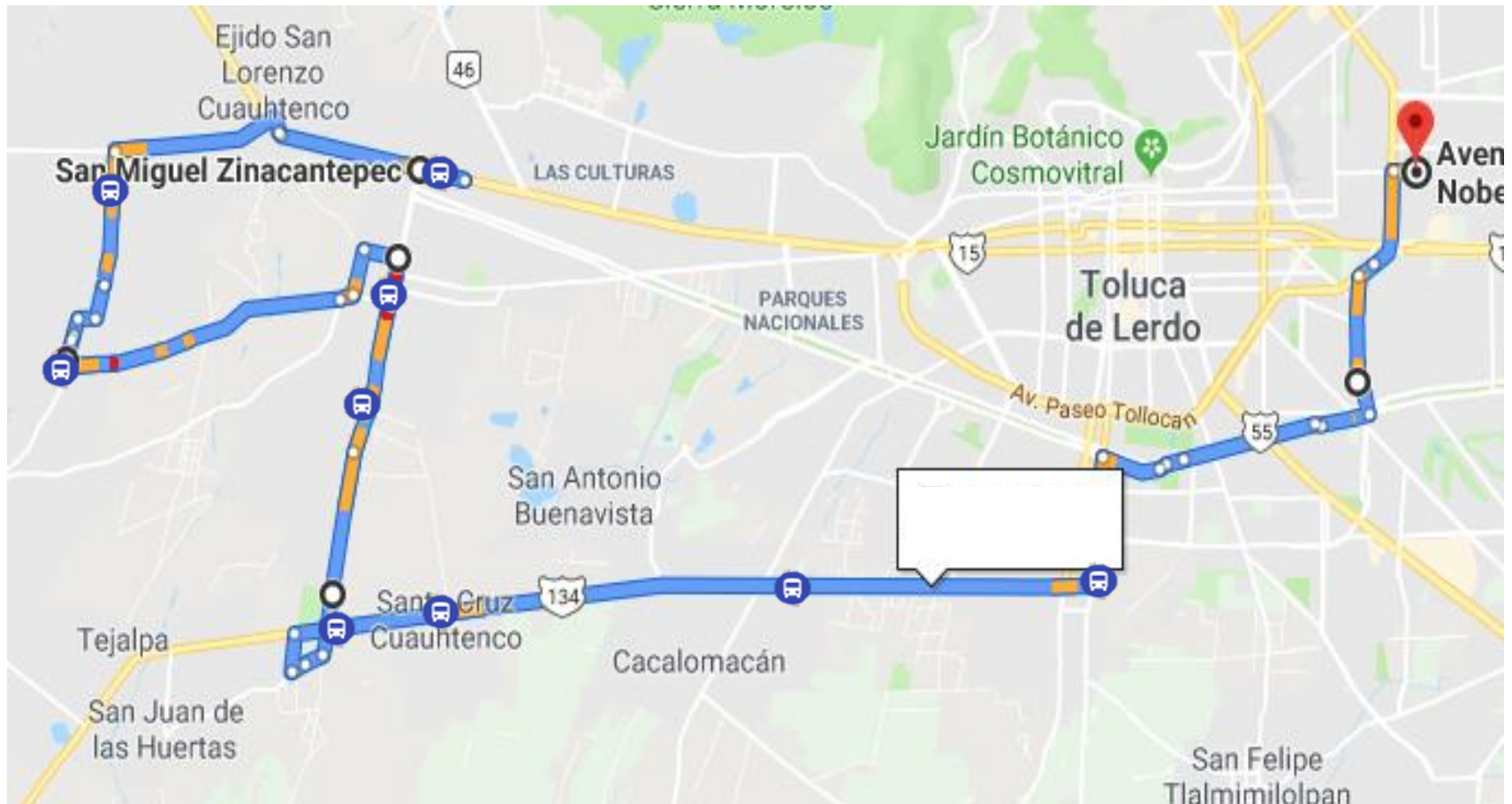


**TRANSPORTE  
EMPRESARIAL**  
ESCOLAR Y TURISMO DE MÉXICO S.A. DE C.V.



**BOSCH**  
Invented for life

## ruta 5 ZINACANTEPEC



# PARADAS

ENTRADA/MAÑANA

ENTRADA TARDE

SABADO Y DOMINGO

SABADO

DOMINGO

|       |       |  |
|-------|-------|--|
| 04:30 | 22:00 | 16:30 SAN LUIS MEXTEPEC (PUENTE)             |
| 04:37 | 22:07 | 16:37 SAN FRANCISCO (PARADA DE TAXIS)        |
| 05:00 | 22:30 | 17:00 SAN ANTONIO ACAHUALCO (CENTRO)         |
| 05:05 | 22:35 | 17:05 ZINACANTEPEC (CENTRO)                  |
| 05:10 | 22:40 | 17:10 SAN CRISTÓBAL (SOBRE CARRETERA)        |
| 05:18 | 22:48 | 17:18 CALZADA DEL PACÍFICO (SOBRE CARRETERA) |
| 05:25 | 22:55 | 17:25 SANTA CRUZ (SOBRE CARRETERA)           |
| 05:27 | 22:57 | 17:27 CACALOMACAN (GASOLINERA)               |
| 05:30 | 23:00 | 17:30 GLORIETA DE COLÓN                      |
| 05:40 | 23:10 | 17:40 PLANTA                                 |

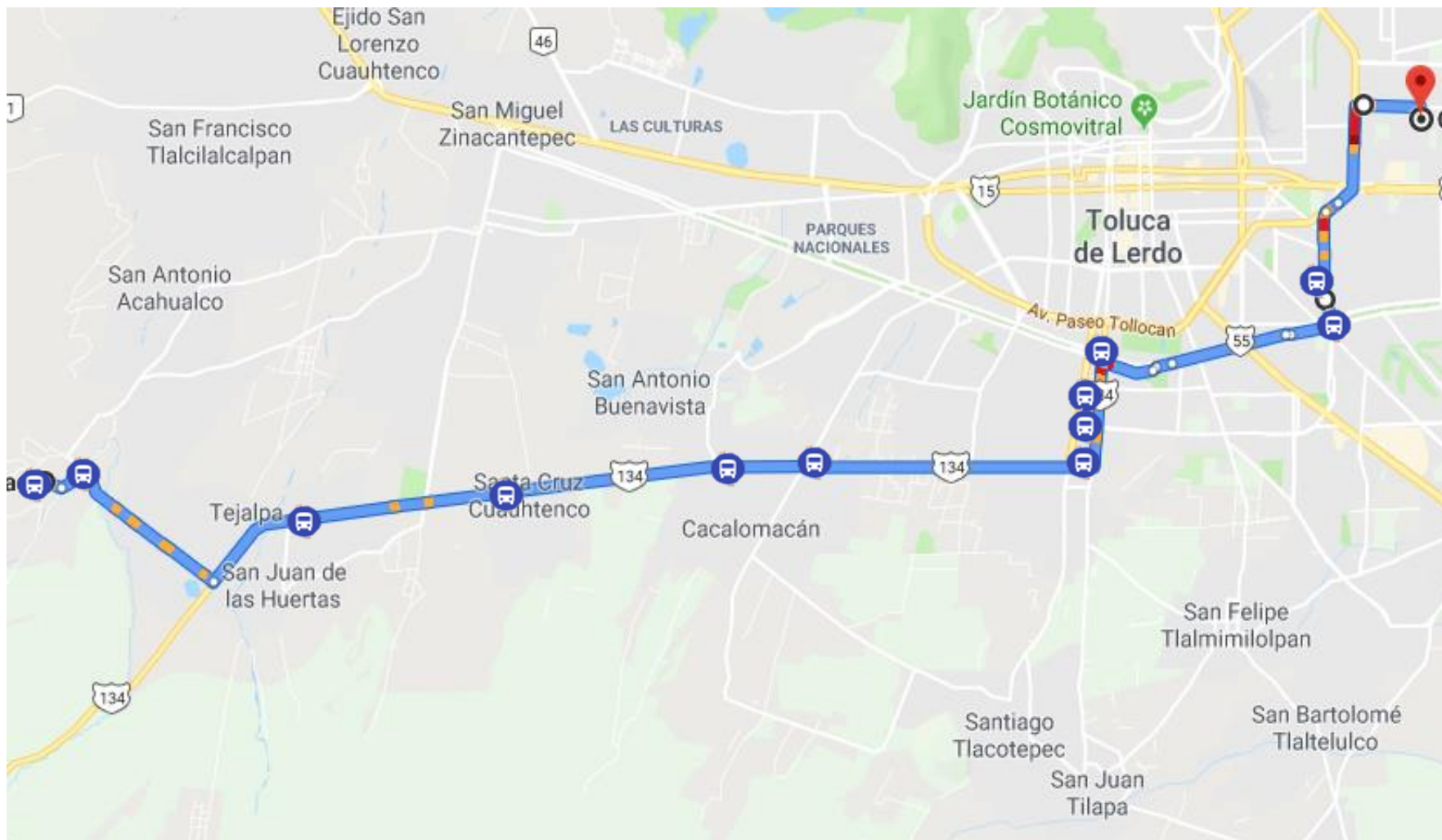


**TRANSPORTE  
EMPRESARIAL**  
ESCOLAR Y TURISMO DE MÉXICO S.A. DE C.V.



**BOSCH**  
Invented for life

## ruta 6 SAN PEDRO TEJALPA



# PARADAS

**ENTRADA/MAÑANA**

**SABADO Y DOMINGO**

**ENTRADA TARDE**

**SABADO      DOMINGO**

|              |   |
|--------------|---|
| <b>04:50</b> | <b>22:30</b> SAN PEDRO TEJALPA (CAPILLA)            |
| <b>04:52</b> | <b>22:32</b> SAN PEDRO TEJALPA (EX HACIENDA)        |
| <b>05:00</b> | <b>22:35</b> SAN JUAN DE LAS HUERTAS( LA CRUZ)      |
| <b>05:02</b> | <b>22:37</b> LA HUERTA (PUENTE)                     |
| <b>05:05</b> | <b>22:40</b> SANTA CRUZ (PUENTE PEATONAL)           |
| <b>05:07</b> | <b>22:42</b> CACALOMACAN (MODULO)                   |
| <b>05:08</b> | <b>22:43</b> CACALOMACAN (CAPILLA)                  |
| <b>05:15</b> | <b>22:50</b> COLÓN (GLORIETA)                       |
| <b>05:17</b> | <b>22:52</b> JESÚS CARRANZA (FARMACIAS GUADALAJARA) |
| <b>05:20</b> | <b>22:55</b> JESÚS CARRANZA Y TORRES                |
| <b>05:25</b> | <b>23:00</b> TORRES Y DÍAZ MIRÓN (JUGOS)            |
| <b>05:27</b> | <b>23:02</b> DÍAZ MIRÓN (FARMACIAS GUADALAJARA)     |
| <b>05:35</b> | <b>23:10</b> PLANTA                                 |





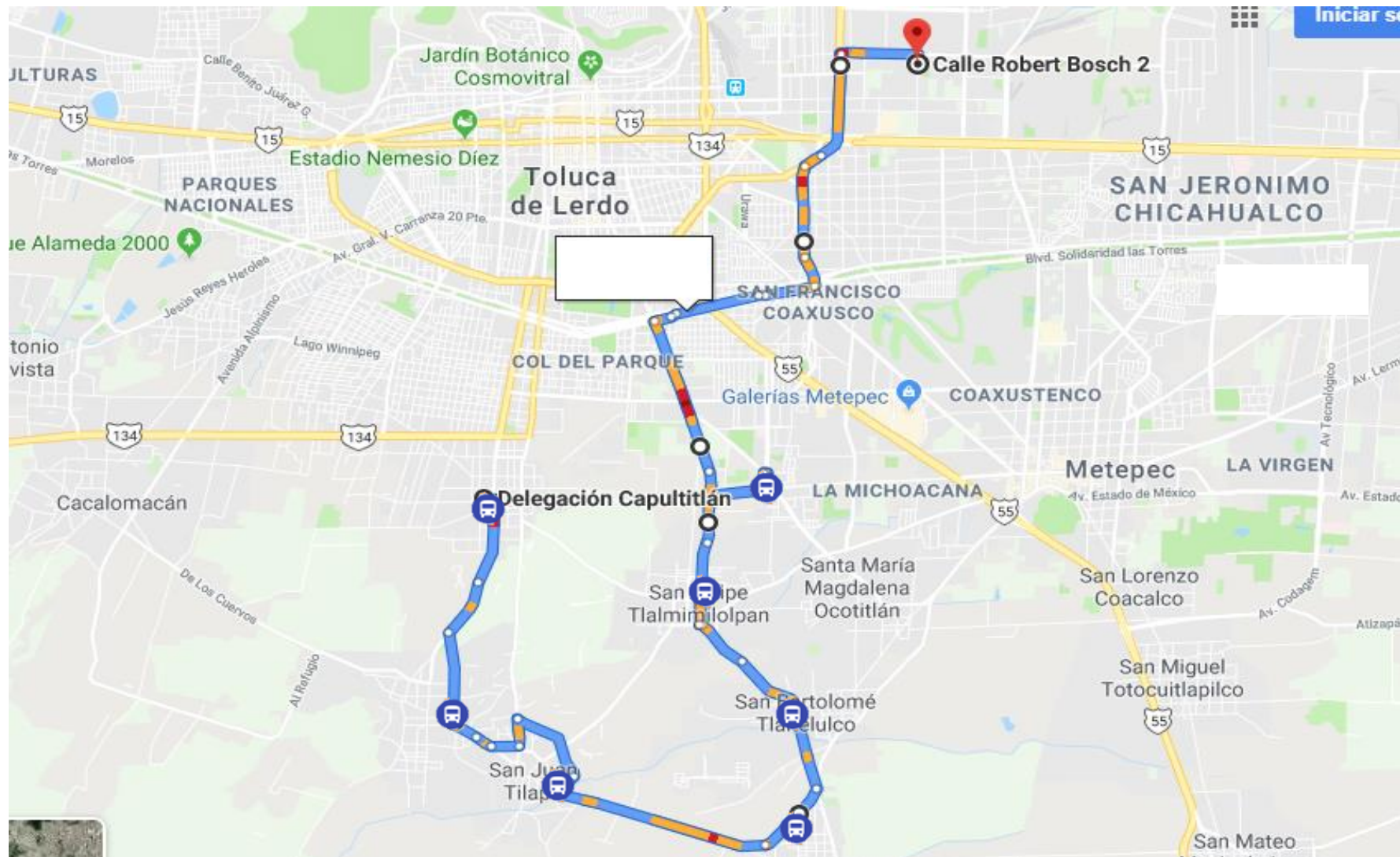
**TRANSPORTE  
EMPRESARIAL**  
ESCOLAR Y TURISMO DE MÉXICO S.A. DE C.V.



**BOSCH**

Invented for life

## ruta 7 CAPULTITLÁN



# PARADAS

**ENTRADA/MAÑANA**

**SABADO Y DOMINGO**

**ENTRADA TARDE**

**SABADO**

**DOMINGO**

**04:45**

**22:15**

**16:45 CAPULTITLÁN**

**04:55**

**22:25**

**16:55 TLACOTEPEC**

**05:00**

**22:30**

**17:00 SAN JUAN TILAPA**

**05:04**

**22:34**

**17:04 SANTA MARIA NATIVITAS**

**05:09**

**22:39**

**17:09 SAN BARTOLOMÉ**

**05:17**

**22:47**

**17:17 SAN FELIPE TLALMIMILOLPAN**

**05:30**

**23:00**

**17:30 SAN JAVIER**

**05:40**

**23:10**

**17:40 PLANTA**