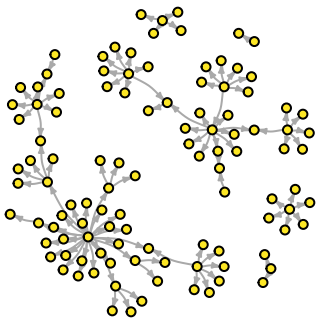



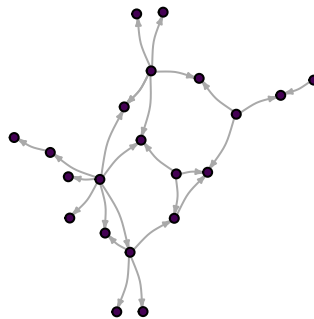
DI-320-1 N=109 E=104



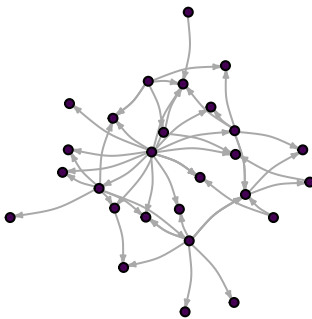
SB-1 N=125 E=108



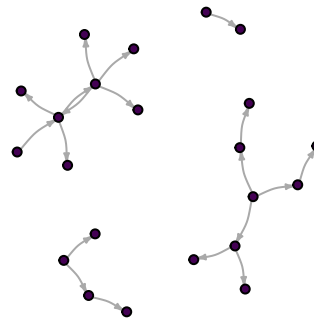
1-4 N=21 E=26



1_1-2 N=27 E=51



6-3 N=22 E=19



6-3 N=56 E=51

