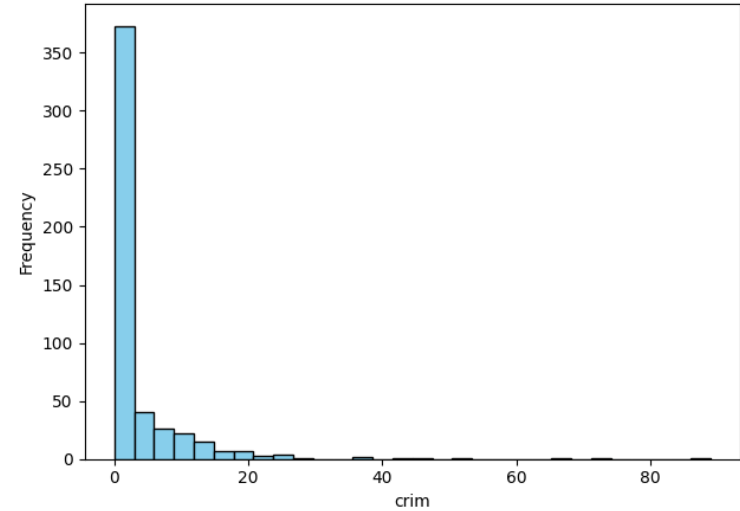


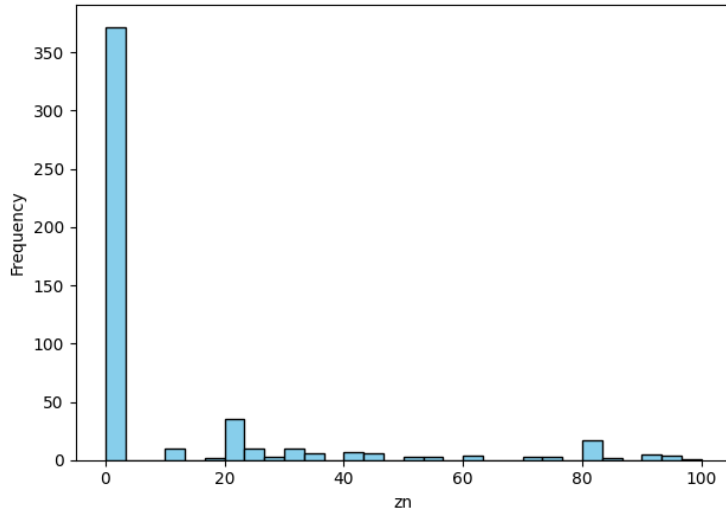
Houses summary

Statistic	crim	zn	indus	chas	rm	age
count	506.0	506.0	506.0	506.0	506.0	506.0
null_count	0.0	0.0	0.0	0.0	0.0	0.0
mean	3.6135	11.3636	11.1368	0.0692	6.2846	68.5749
std	8.6015	23.3225	6.8604	0.254	0.7026	28.1489
min	0.0063	0.0	0.46	0.0	3.561	2.9
25%	0.082	0.0	5.19	0.0	5.885	45.0
50%	0.2591	0.0	9.69	0.0	6.209	77.7
75%	3.6782	12.5	18.1	0.0	6.625	94.1
max	88.9762	100.0	27.74	1.0	8.78	100.0

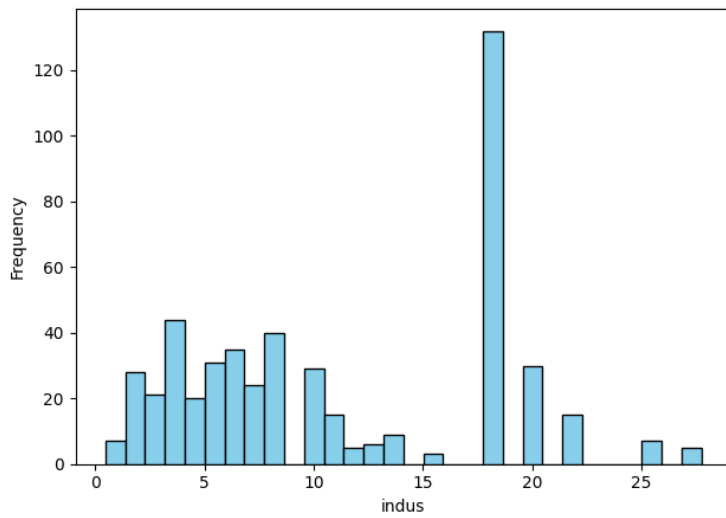
Distribution of crim



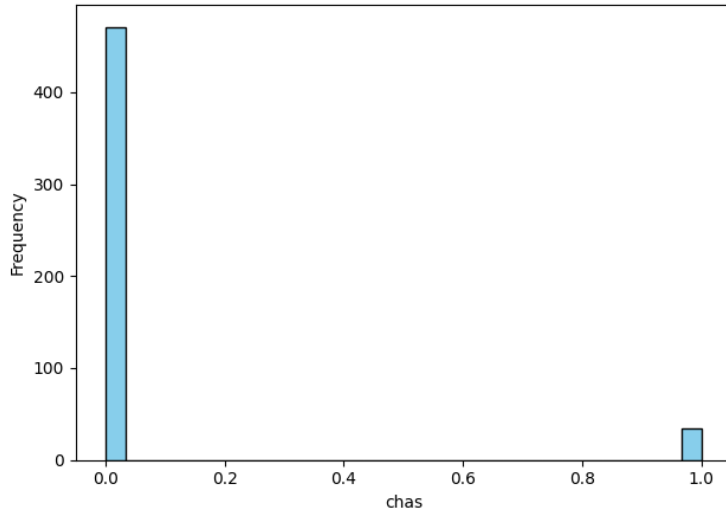
Distribution of zn



Distribution of indus



Distribution of chas



Distribution of rm

