

City Hotel

Resort Hotel

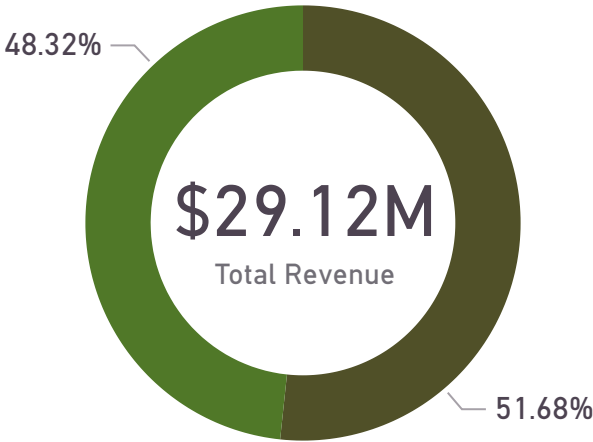
YEAR

- Select all
- 2018
- 2019
- 2020



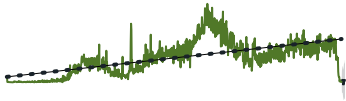
Total Revenue by Hotel

Hotel ● City Hotel ● Resort Hotel



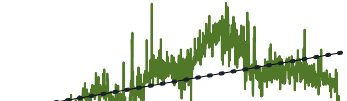
\$104.45

Average Daily Rate



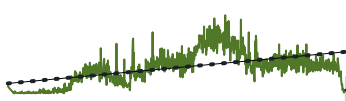
25.80%

Average Discount



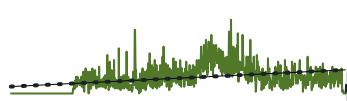
367.89K

Total Nights

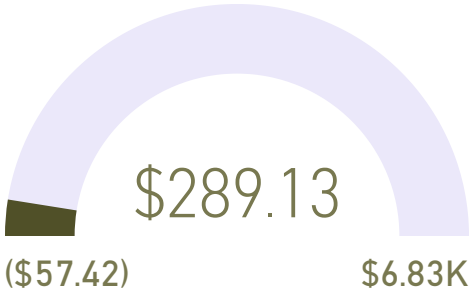


8692

Total Parking Spaces



Average Revenue



Year	Parking Spaces	Revenue	Parking Percentage
2018	1283	\$3,731,103.07	2.49%
2019	5161	\$15,497,129.45	2.50%
2020	2248	\$9,896,131.05	2.05%
Total	8692	\$29,124,363.58	2.36%

Revenue by Date

hotel ● City Hotel ● Resort Hotel

