



# PREDIX


Iconography | Style Guidelines

# STYLE

The Predix Icon suite is built with a balanced combination of crisp, geometric linework, and subtle rounded corners to soften the forms and make them feel humanistic.

The concepts are unique to Predix and are simplified to their purest form. These minimal designs have a simple and timeless aesthetic that is cutting edge but refined enough to withstand the fluctuation of trends.

96px (@3x)



64px (@2x)



32px (@1x)



SMS

Dashboard

Deployment

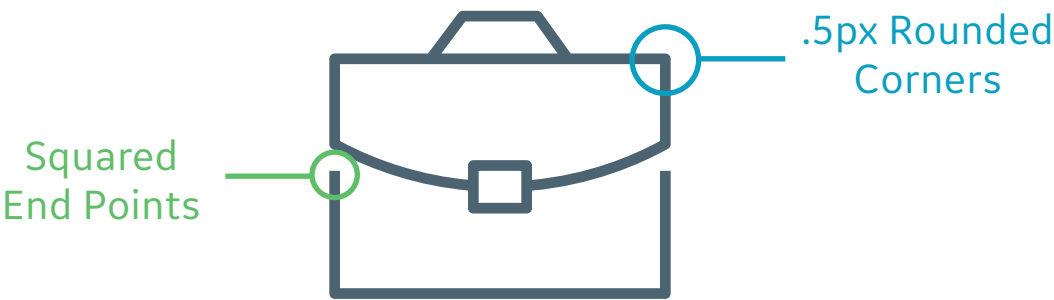
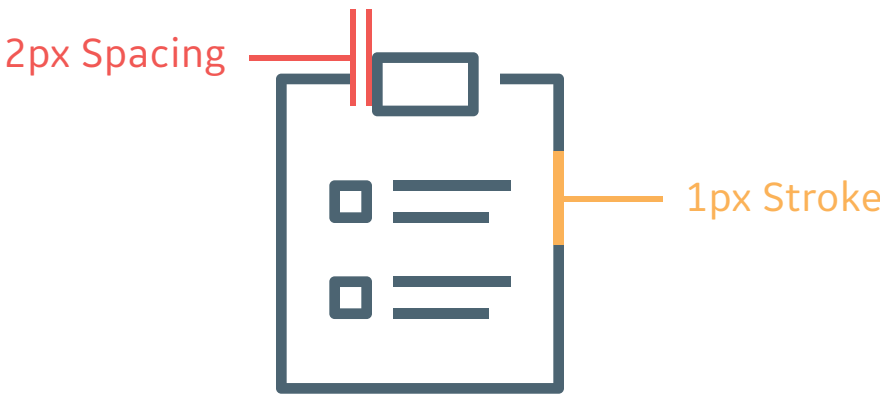
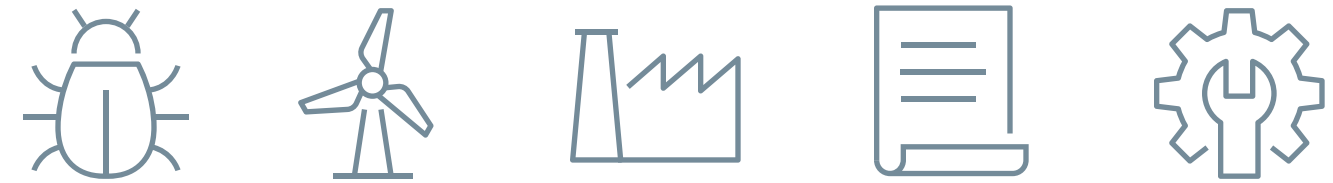
# FORM

The Icons are built with a clean, 1px stroke weight with .5px rounded corners to give them a slight softening of the edges.

The icons have squared off end caps, to give them a sense of rigidity and crispness with 90° angles.

To give the icons a sense of originality and consistency, they each have a 2px gap within the linework when possible. This method is most often used when combining multiple objects in one icon, or to separate different elements of an icon.

These added details make them unique to Predix and give them an edge over their competitors.



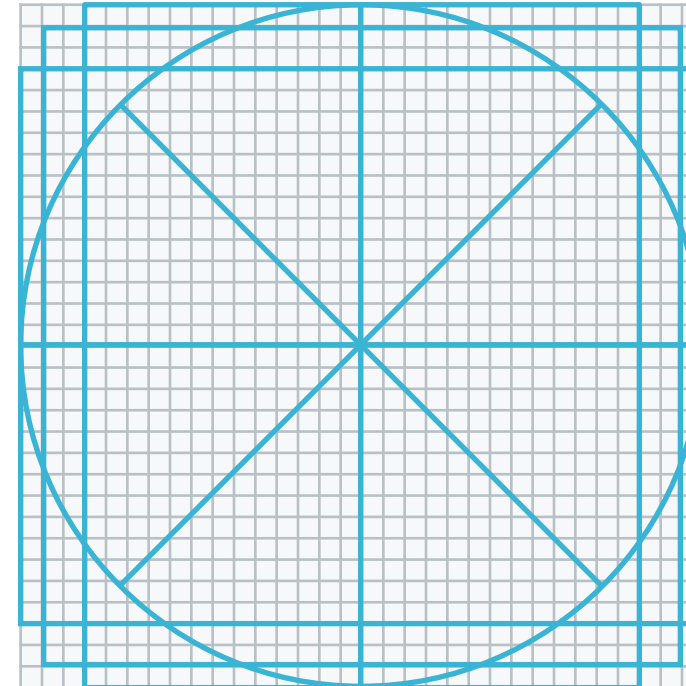
## GRID

The standard icon size for the Predix icon suite is 32px. The icons are built upon a base grid structure that includes guidelines for sizing of different shaped icons. These scale guidelines ensure each icon has the same visual weight so they all feel the same size, regardless of their overall shape.


Whenever using diagonals within the icons, you should always attempt to use 45° angles.

These guidelines are used to create consistency and sense of purpose throughout the designs.


32px Grid




Rectangle  
32px x 26px



Square  
30px x 30px




Circle  
32px x 32px



# HEX

The Predix icon suite is inspired by geometry, giving the icons a strong structural foundation and presence. Using the hexagon as the common brand shape throughout the icon suite, it gives the icons a consistency in structure and style that is on brand with the Predix core values.

The hexagon can be used as an outer shape to house the inner icon, or as the actual shape of the icon. It also works well to represent abstract products such as an asset or product, as these objects can have a plethora of different shapes, so the hexagon works well to represent all forms.



Asset Ingestion



Asset



Version



Fleet  
Group of Assets



Digital Twin



Dev Ops



Microservice



Product

# ICON TYPE

The Predix Icon suite is structured into different category types; Feature, Object, Navigation, and Utility icons.





The typical icon size used with most of the icons is 32px, but the icons used for secondary, smaller elements within the UI are set to 22px. The smallest used size for utility purposes is 16px.

All icons still maintain the 1px lineweight to keep with consistency at their @1x size.





## Feature Icons 32px Grid

			
Administration	Catalog	Asset	Efficiency





## Object Icons 32px Grid

			
Wind Turbine	Airplane	Machine	Factory

## Navigation Icons 22px Grid

			
User	Hierarchy	Home	Notification

## Utility Icons 16px Grid

			
Alert	Delete	Module Settings	Desktop Computer

# COLOR

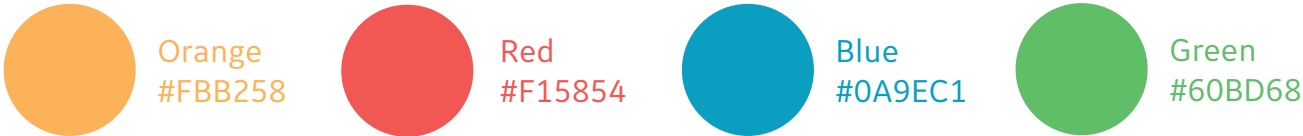
The icons are based upon a mono-tone color system. The custom color palette is used for selected states and areas for added emphasis/interest. Icons are typically grey when not highlighted or selected. The signature predix blue is the main color used, but when needing to add different colors for categories, the other colors in the system may be used.

These colors are versatile since they can be used within the UI on both light and dark backgrounds.

Default State




Selected State



Selected State Sample



Light Background



Dark Background



# INTERFACE

Here is a preview of the icons within the UI. The icons are commonly used within the main navigation, side navigation, and side bar navigation. The selected tab is emphasized by the color version of the icon.

The icons complement the UI as they both use 1px clean lines throughout. The icons add personality and life to the technical interface.

