

# Credit Card Transaction Report

Q4

Q3

Q2

Q1

Gold

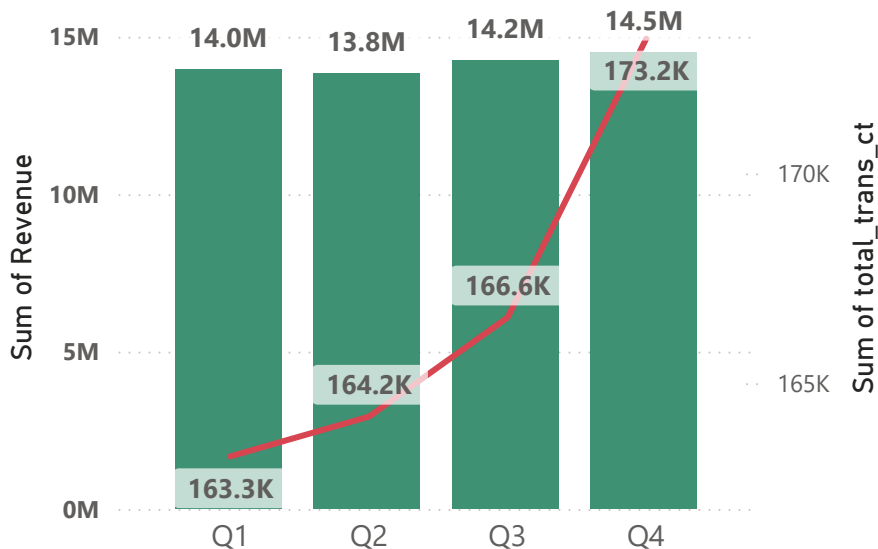
Silver

Blue

Platinum

## Revenue and Total Transaction

Sum of Revenue Sum of total\_trans\_ct



card_category	Sum of Revenue	Sum of total_trans_amt	Sum of interest_earned
Blue	47188612	37840749	6614173
Silver	5659109	4647596	821923
Gold	2533682	2091362	384755
Platinum	1135608	953314	161629
Total	56517011	45533021	7982480

F

M

Low

Medium

High

week\_start\_date

All

Revenue

57M

Total Interest

8M

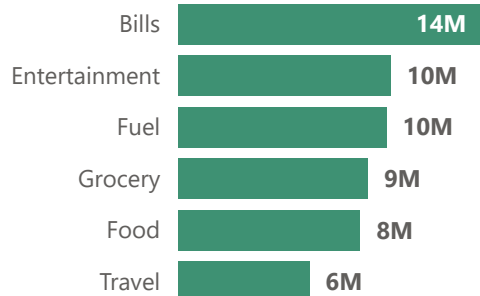
Amount

46M

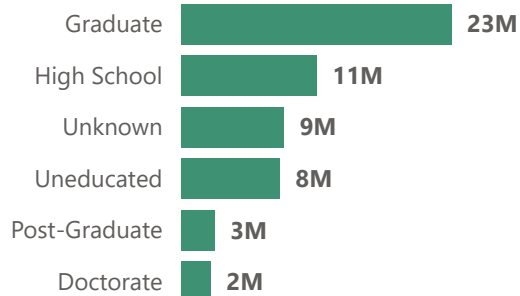
Count

667K

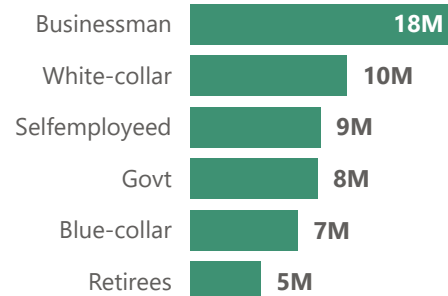
## Revenue by Expenditure type



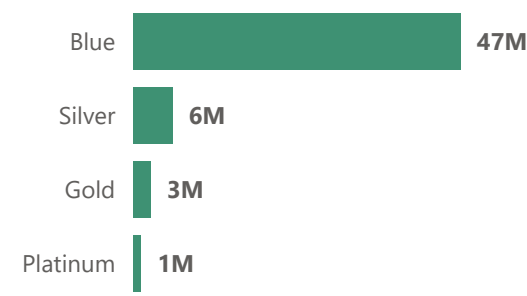
## Revenue by Education level



## Revenue by Job type

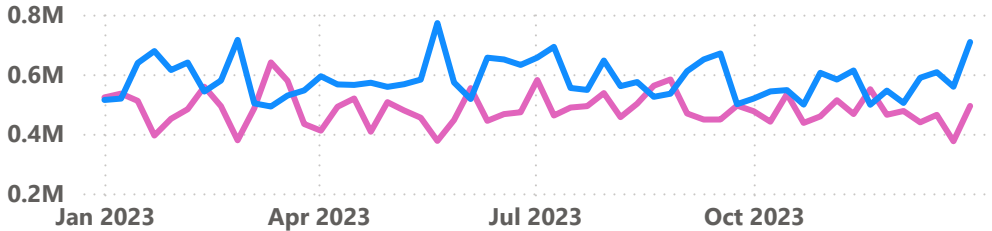


## Revenue by Card type



# Credit Card Customer Report

Revenue by Week



Revenue

57M

Total Interest

8.0M

Income

588M

CS Score

3.19

customer_job	Sum of Revenue	Sum of income	Sum of interest_earned
Blue-collar	7040606	73516911	967751
Businessman	17697472	190350431	2584604
Govt	8335534	90834727	1182231
Retirees	4617448	49619308	641692
Selfemployed	8542826	77659931	1141510
White-collar	10283124	105618475	1464691
Total	56517011	587599783	7982480

week\_start\_date

All

M

31M

F

26M

Revenue by Marital Status

Married

13M

16M

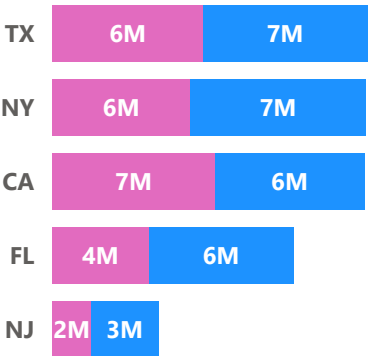
Single

11M

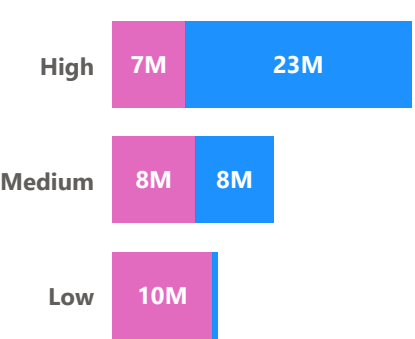
13M

Unknown

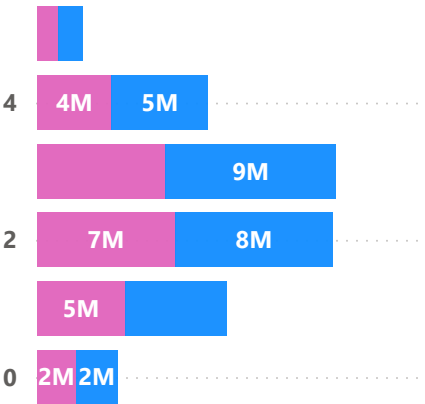
Revenue of Top 5 states



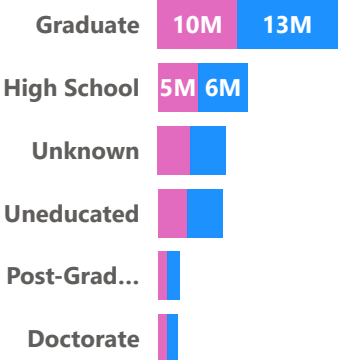
Revenue by Income group



Revenue by Dependent



Revenue by Education



Revenue by Age group

