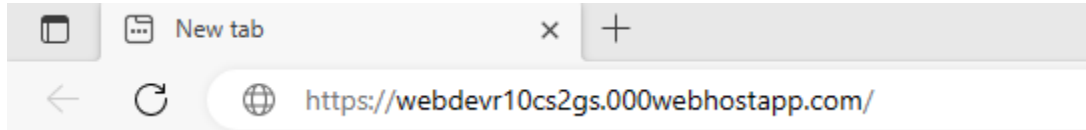


USER MANUAL

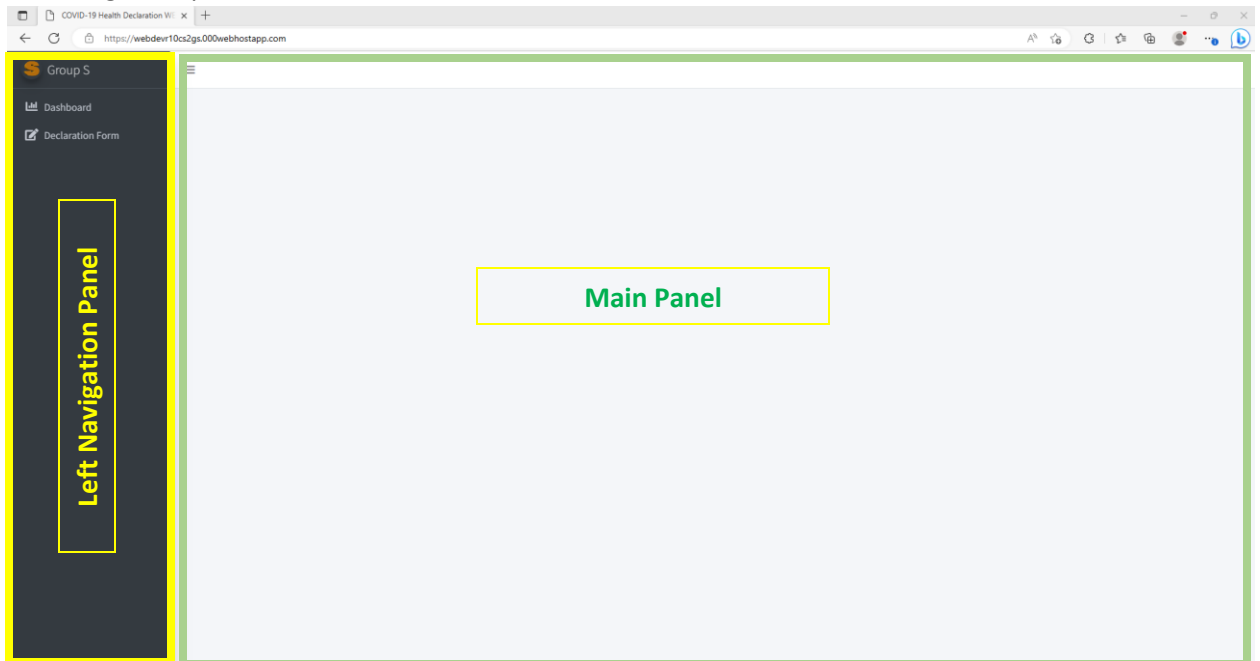


1. Open web browser

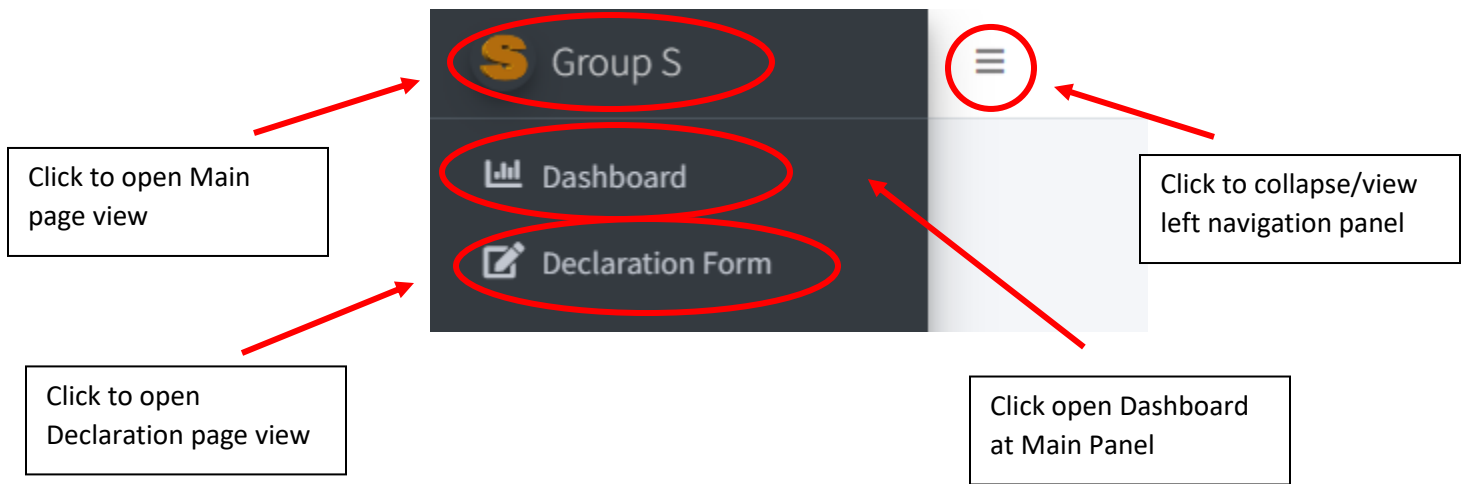
2. Input the url <https://webdevr10cs2gs.000webhostapp.com/>



3. Main Page and parts



4. Panel and Functions and navigation



5. Declaration Form

DECLARATION FORM

Click to open Entry Form: Points to the **Add Entry** button.

Increase/decrease of entries at list view area: Points to the **Show 5 entries** dropdown.

Search a record: Points to the **Search:** input field.

Records list view area: Points to the table of records.

Delete a record: Points to the **Delete** button in the Action column.

Edit a record: Points to the **Edit** button in the Action column.

Skip to pages of list: Points to the pagination controls.

HD ID	First Name	Middle Initial	Last Name	Age	Gender	Mobile Number	Temperature	Diagnosed	Encounter	Vaxxed	Nationality	Action
1	Adelaida	Daluma	Yarot	6	Male	9157680529	39.99	no	no	yes	salvadorean	Edit Delete
2	Angela	Ali	Terrado	3				no	no	no	bosnian	Edit Delete
3	Anna-lyn	Cabanlit	Tanghian	3				no	no	no	laotian	Edit Delete
4	Austrian Jame	Hora	Soronio	3	Female	9187946031	9.99	no	no	no	georgian	Edit Delete
5	Carolyn	Cuesta	Sarino	3	Female	9194863215	9.99	no	no	no	frenchman	Edit Delete

Showing 1 to 5 of 146 entries

Previous 1 2 3 4 5 ... 30 Next

6. Add new Record

The image shows a web form titled "Entry" with a close button (X) in the top right corner. The form contains several input fields and dropdown menus, each with an annotation box and an arrow pointing to it. At the bottom of the form are two buttons: "Close" and "Save".

Form Fields and Annotations:

- First Name:** Input field with placeholder "Enter First Name". Annotation: "Input First Name".
- Middle Initial:** Input field with placeholder "Enter Middle Initial". Annotation: "Input Middle Initial".
- Last Name:** Input field with placeholder "Enter Last Name". Annotation: "Input last Name".
- Age:** Input field with placeholder "Enter Age". Annotation: "Input Age".
- Gender:** Dropdown menu with "--Select--" and a downward arrow. Annotation: "Input Gender (Male/Female)".
- Mobile Number:** Input field with placeholder "Enter Mobile Number". Annotation: "Input Cellphone number".
- Body Temperature:** Input field with placeholder "39.99". Annotation: "Input Body Temperature".
- COVID-19 Diagnosed:** Dropdown menu with "--Select--" and a downward arrow. Annotation: "Select if person got diagnosed with COVID-19 within past 14 days (Yes/No)".
- COVID-19 Encounter:** Dropdown menu with "--Select--" and a downward arrow. Annotation: "Select if person encountered COVID-19 infected person within past 14 days (Yes/No)".
- Vaccinated:** Dropdown menu with "--Select--" and a downward arrow. Annotation: "Select Vaccination Status (Yes/No)".
- Nationality:** Dropdown menu with "--Select Nationality--" and a downward arrow. Annotation: "Select Nationality (example: Filipino)".

Action Buttons:

- Close:** A grey button at the bottom of the form. Annotation: "Cancel Record Entry".
- Save:** A blue button at the bottom of the form. Annotation: "Save Record".

7. Edit record

The image shows a web form titled "Entry" with a close button (X) in the top right corner. The form contains several input fields and dropdown menus, each with a corresponding callout box on the right side. The fields are as follows:

- First Name:** Input field containing "Adelaida". Callout: "Input First Name".
- Middle Initial:** Input field containing "Daluma". Callout: "Input Middle Initial".
- Last Name:** Input field containing "Yarot". Callout: "Input last Name".
- Age:** Input field containing "6". Callout: "Input Age".
- Gender:** Dropdown menu with "Male" selected. Callout: "Input Gender (Male/Female)".
- Mobile Number:** Input field containing "9157680529". Callout: "Input Cellphone number".
- Body Temperature:** Input field containing "39.99". Callout: "Input Body Temperature".
- COVID-19 Diagnosed:** Dropdown menu with "No" selected. Callout: "Select if person got diagnosed with COVID-19 within past 14 days (Yes/No)".
- COVID-19 Encounter:** Dropdown menu with "No" selected. Callout: "Select if person encountered COVID-19 infected person within past 14 days (Yes/No)".
- Vaccinated:** Dropdown menu with "Yes" selected. Callout: "Select Vaccination Status (Yes/No)".
- Nationality:** Dropdown menu with "Filipino" selected. Callout: "Select Nationality (example: Filipino)".

At the bottom of the form, there are two buttons: "Close" (grey) and "Save" (blue). Callouts for these buttons are located below the form:

- "Close" button callout: "Cancel Record Edit".
- "Save" button callout: "Save Record".

8. Delete Record

