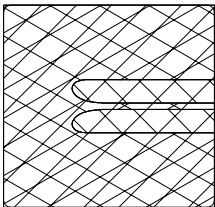
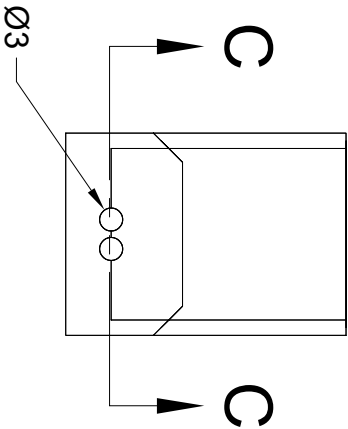
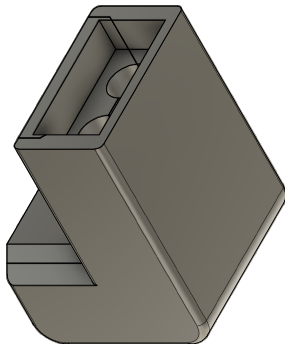
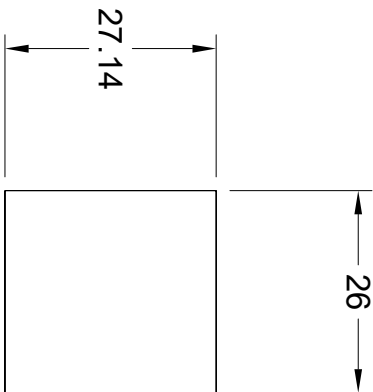
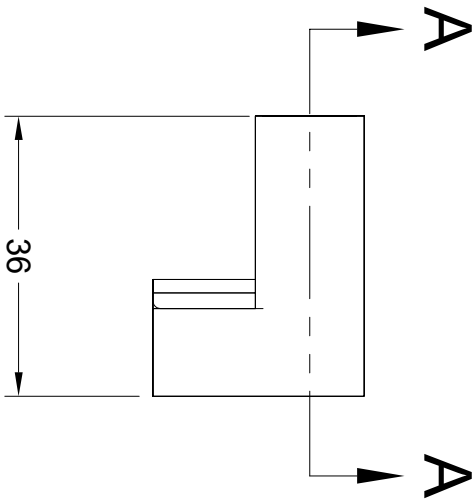
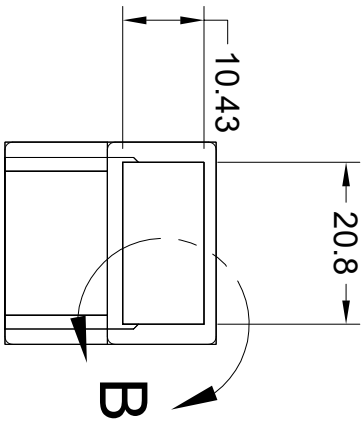
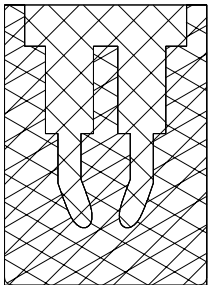


- NOTES:
- DIMENSIONS IN MM.
 - SECURE TWO PIECES WITH ADHESIVE.



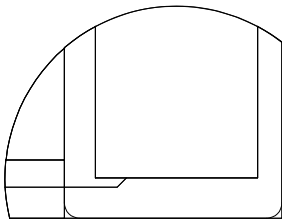
SECTION C-C

SCALE 1:1



SECTION A-A

SCALE 1:1



DETAIL B

SCALE 2:1

				PROJECT			
				Grommet			
				Connector Grommet E30 Washer Pump			
TITLE							
				SIZE	CODE	DWG NO	REV
APPROVED				B			
CHECKED							
DRAWN	Nelson Diep	1/22/2024	SCALE 1:1	WEIGHT	SHEET 1/1		