

Cucumber Report

Oct 9, 2022, 6:17:34 PM

Start : Oct 09, 6:17:16.600 PM

End : Oct 09, 6:17:33.530 PM

Duration : 16.930 s

Features

Scenarios

Steps

PASSED - 0

FAILED - 1

SKIPPED - 0

PASSED - 0

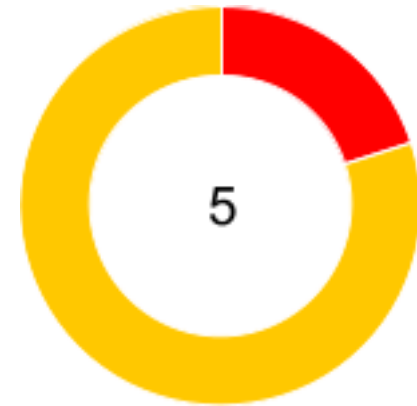
FAILED - 1

SKIPPED - 0

PASSED - 0

FAILED - 1

SKIPPED - 4



Feature		Scenario				Step			
Name	Duration	T	P	F	S	T	P	F	S
<u>This feature is to create the new company</u>	16.930 s	1	0	1	0	5	0	1	4





#	Feature Name	T	P	F	S	Duration
1	<u>This feature is to create the new company</u>	1	0	1	0	16.930 s

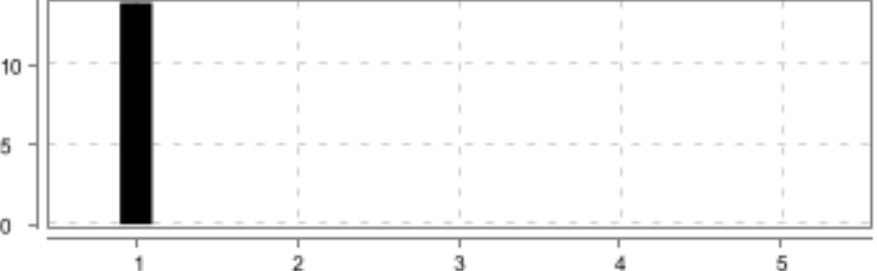



#	Feature Name	Scenario Name	T	P	F	S	Duration
1	<u>This feature is to create the new company</u>	<u>This test is to create the new comapny</u>	5	0	1	4	16.925 s

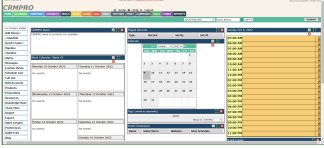
This feature is to create the new company

FAILED	DURATION - 16.930 s	Scenarios Total - 1 Pass - 0 Fail - 1 Skip - 0		Steps Total - 5 Pass - 0 Fail - 1 Skip - 4	
/ 6:17:16.600 PM // 6:17:33.530 PM /					

This test is to create the new comapny

FAILED	DURATION - 16.925 s		Steps Total - 5 Pass - 0 Fail - 1 Skip - 4	
/ 6:17:16.605 PM // 6:17:33.530 PM /				
This feature is to create the new company				

#	Step / Hook Details	Status	Duration
1	<p>Given the user is logged in sucussfully and is on home page</p> <pre> java.lang.AssertionError: no such element: Unable to locate element: {"method":"xpath","selector":"/td[contains(text(),'User:xyz')]"} (Session info: chrome=106.0.5249.91) For documentation on this error, please visit: https://selenium.dev/exceptions/#no_such_element Build info: version: '4.5.0', revision: 'fe167b119a' System info: os.name: 'Windows 11', os.arch: 'amd64', os.version: '10.0', java.version: '18.0.2' Driver info: org.openqa.selenium.chrome.ChromeDriver Command: [db8bfae160d846a7fb1b00f985bcbdd0, findElement {using=xpath, value=/td[contains(text(),'User:xyz')]}] Capabilities {acceptInsecureCerts: false, browserName: chrome, browserVersion: 106.0.5249.91, chrome: {chromedriverVersion: 106.0.5249.61 (511755355844..., userDataDir: C:\Users\bhara\AppData\Loca...}, goog:chromeOptions: {debuggerAddress: localhost:60127}, networkConnectionEnabled: false, pageLoadStrategy: normal, platformName: WINDOWS, proxy: Proxy(), se:cdp: ws://localhost:60127/devtoo..., se:cdpVersion: 106.0.5249.91, setWindowRect: true, strictFileInteractability: false, timeouts: {implicit: 0, pageLoad: 300000, script: 30000}, unhandledPromptBehavior: dismiss and notify, webauthn:extension:credBlob: true, webauthn:extension:largeBlob: true, webauthn:virtualAuthenticators: true} Session ID: db8bfae160d846a7fb1b00f985bcbdd0 at org.junit.Assert.fail(Assert.java:88) at com.freecrm.pageObjects.HomePage.validateUserID(HomePage.java:57) at com.freecrm.stepDefinations.CreateNewCompany_Step_Def. the_user_is_logged_in_sucussfully_and_is_on_home_page(CreateNewCompany_Step_Def.java:17) at ?the user is logged in sucussfully and is on home page(file:///C:/Users/bhara/eclipse-workspace/Cucumber.FreeCRM/src/test/resources/ features/CreateNewComapny.feature:3) * Not displayable characters are replaced by '?'. </pre>	FAILED	13.906 s
	AFTER_STEP - com.freecrm.stepDefinations.Common_StepDef.attachScreenshot(io.cucumber.java.Scenario)	PASSED	0.222 s

#	Step / Hook Details	Status	Duration
	20221009181717This test is to create the new comapny 		
2	When the user mouse over on the company option from the menu bar and clicks on new company from the list	SKIPPED	0.000 s
3	And fill the from with appropreate details	SKIPPED	0.000 s
4	And clicks on the save button	SKIPPED	0.000 s
5	Then the user should able to see the new company created "Company Name"	SKIPPED	0.000 s