

HR ANALYTICS DASHBOARD

Education
All

Employee Count

1,470

Attrition Count

237

Attrition Rate

16.12%

Active Employees

1,233

Avg. Age

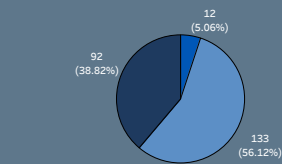
37

Attrition by Gender

Female 87

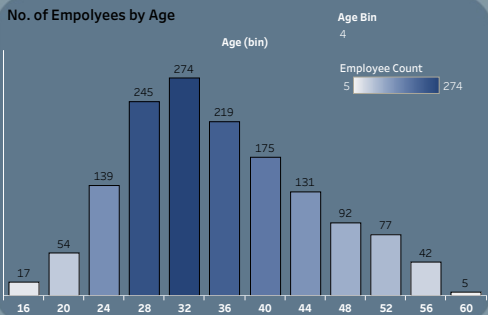
Male 150

Department wise Attrition



Department
HR
R&D
Sales

No. of Employees by Age



Age Bin

4

Employee Count

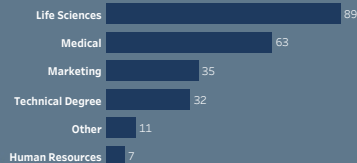
5

274

Job Satisfaction Rating

Job Role	Job Satisfaction				Grand To.
	1	2	4	3	
Healthcare Representative	26	19	43	43	131
Human Resources	10	16	13	13	52
Laboratory Technician	56	48	80	75	259
Manager	21	21	33	27	102
Manufacturing Director	26	32	38	49	145
Research Director	15	16	22	27	80
Research Scientist	54	53	95	90	292
Sales Executive	69	54	112	91	326
Sales Representative	12	21	23	27	83
Grand Total	289	280	459	442	1,470

Education Field wise Attrition



Attrition Rate by Gender for different Age group

