

SALES

PROFIT RATIO

# Global Superstore Sales Dashboard

The Global Superstore dataset is a simulation of retail sales operations with stores in multiple countries. It includes information about customers, orders and products, which is particularly useful for exploring retail sales data, as it offers a large and diverse set of data that can be used to analyze customer behaviour, product performance and sales patterns.

Total Sales Value

Total Profit

Quantity

Avg. Delivery Days

Returned Orders

\$12,6 mln

\$1,47 mln

178 tys.

4

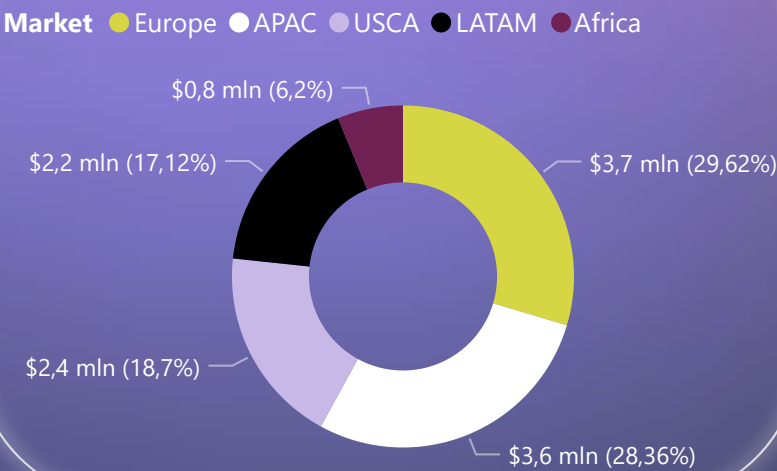
1173

2011	2012	2013	2014
------	------	------	------

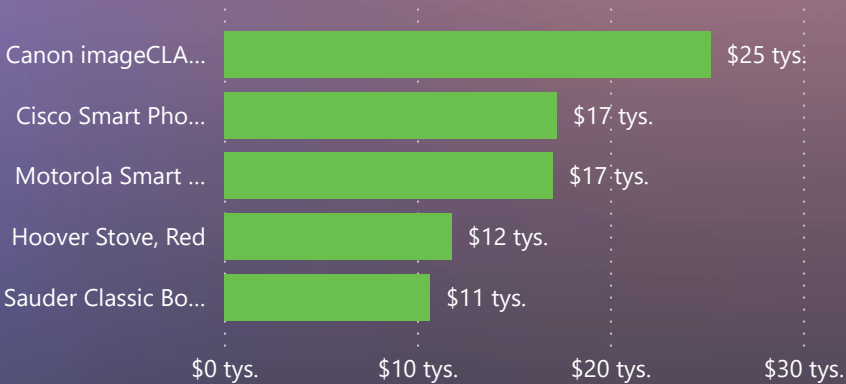
Top 10 Customers by Profit



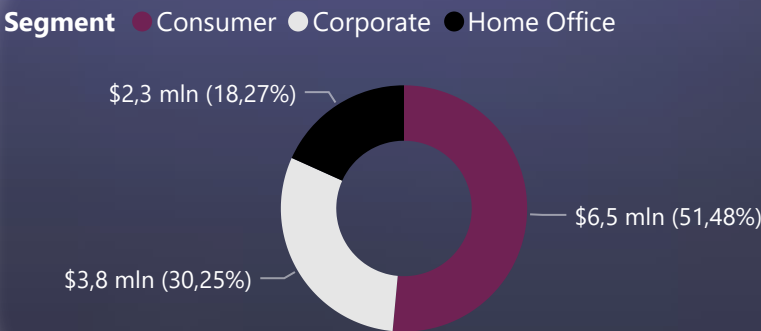
Sales by Market




Top 5 Profit Making Products



Sales by Segment

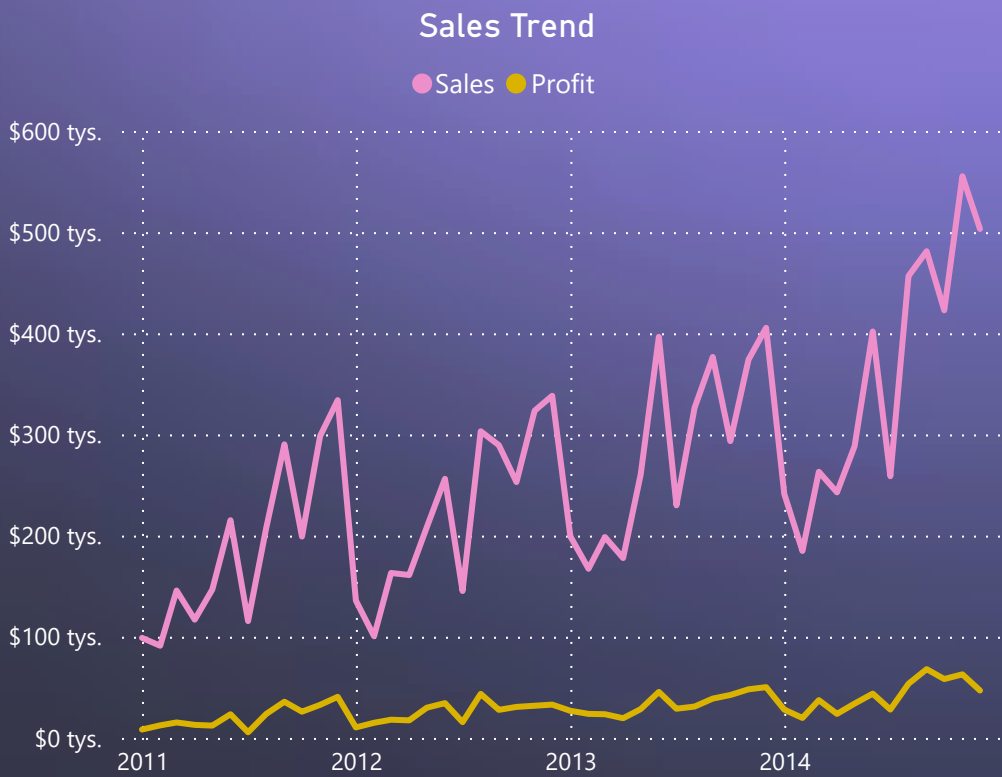
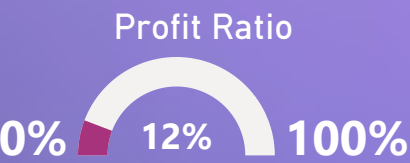


Top 5 Loss Making Products



# Global Superstore Sales Dashboard

The Global Superstore dataset is a simulation of retail sales operations with stores in multiple countries. It includes information about customers, orders and products, which is particularly useful for exploring retail sales data, as it offers a large and diverse set of data that can be used to analyze customer behaviour, product performance and sales patterns.



2011-01-01 2014-12-31

