

Overview of Sales Report 2014-2017

Record Count

337

↑ 17.0%

Total Sales

103.7K

↑ 9.6%

Total Profit

24.6K

↑ 20.9%

Total Quantity

1,241

↑ 13.1%

%Profit

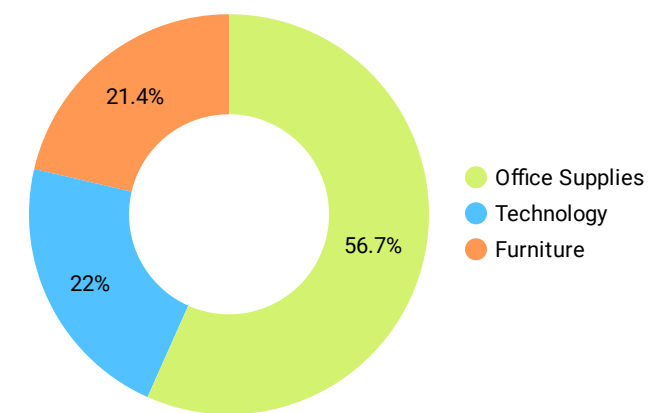
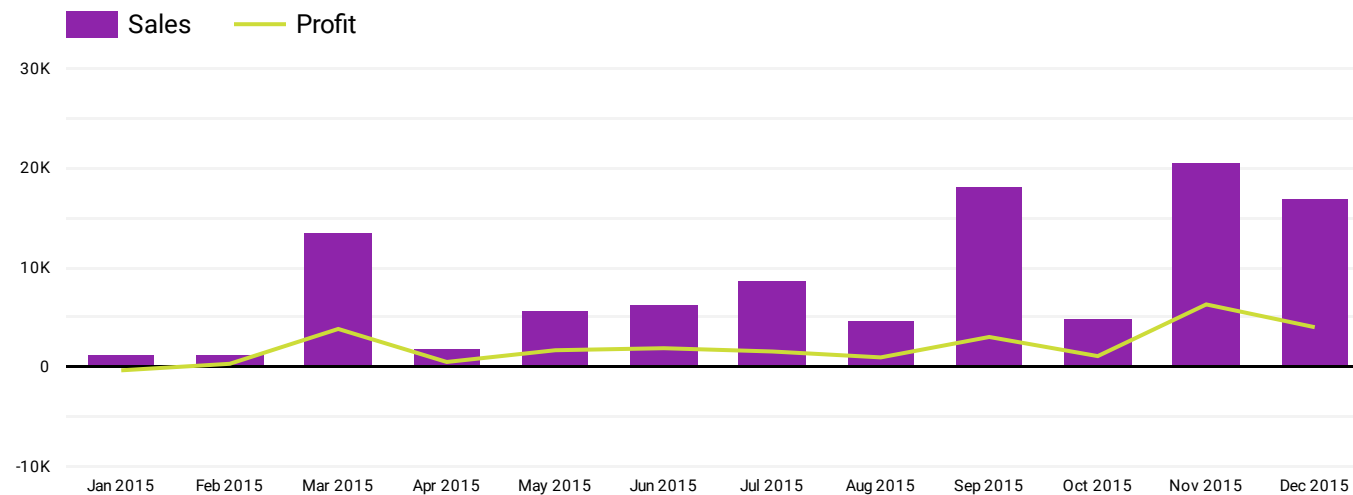
23.72%

↑ 10.3%

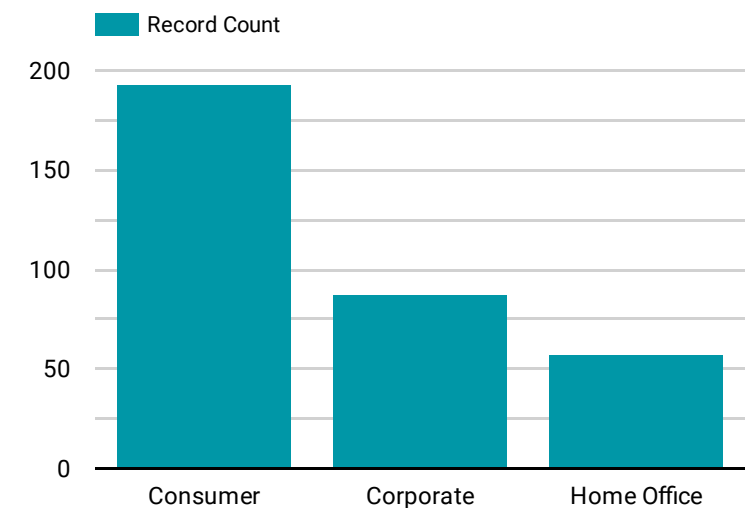
Jan 1, 2015 - Dec 31, 2015

State: Washington, New York

(2)

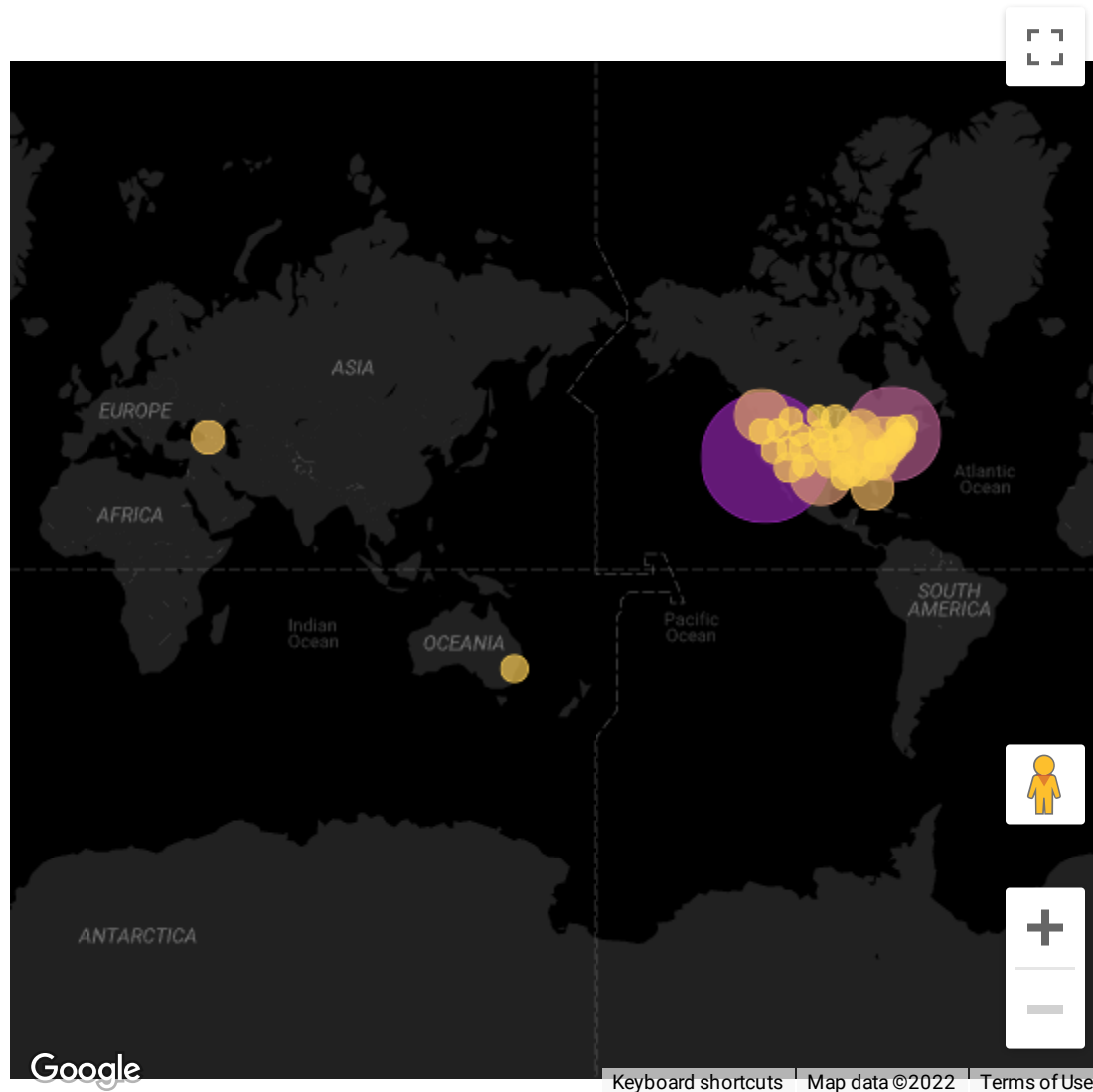


	Customer Name	Postal Code	State	City	Record Count	Sales	Profit
1.	Ellis Ballard	98103	Washington	Seattle	1	3,393.68	610.86
2.	Emily Ducich	10011	New York	New York City	1	2,621.32	553.39
3.	Lena Creighton	10009	New York	New York City	2	1,592.18	588.69
4.	Fred Hopkins	98115	Washington	Seattle	3	1,535.76	643.49
5.	Edward Becker	14215	New York	Buffalo	1	1,522.64	169.18
6.	Fred Hopkins	11561	New York	Long Beach	1	1,448.82	209.27
7.	Shaun Weien	14609	New York	Rochester	1	1,217.57	456.59
8.	Keith Dawkins	10024	New York	New York City	5	1,170.1	501.82
9.	Dean percer	10035	New York	New York City	2	1,169.92	558.78



Overview of Sales Report 2014-2017

Segment



Sales 919.91 • 457,687.63 Sales 919.91 457,687.63

