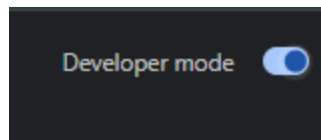
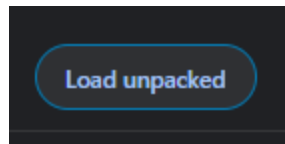


AutoXDM Setup:

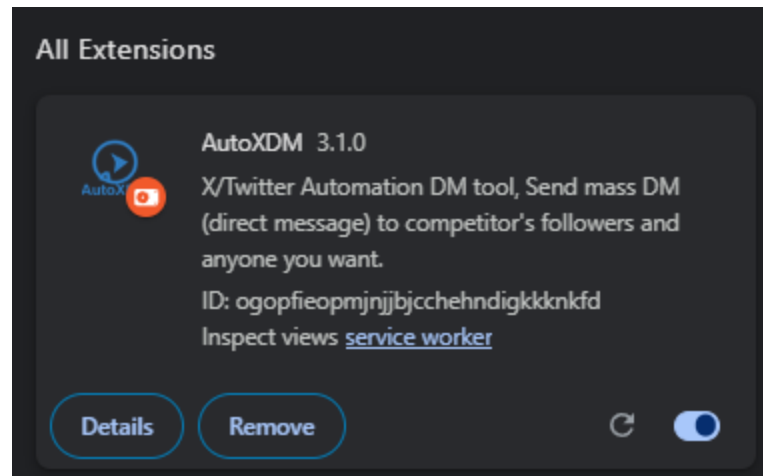
1. Download Extension
2. Unzip it
3. Visit `chrome://extensions`
4. Turn on Developer Mode in the top right



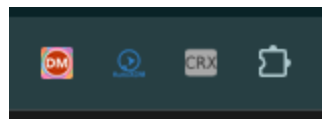
4. Click "Load Unpacked" in the top left



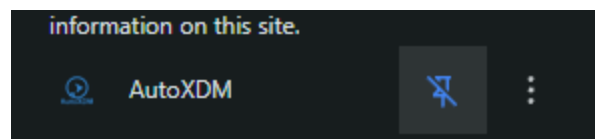
5. Upload this file path:
x tool\X outreach tool\X-dm-tool\3.1.0_0
6. You should see something like this show up:



7. Go to the extensions icon:



8. Pin AutoXDM



9. Go to your X account

10. Click on the AutoXDM extension

11. Set up your campaign

Add Bot ← Back

Bot Name

A Smart Bot

Target users

Followers

Twitter Username

ex: tesla

Sent up to 10 users

1 10k 20k 40k 60k 80k 100k 10

Exclude all history success list

☐ Skip who have already replied to your messages

☐ Skip who have sent 1 DMs (via DM conversation)

1 2 5 10 1

Message Content From Template

12. Then let it run and it will dm people :)