
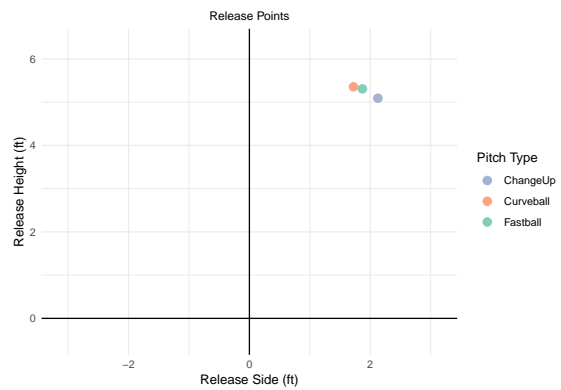
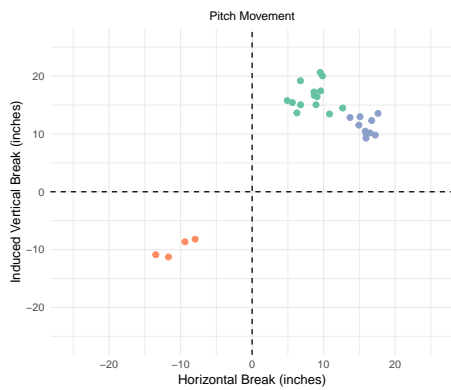


Whitacre, Tucker Trackman Report

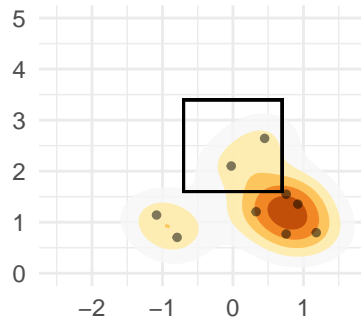
Dates: August 09, 2025 to August 09, 2025



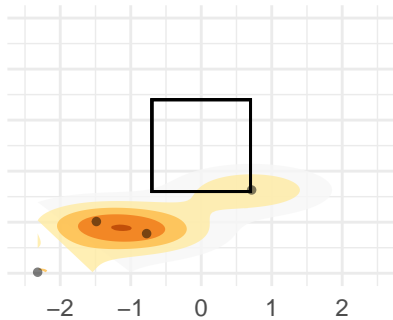
Pitch Type	Avg Velo (mph)	Max Velo (mph)	Avg Spin Rate (rpm)	Avg HB (in)	Avg IVB (in)	Avg Extension (ft)	Avg Release Height (ft)	Avg Release Side (ft)
Fastball	86.12	87.59	2261.17	8.44	16.47	6.65	5.31	1.87
ChangeUp	81.31	82.94	1690.35	15.94	11.30	6.50	5.09	2.13
Curveball	74.15	75.21	2310.10	-10.63	-9.75	5.91	5.35	1.72



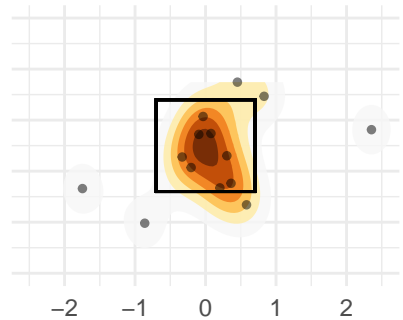
ChangeUp Location (Pitcher's View)



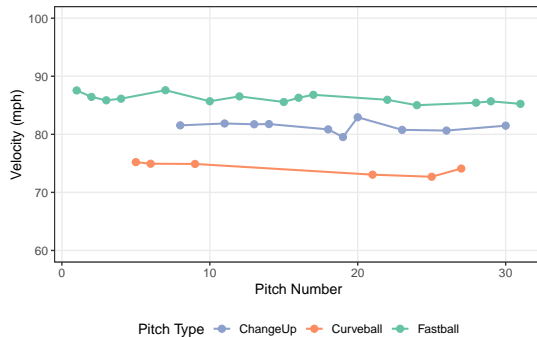
Curveball Location (Pitcher's View)



Fastball Location (Pitcher's View)



Velocity by Pitch



Spin Rate by Clock Angle and Pitch Type

