


IDEAS

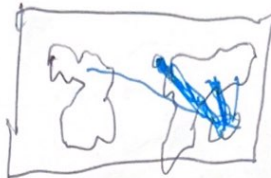
Worldwide \rightarrow AUS Migration.



Region Map.
AUS Pop. Concentration



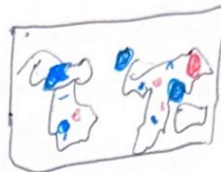
Dot map
Net migration



Flow Map.



Heat map



Dot map.




Region map.



Bar graph

migrant type.



Bar graph



line graph



pie graph

CATEGORISE

- Two main map graphs
- 2 mini graphs



\rightarrow Group



mini graphs



together.

COMBINE & REFINE

\Rightarrow Combine Region Colour
Scale with AUS pop map

QUESTION

- Can I show migration flow well?

FILTER

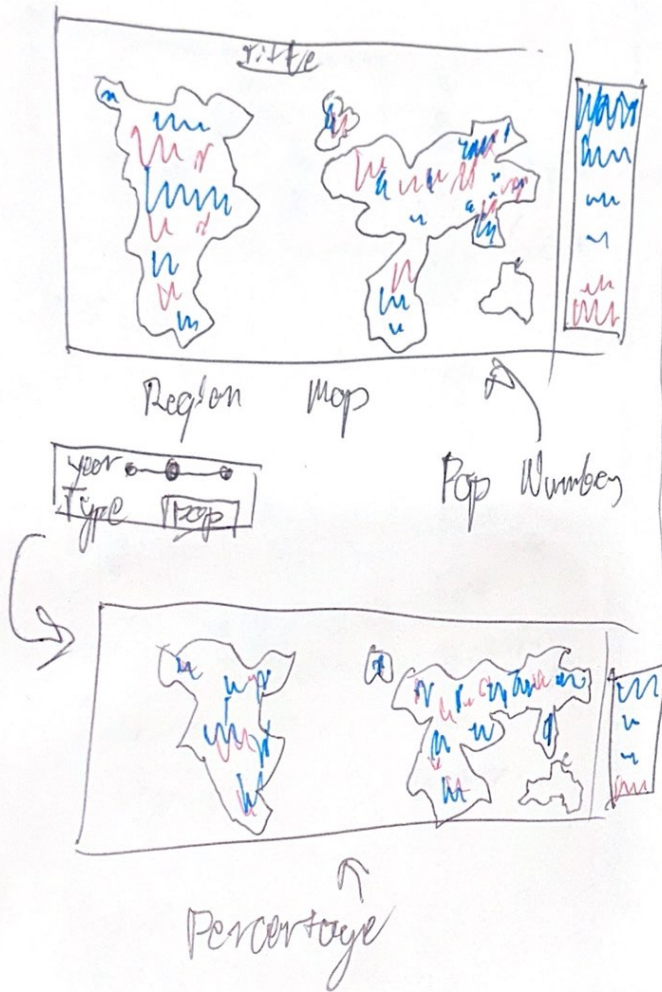


Bar

Keep for
migration
type.


Flow map
too hard (use
to keep Region)

LAYOUT

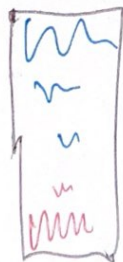


FOCUS

year slider
and type

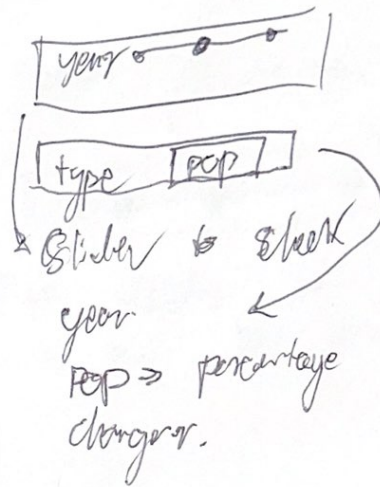


Colour
scale.



Title Main World Map
Author Winston Simoeswani
Date 19/9/24
Sheet 2
Task Get Best 1/2

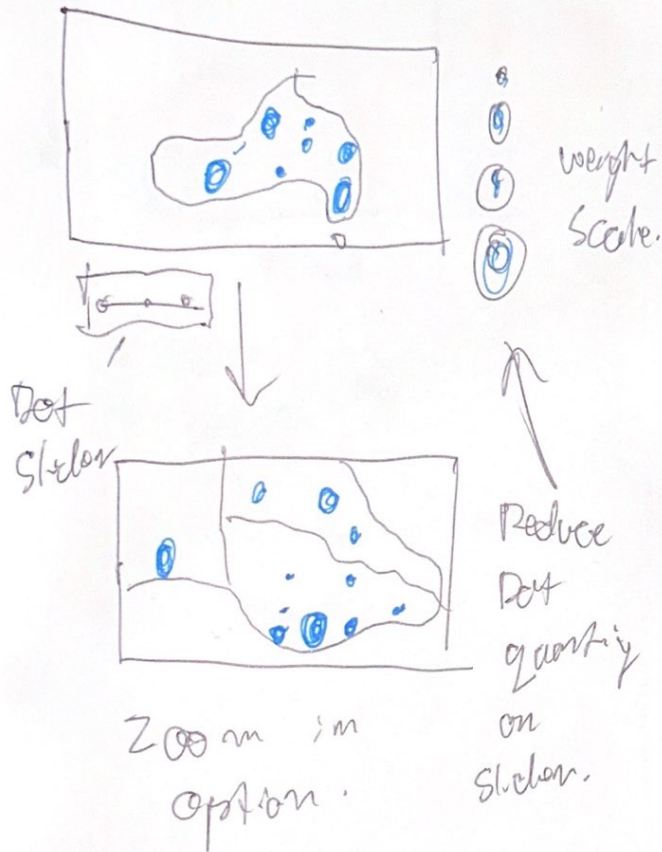
OPERATION



DISCUSSIONS.

→ get enough
data for world
migration
→ get percentage
away.

LAYOUT.



FOCUS

- Focus will be on Dot size
- Zoom will allow for better detail.
- slider to filter out Dots

Title AUS map
Author Nicholas Silverman
Date 19/9/24
Sheet 3
Task Design Data V.S.

OPERATIONS.

- Zoom function




Dot slider to filter out Dot sizes

DISCUSSIONS.

- Need to maintain dot size when zooming in.
- slider needs to be able to filter out properly.

LAYOUT



☒ Type 1

☒ Type 2

Option to filter
out types.

FOCUS

- Main focus is data
types

- Need to filter out
types to see clearer
data.

Title Migrant Type
Author Niroshan Sivaneswaran
Date 10/9/24
Sheet 4
TASK Create Data V's.

OPERATION

☒ Type 1


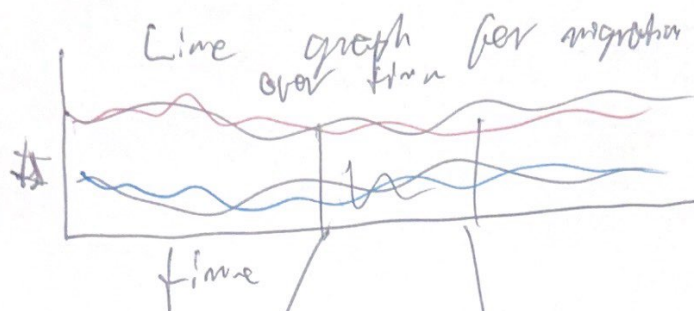
☒ Type 2.

Click boxes to
filter out migrant
types.


DISCUSSIONS


- Need to find
multiple data types
- JSON logic to filter
out data.

LAYOUT



Zoom into section
to view better detail.

 Migration Arrivals

 Migration Departures

* Check boxes to filter
out data

FOCUS

- Main focus is zoom function
- Check boxes to filter out data

Title Final Design

AUTHOR Diksha Sureshwar


DATE 10/9/24

Sheet 5

Yest Create Data U.S.

OPERATION

- Main operation
is zoom function.



- Check box
function to
filter out data
types.

Discussions

- Need to figure
out zoom function
- Check box needs
to work on
zoom.