

# ORDERS REPORT

Region ▾

Segment ▾

Category ▾

Ship Mode ▾

# of Records

**9,994**

# of Customers

**793**

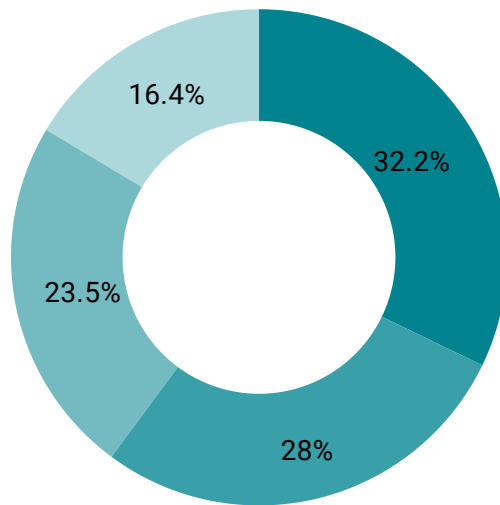
# of States

**49**

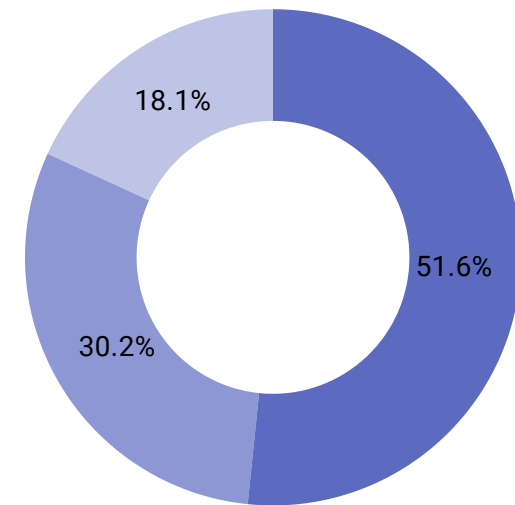
# of Segments

**3**

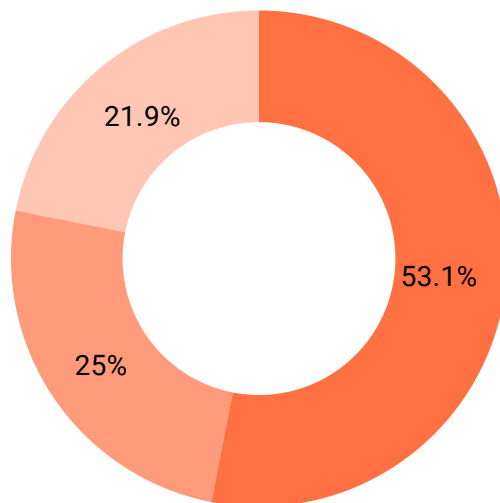
# of Orders by Region



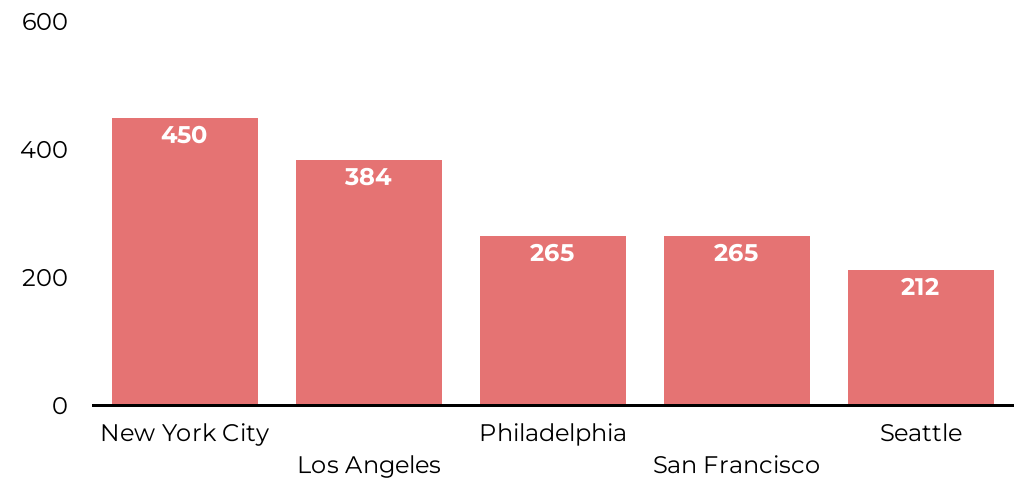
# of Orders by Segment



# of Orders by Category



# of Orders by City



# ORDERS REPORT

Region



Segment



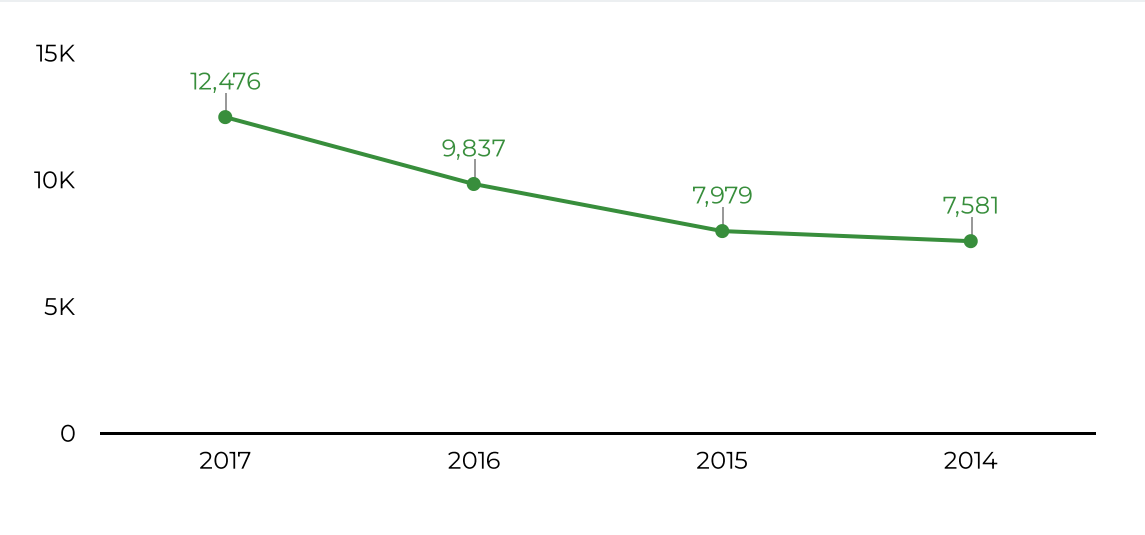
Category



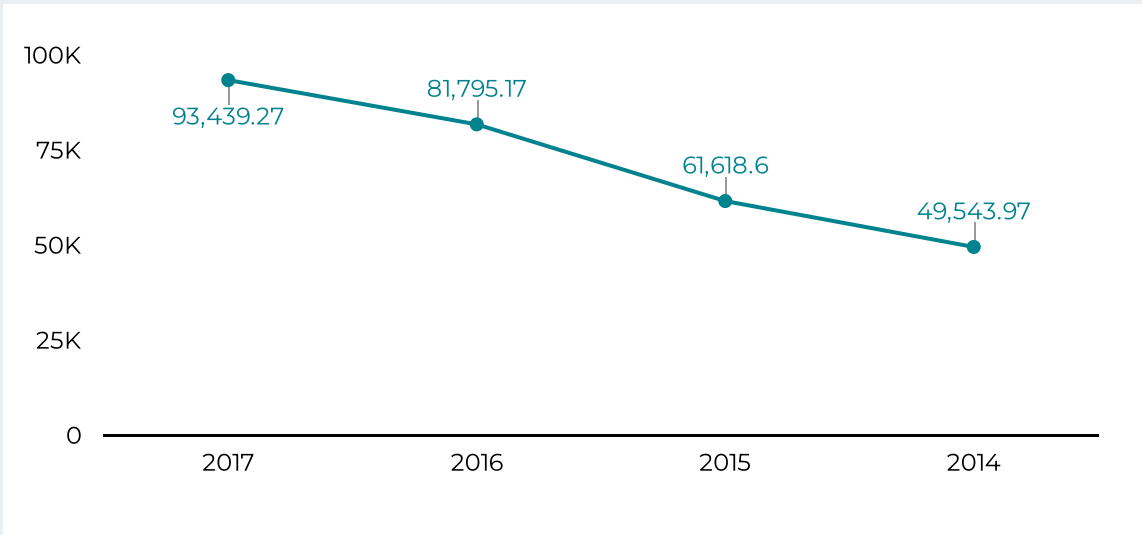
Ship Mode



Quantity by Order Date (Year)



Profit by Order Date (Year)



Order ID	Order Date	Quantity	
CA-2017-100111	Sep 20, 2017	52	
CA-2016-105732	Sep 13, 2016	46	
CA-2017-117457	Dec 8, 2017	46	
CA-2014-106439	Oct 31, 2014	45	
CA-2016-165330	Dec 11, 2016	43	
CA-2017-140949	Mar 17, 2017	43	
CA-2016-145177	Nov 10, 2016	42	
US-2016-108504	Feb 5, 2016	41	
US-2016-103674	Dec 6, 2016	41	
CA-2015-104346	Dec 11, 2015	41	
CA-2015-132626	Jul 9, 2015	41	
US-2015-126977	Sep 17, 2015	40	
CA-2017-157987	Sep 2, 2017	40	

1 - 100 / 5009



State	Region	Segment	Quantity	
California	West	Consumer	4,081	
New York	East	Consumer	2,404	
California	West	Corporate	2,291	
Texas	Central	Consumer	1,929	
California	West	Home Office	1,295	
Texas	Central	Corporate	1,207	
New York	East	Corporate	1,195	
Illinois	Central	Consumer	1,016	
Pennsylvan...	East	Consumer	1,007	
Washington	West	Consumer	990	
Ohio	East	Consumer	917	
Pennsylvan...	East	Corporate	736	
New York	East	Home Office	625	

1 - 100 / 140

