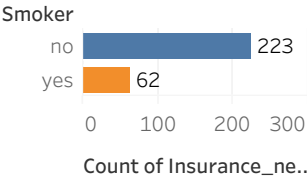


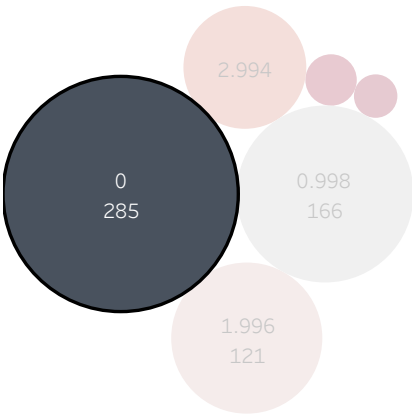
Region_Vs_Smoke

Smoker	Region	
no	northeast	19.65%
		56
	northwest	18.60%
		53
	southeast	21.05%
		60
	southwest	18.95%
		54
yes	northeast	6.67%
		19
	northwest	2.46%
		7
	southeast	7.37%


Smoker



Childrens



Region



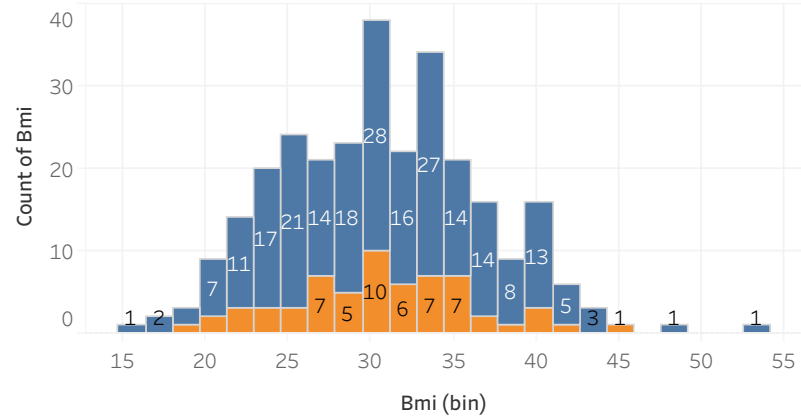
Count of Childrens
10 285

Smoker
no
yes

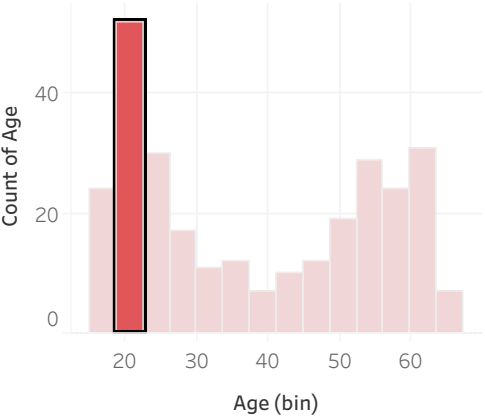
Sex
female
male

Count of Insurance_n..
60 81

BMI_Smoker



Age



Gender

