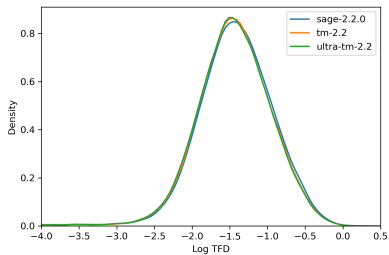
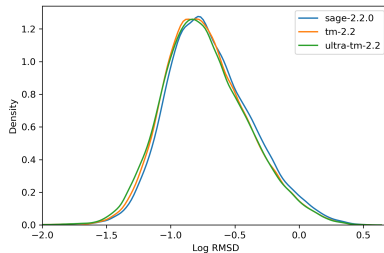
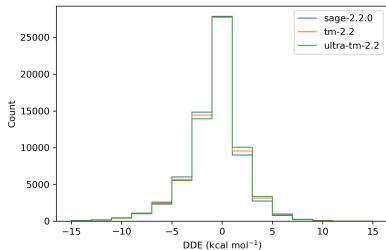
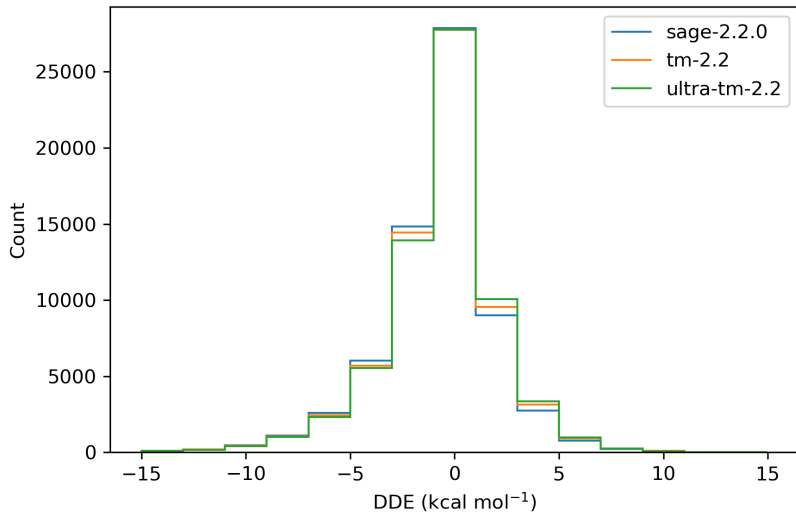


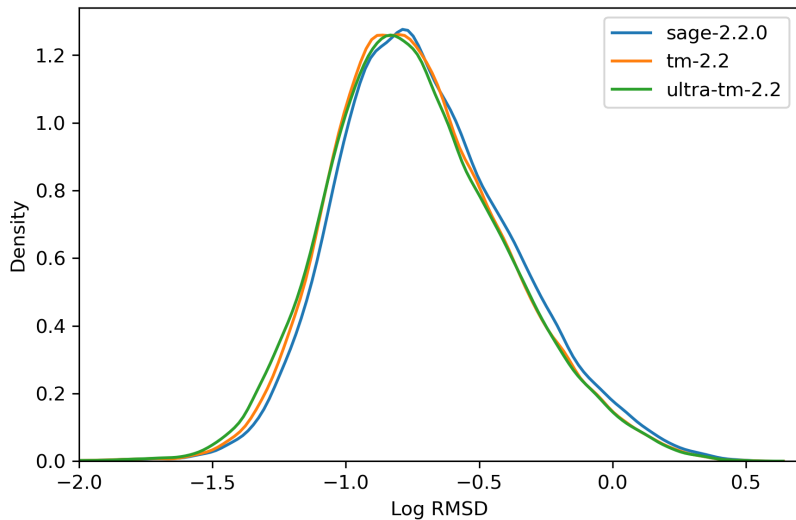
Results



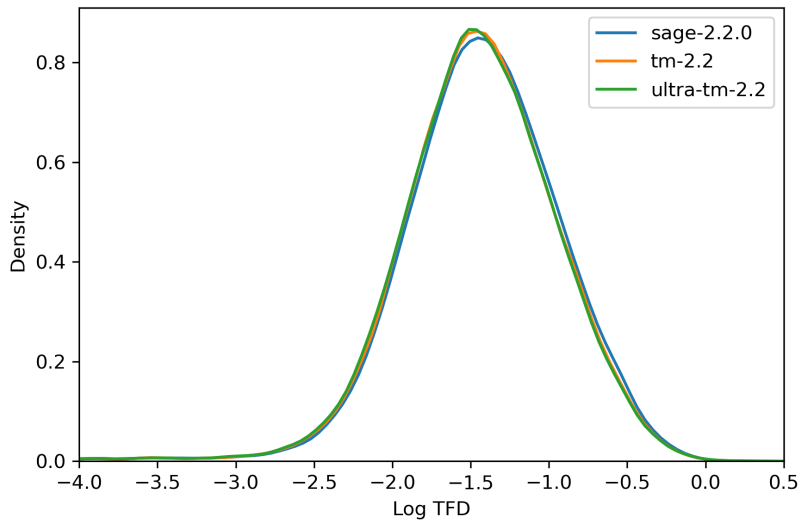
DDE



RMSE



TFD



Summary

Force Field	Metric	Avg	MAE	Mdn	SD
sage-2.2.0	DDE	-0.81	1.99	-0.37	3.33
tm-2.2	DDE	-0.68	1.98	-0.29	3.27
ultra-tm-2.2	DDE	-0.60	1.98	-0.22	3.31
sage-2.2.0	RMSD	0.28	0.28	0.19	0.27
tm-2.2	RMSD	0.26	0.26	0.18	0.25
ultra-tm-2.2	RMSD	0.25	0.25	0.17	0.25
sage-2.2.0	TFD	0.07	0.07	0.04	0.09
tm-2.2	TFD	0.06	0.06	0.04	0.09
ultra-tm-2.2	TFD	0.06	0.06	0.04	0.09