

## 2η Εργασία Τεχνητή Νοημοσύνη

Δικονιμάκη Χρυσούλα p3170039

Κωνσταντόπουλος Κωνσταντίνος Ηλίας p3170086

Λαπάκης Γεράσιμος p3170089

### Σύνοψη Αρχείων py για Προεπεξεργασία Δεδομένων:

`split_enron`: Διαχωρίζει τυχαία τα παραδείγματα στα 3, δίνοντας 80% στα training παραδείγματα, 10% στα development παραδείγματα και 10% στα test παραδείγματα και τα αποθηκεύει στον φάκελο `examples_edit`. Διατρέχοντας κανείς στα αρχεία `training_path(training_types)`, `dev_path(dev_types)` και `test_path(test_types)` μπορεί να δει ποια μηνύματα χρησιμοποιήθηκαν για εκπαίδευση, ποια για επικύρωση και ποια για έλεγχο αντίστοιχα.

`plit_ru`: Διαχωρίζει τα δεδομένα κρατώντας `part1-part8` για training, το `part 9` για development και το `part 10` για test και τα αποθηκεύει στο φάκελο `examples_edit` στα αντίστοιχα αρχεία.

### Αλγόριθμοι:

Γενική δομή αρχείων: Για κάθε αλγόριθμο υπάρχουν 2 αρχεία, 1 αρχείο `main` και 1 αρχείο με τις συναρτήσεις για την εκπαίδευση και την παραγωγή προβλέψεων/αποτελεσμάτων του αλγορίθμου(και διάφορες άλλες βοηθητικές συναρτήσεις).

Όλες τις υπερ-παραμέτρους τις επιλέξαμε ελέγχοντας όλους τους δυνατούς συνδυασμούς υπερ-παραμέτρων από τα σύνολα ενδεικτικών τιμών που ορίσαμε γι' αυτές, δηλαδή κάνουμε `grid search`. Επιλέγαμε το συνδυασμό που έδινε το μεγαλύτερο `accuracy`.

Σύνολο Δεδομένων: Enron1

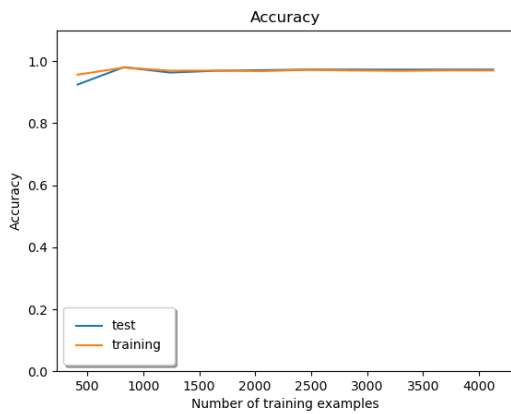
### **Naive Bayes Bernoulli**

Υπερ-παραμέτροι που κληθήκαμε να επιλέξουμε:

1. Πλήθος Ιδιοτήτων

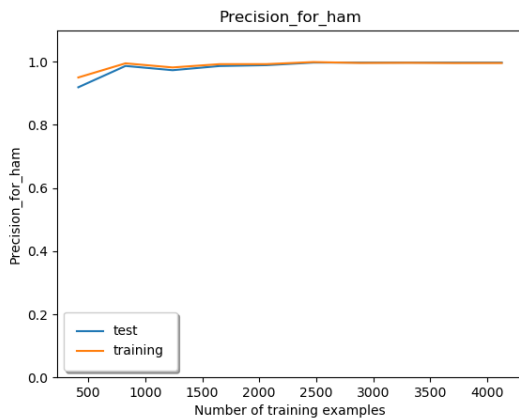
```
Max upperparametros m: 1500
```

## Accuracy:

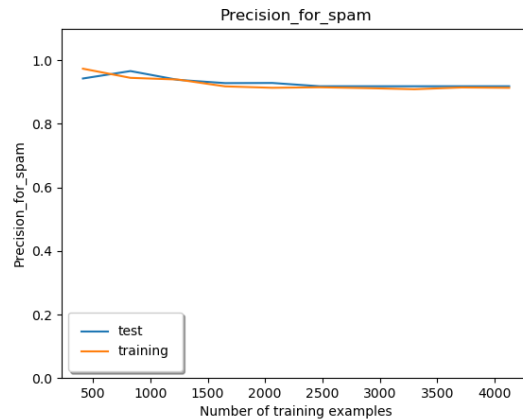


1	x	test	training
2	413	0.9245647969052224	0.9564164648910412
3	827	0.9806576402321083	0.9794437726723095
4	1240	0.9632495164410058	0.9693548387096774
5	1653	0.9690522243713733	0.969751966122202
6	2063	0.9709864603481625	0.968007755695589
7	2475	0.9729206963249516	0.9721212121212122
8	2889	0.9729206963249516	0.9698857736240913
9	3301	0.9729206963249516	0.9687973341411693
10	3713	0.9729206963249516	0.9701050363587396
11	4127	0.9729206963249516	0.9699539617155318

## Precision:

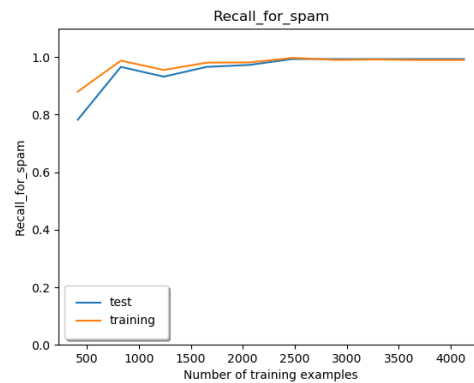
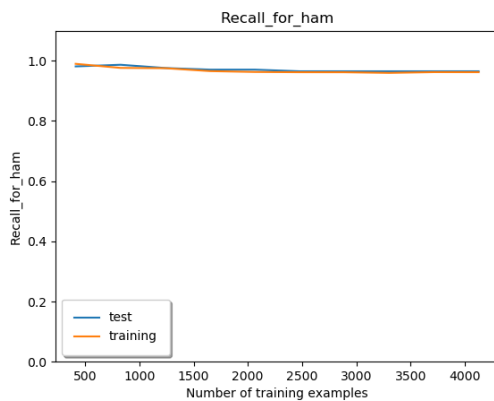


1	x	test	training
2	413	0.9189873417721519	0.95
3	827	0.9864864864864865	0.9947735191637631
4	1240	0.9730458221024259	0.9817559863169898
5	1653	0.9862637362637363	0.9922010398613518
6	2063	0.9889807162534435	0.992296918767507
7	2475	0.9972067039106145	0.998814463544754
8	2889	0.9972067039106145	0.9959758551307847
9	3301	0.9972067039106145	0.9964570416297609
10	3713	0.9972067039106145	0.9956777996070727
11	4127	0.9972067039106145	0.995768688293371



1	x	test	training
2	413	0.9426229508196722	0.9734513274336283
3	827	0.9659863945578231	0.9446640316205533
4	1240	0.9383561643835616	0.9393939393939394
5	1653	0.9281045751633987	0.9178356713426854
6	2063	0.9285714285714286	0.9133858267716536
7	2475	0.9182389937106918	0.9149746192893401
8	2889	0.9182389937106918	0.9123196448390677
9	3301	0.9182389937106918	0.9089165867689357
10	3713	0.9182389937106918	0.9143835616438356
11	4127	0.9182389937106918	0.9132455460883037

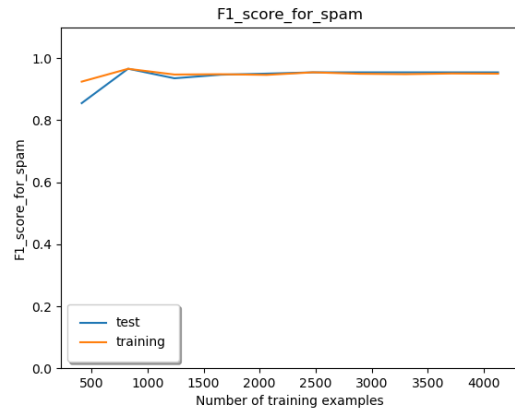
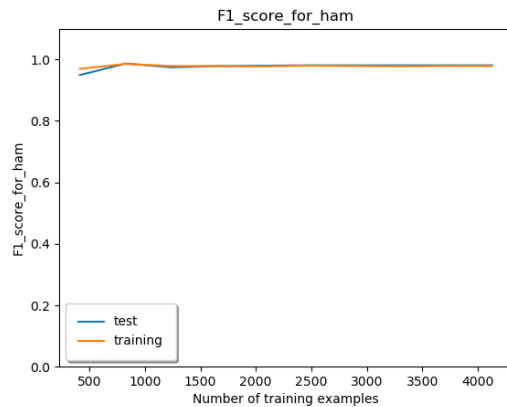
## Recall:



1	x	test	training
2	413	0.981081081081081	0.9895833333333334
3	827	0.9864864864864865	0.976068376068376
4	1240	0.9756756756756757	0.9750849377123443
5	1653	0.9702702702702702	0.9654300168634065
6	2063	0.9702702702702702	0.9626358695652174
7	2475	0.9648648648648649	0.96175799086758
8	2889	0.9648648648648649	0.9616318601262749
9	3301	0.9648648648648649	0.9594882729211087
10	3713	0.9648648648648649	0.9620349278663629
11	4127	0.9648648648648649	0.9618528610354223

1	x	test	training
2	413	0.782312925170068	0.88
3	827	0.9659863945578231	0.987603305785124
4	1240	0.9319727891156463	0.9551820728291317
5	1653	0.9659863945578231	0.9807280513918629
6	2063	0.9727891156462585	0.9813874788494078
7	2475	0.9931972789115646	0.9972337482710927
8	2889	0.9931972789115646	0.9903614457831326
9	3301	0.9931972789115646	0.9916317991631799
10	3713	0.9931972789115646	0.989805375347544
11	4127	0.9931972789115646	0.9899244332493703

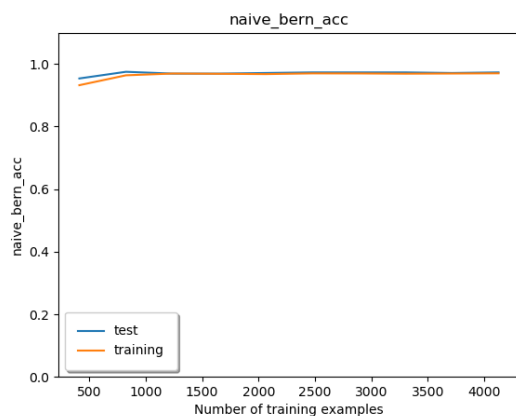
F1:



1	x	test	training
2	413	0.9490196078431373	0.9693877551020408
3	827	0.9864864864864865	0.9853321829163072
4	1240	0.9743589743589743	0.9784090909090909
5	1653	0.9782016348773842	0.9786324786324786
6	2063	0.9795361527967258	0.9772413793103449
7	2475	0.9807692307692307	0.9799360279150916
8	2889	0.9807692307692307	0.9785025945144551
9	3301	0.9807692307692307	0.9776232891592439
10	3713	0.9807692307692307	0.9785672909828153
11	4127	0.9807692307692307	0.9785169785169786

1	x	test	training
2	413	0.8550185873605949	0.9243697478991596
3	827	0.9659863945578231	0.9656565656565657
4	1240	0.9351535836177475	0.9472222222222223
5	1653	0.9466666666666667	0.94824016563147
6	2063	0.9501661129568106	0.9461663947797716
7	2475	0.954248366013072	0.9543348775645268
8	2889	0.954248366013072	0.9497400346620452
9	3301	0.954248366013072	0.9484742371185593
10	3713	0.954248366013072	0.9506000010680908
11	4127	0.954248366013072	0.9500402900886382

scikit(BernoulliNB):



1	x	test	training
2	412	0.9535783365570599	0.9320388349514563
3	825	0.9748549323017408	0.9636363636363636
4	1238	0.9690522243713733	0.9693053311793215
5	1650	0.9690522243713733	0.9684848484848485
6	2063	0.9709864603481625	0.9675230247212797
7	2476	0.9729206963249516	0.9697092084006462
8	2888	0.9729206963249516	0.9695290858725761
9	3301	0.9729206963249516	0.9687973341411693
10	3714	0.9709864603481625	0.9693053311793215
11	4127	0.9729206963249516	0.9699539617155318

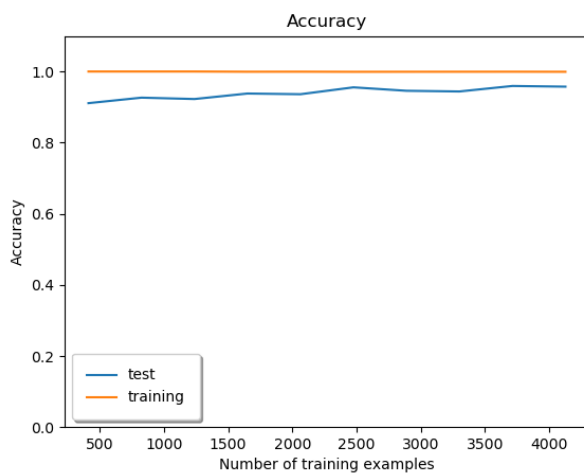
## ID3 με πρόωρο τερματισμό της επέκτασης του δέντρου:

Υπερ-παράμετροι που κληθήκαμε να επιλέξουμε:

1. Πλήθος ιδιοτήτων
2. Ελάχιστο ποσοστό παραδειγμάτων που θα ανήκουν σε μια συγκεκριμένη κατηγορία σε κάθε κόμβο του δέντρου.

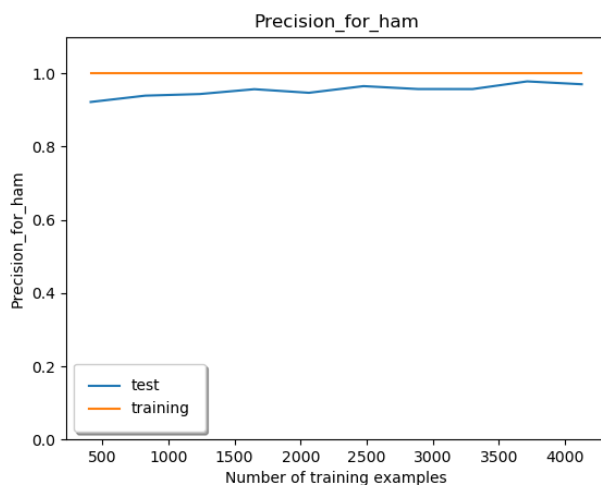
Max uperparametros m: 1500 Max uperparametros l: 1.0

Accuracy:

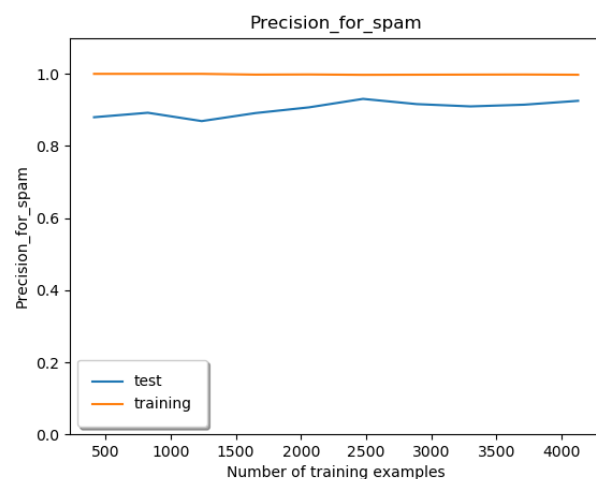


1	x	test	training
2	412	0.9110251450676983	1.0
3	825	0.9264990328820116	1.0
4	1238	0.9226305609284333	1.0
5	1650	0.9381044487427466	0.9993939393939394
6	2063	0.9361702127659575	0.9995152690256908
7	2476	0.9555125725338491	0.9991922455573505
8	2888	0.9458413926499033	0.9993074792243767
9	3301	0.9439071566731141	0.9993941229930324
10	3714	0.9593810444874274	0.9994614970382337
11	4127	0.9574468085106383	0.9992730797189242

Precision:

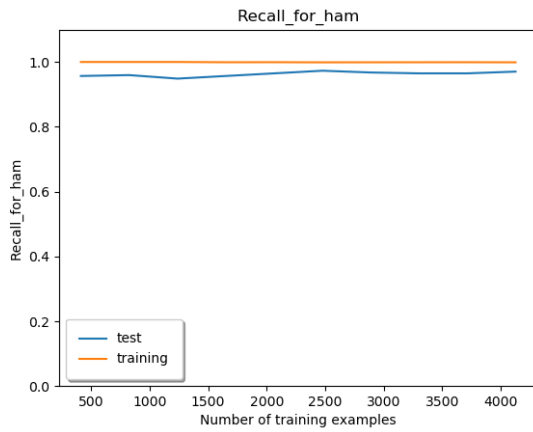


1	x	test	training
2	412	0.921875	1.0
3	825	0.9391534391534392	1.0
4	1238	0.9435483870967742	1.0
5	1650	0.9567567567567568	1.0
6	2063	0.946949602122016	1.0
7	2476	0.9651474530831099	1.0
8	2888	0.9572192513368984	1.0
9	3301	0.9571045576407506	1.0
10	3714	0.9780821917808219	1.0
11	4127	0.9702702702702702	1.0

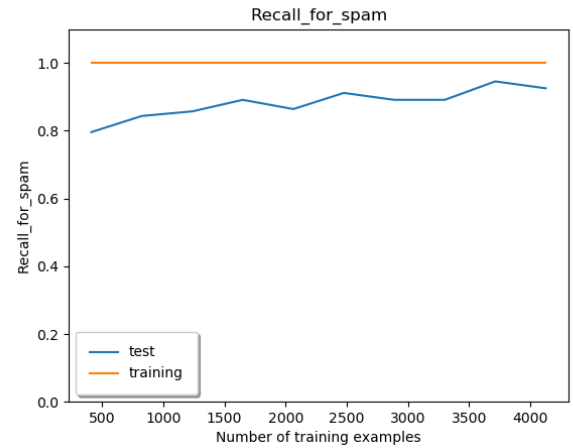


1	x	test	training
2	412	0.8796992481203008	1.0
3	825	0.8920863309352518	1.0
4	1238	0.8689655172413793	1.0
5	1650	0.891156462585034	0.9978586723768736
6	2063	0.9071428571428571	0.9983108108108109
7	2476	0.9305555555555556	0.9972413793103448
8	2888	0.916083916083916	0.9975961538461539
9	3301	0.9097222222222222	0.9979123173277662
10	3714	0.9144736842105263	0.9981498612395929
11	4127	0.9251700680272109	0.9974874371859297

## Recall:

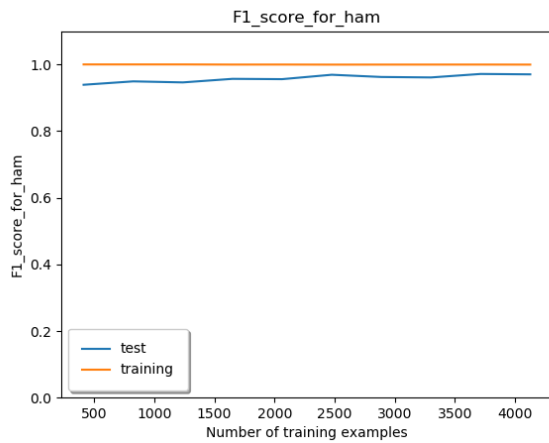


1	x	test	training
2	412	0.9567567567567568	1.0
3	825	0.9594594594594594	1.0
4	1238	0.9486486486486486	1.0
5	1650	0.9567567567567568	0.9991554054054054
6	2063	0.9648648648648649	0.9993206521739131
7	2476	0.972972972972973	0.9988590986879635
8	2888	0.9675675675675676	0.9990281827016521
9	3301	0.9648648648648649	0.9991471215351813
10	3714	0.9648648648648649	0.9992409867172676
11	4127	0.9702702702702702	0.9989782016348774

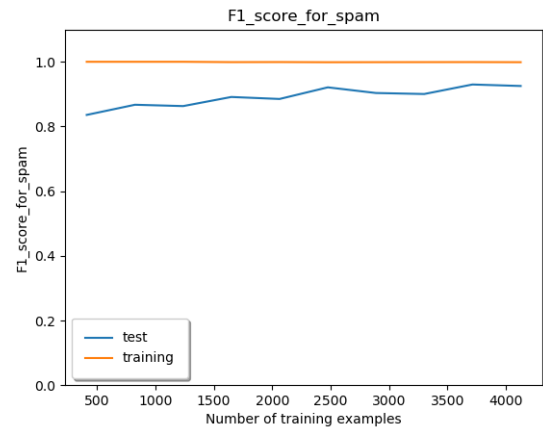


1	x	test	training
2	412	0.7959183673469388	1.0
3	825	0.8435374149659864	1.0
4	1238	0.8571428571428571	1.0
5	1650	0.891156462585034	1.0
6	2063	0.8639455782312925	1.0
7	2476	0.9115646258503401	1.0
8	2888	0.891156462585034	1.0
9	3301	0.891156462585034	1.0
10	3714	0.9455782312925171	1.0
11	4127	0.9251700680272109	1.0

## F1:

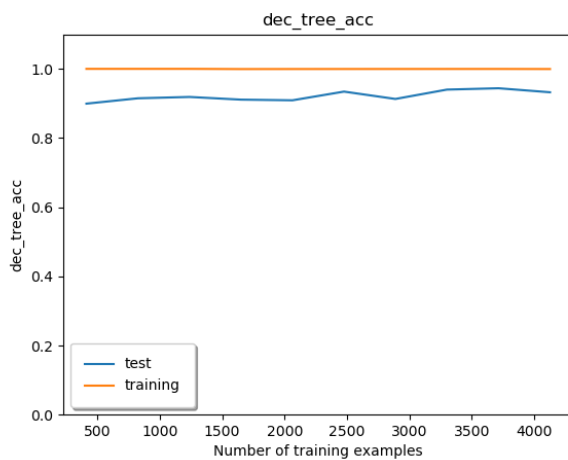


1	x	test	training
2	412	0.9389920424403183	1.0
3	825	0.9491978609625668	1.0
4	1238	0.9460916442048517	1.0
5	1650	0.9567567567567568	0.9995775242923532
6	2063	0.9558232931726909	0.999660210669385
7	2476	0.9690444145356663	0.9994292237442922
8	2888	0.9623655913978495	0.9995138551288284
9	3301	0.9609690444145357	0.9995733788395904
10	3714	0.9714285714285715	0.9996203492786636
11	4127	0.9702702702702702	0.999488839666042



1	x	test	training
2	412	0.8357142857142857	1.0
3	825	0.8671328671328672	1.0
4	1238	0.8630136986301369	1.0
5	1650	0.891156462585034	0.9989281886387995
6	2063	0.8850174216027874	0.9991546914623838
7	2476	0.9209621993127148	0.9986187845303868
8	2888	0.9034482758620689	0.9987966305655837
9	3301	0.9003436426116839	0.9989550679205852
10	3714	0.9297658862876254	0.999074074074074
11	4127	0.9251700680272109	0.9987421383647799

scikit(tree.DecisionTreeClassifier):



1	x	test	training
2	412	0.8994197292069632	1.0
3	825	0.9148936170212766	1.0
4	1238	0.9187620889748549	1.0
5	1650	0.9110251450676983	0.9993939393939394
6	2063	0.9090909090909091	0.9995152690256908
7	2476	0.9342359767891683	0.9995961227786753
8	2888	0.9129593810444874	0.9996537396121884
9	3301	0.9400386847195358	0.9996970614965162
10	3714	0.9439071566731141	0.9997307485191168
11	4127	0.9323017408123792	0.9995153864792827

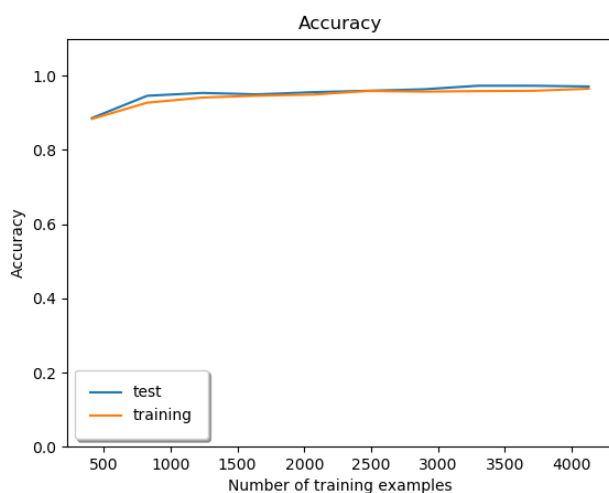
## Λογιστική παλινδρόμηση

Υπερ-παράμετροι που κληθήκαμε να επιλέξουμε:

1. Πλήθος ιδιοτήτων
  2. Learning Rate ( $\eta$ )
  3. Παράμετρος Κανονικοποίησης ( $\lambda$ )
- Θα τρέξουμε τον αλγόριθμο με πλήθος εποχών=10.

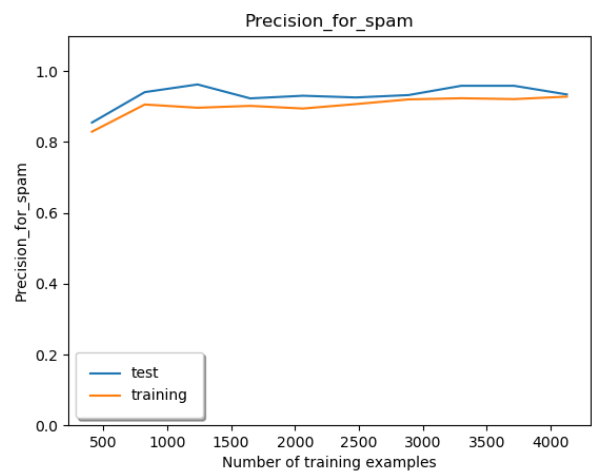
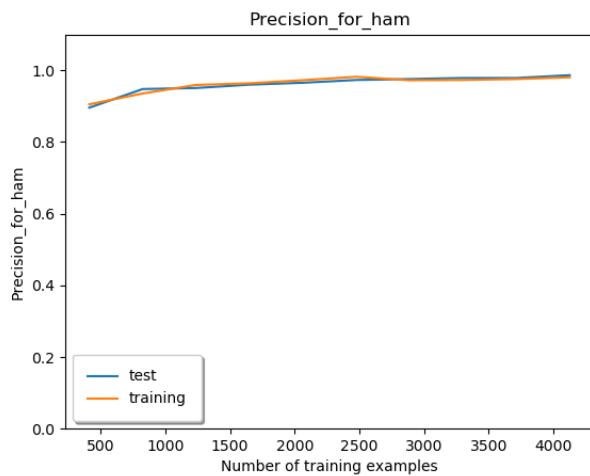
```
Max m: 500  
Max lambda: 0.0001  
Max eta: 0.01
```

Accuracy:



1	x	test	training
2	412	0.8858800773694391	0.883495145631068
3	825	0.9458413926499033	0.9272727272727272
4	1238	0.9535783365570599	0.9410339256865913
5	1650	0.9497098646034816	0.9460606060606060
6	2063	0.9555125725338491	0.9491032476975279
7	2476	0.9593810444874274	0.9588045234248789
8	2888	0.9632495164410058	0.9570637119113573
9	3301	0.9729206963249516	0.9584974250227204
10	3714	0.9729206963249516	0.9593430263866451
11	4127	0.9709864603481625	0.9648655197480009

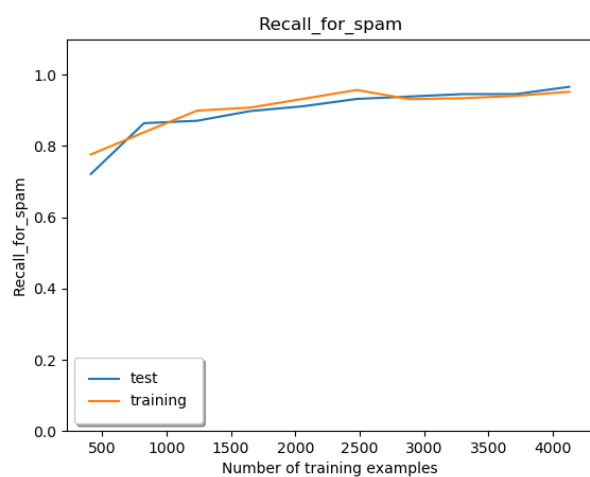
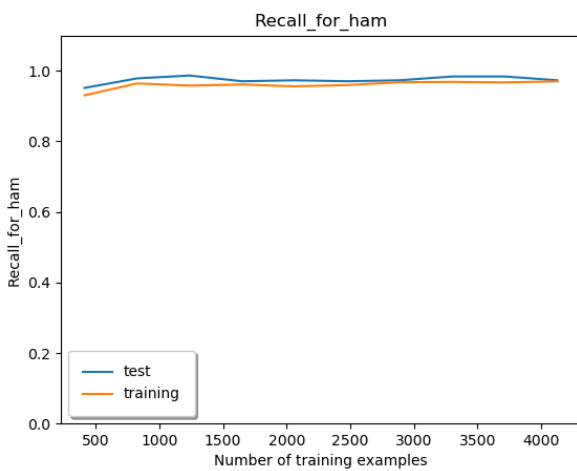
## Precision:



1	x	test	training
2	412	0.8956743002544529	0.9050847457627119
3	825	0.9476439790575916	0.9352159468438538
4	1238	0.9505208333333334	0.9590909090909091
5	1650	0.9598930481283422	0.9635901778154107
6	2063	0.9651474530831099	0.972356599861783
7	2476	0.9728997289972899	0.981903093987157
8	2888	0.975609756097561	0.97216796875
9	3301	0.978494623655914	0.9730077120822622
10	3714	0.978494623655914	0.9754977029096478
11	4127	0.9863013698630136	0.9803786574870912

1	x	test	training
2	412	0.8548387096774194	0.8290598290598291
3	825	0.9407407407407408	0.905829596412556
4	1238	0.9624060150375939	0.8966480446927374
5	1650	0.9230769230769231	0.9019189765458422
6	2063	0.9305555555555556	0.8944805194805194
7	2476	0.9256756756756757	0.9069462647444299
8	2888	0.9324324324324325	0.9202380952380952
9	3301	0.9586206896551724	0.9234746639089969
10	3714	0.9586206896551724	0.9210526315789473
11	4127	0.9342105263157895	0.9279869067103109

## Recall:

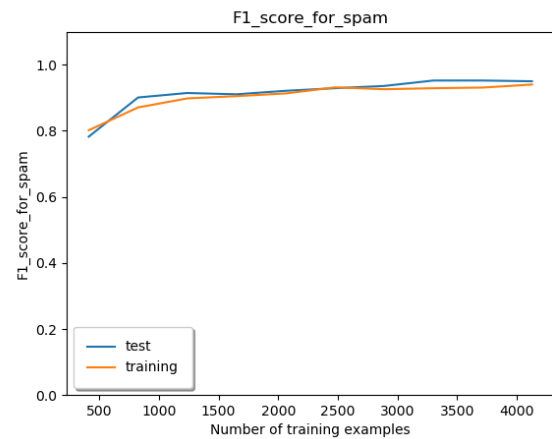
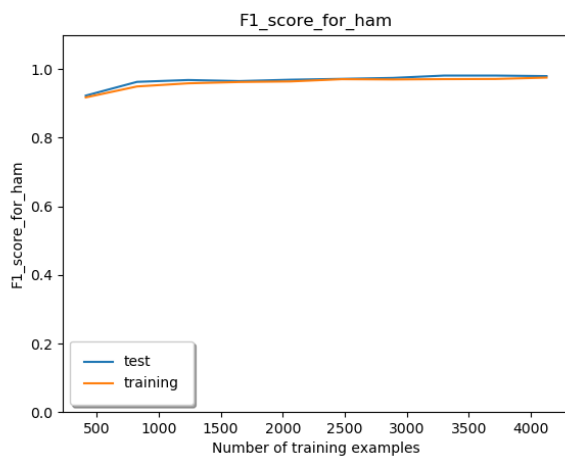


1	x	test	training
2	412	0.9513513513513514	0.9303135888501742
3	825	0.9783783783783784	0.964041095890411
4	1238	0.9864864864864865	0.9580022701475596
5	1650	0.9702702702702702	0.9611486486486487
6	2063	0.972972972972973	0.9558423913043478
7	2476	0.9702702702702702	0.959498003422704
8	2888	0.972972972972973	0.967444120505345
9	3301	0.9837837837837838	0.9684434968017057
10	3714	0.9837837837837838	0.9669829222011386
11	4127	0.972972972972973	0.9700272479564033

1	x	test	training
2	412	0.7210884353741497	0.776
3	825	0.8639455782312925	0.8381742738589212
4	1238	0.8707482993197279	0.8991596638655462
5	1650	0.8979591836734694	0.907725321888412
6	2063	0.9115646258503401	0.9323181049069373
7	2476	0.9319727891156463	0.9571230982019364
8	2888	0.9387755102040817	0.9313253012048193
9	3301	0.9455782312925171	0.9341004184100419
10	3714	0.9455782312925171	0.9406858202038925
11	4127	0.9659863945578231	0.9521410579345088



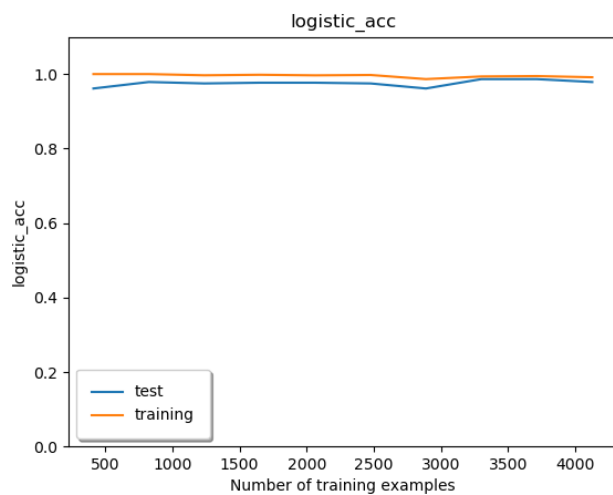
F1:



1	x	test	training
2	412	0.9226736566186107	0.9175257731958762
3	825	0.9627659574468085	0.9494097807757167
4	1238	0.9681697612732096	0.9585462805224304
5	1650	0.9650537634408601	0.962367864693446
6	2063	0.9690444145356663	0.9640287769784173
7	2476	0.9715832205683356	0.9705712637045585
8	2888	0.9742895805142084	0.9698002922552362
9	3301	0.981132075471698	0.9707202393673862
10	3714	0.981132075471698	0.9712216504669334
11	4127	0.979591836734694	0.9751754836500599

1	x	test	training
2	412	0.7822878228782288	0.8016528925619835
3	825	0.900709219858156	0.8706896551724138
4	1238	0.9142857142857143	0.897902097902098
5	1650	0.9103448275862069	0.904812834224599
6	2063	0.9209621993127148	0.9130074565037283
7	2476	0.9288135593220338	0.9313593539703903
8	2888	0.9355932203389831	0.9257485029940119
9	3301	0.952054794520548	0.9287571502860114
10	3714	0.952054794520548	0.9307657038055936
11	4127	0.9498327759197324	0.9399088271860754

scitk(Perceptron):



1	x	test	training
2	412	0.9613152804642167	1.0
3	825	0.9787234042553191	1.0
4	1238	0.9748549323017408	0.9967689822294022
5	1650	0.97678916827853	0.9981818181818182
6	2063	0.97678916827853	0.9966068831798351
7	2476	0.9748549323017408	0.9975767366720517
8	2888	0.9613152804642167	0.9864958448753463
9	3301	0.9864603481624759	0.9936382914268403
10	3714	0.9864603481624759	0.9946149703823371
11	4127	0.9787234042553191	0.9915192633874486