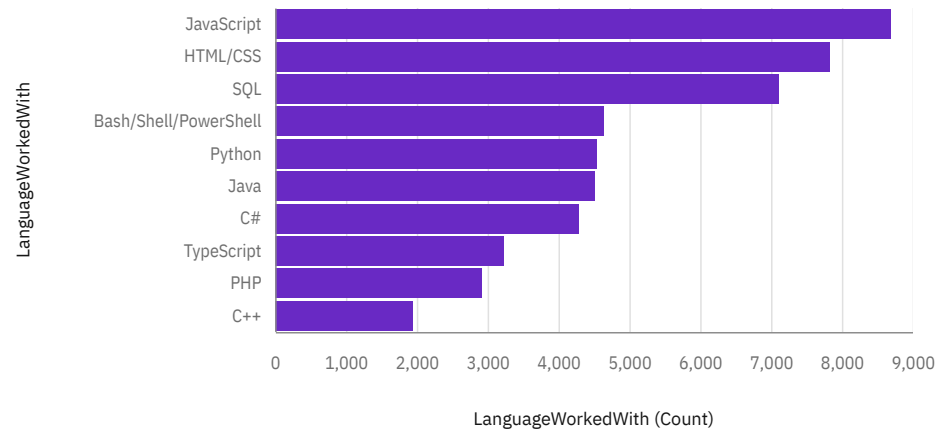


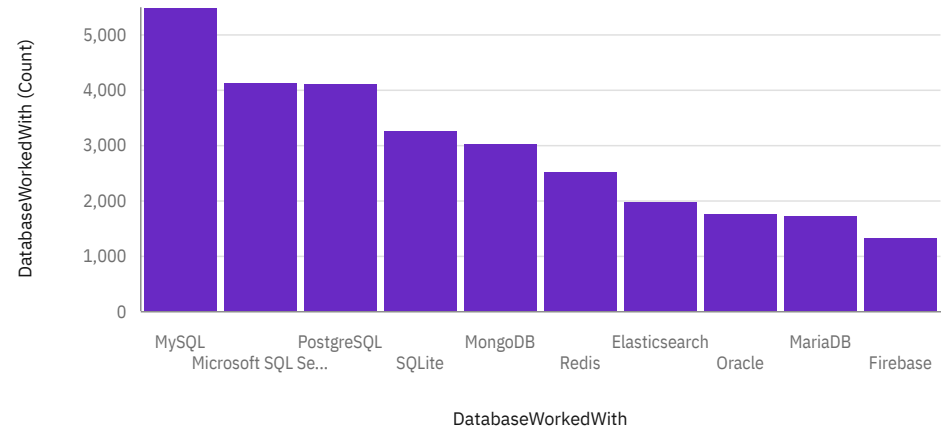
## Current Technology Usage

## Top 10 LanguageWorkedWith

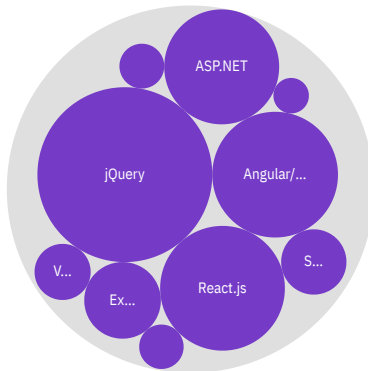


## 1 Top 10 DatabaseWorkedWith

2


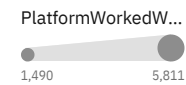


## WebFrameWorkedWith



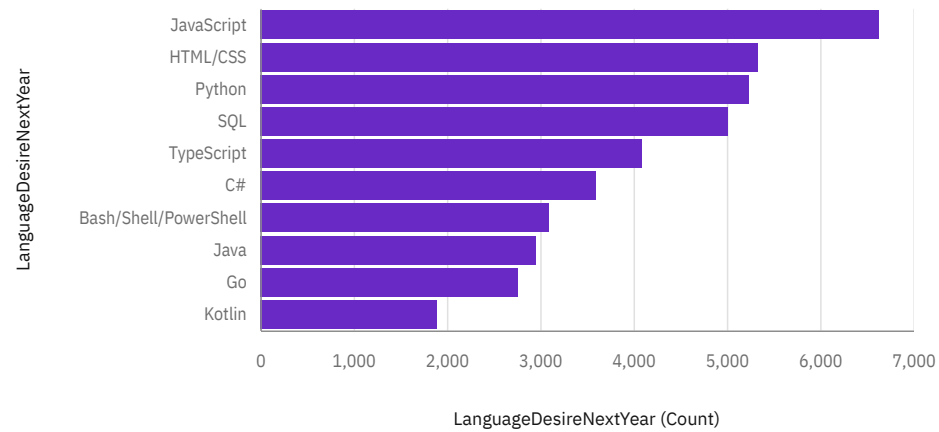
## 3 PlatformWorkedWith

4



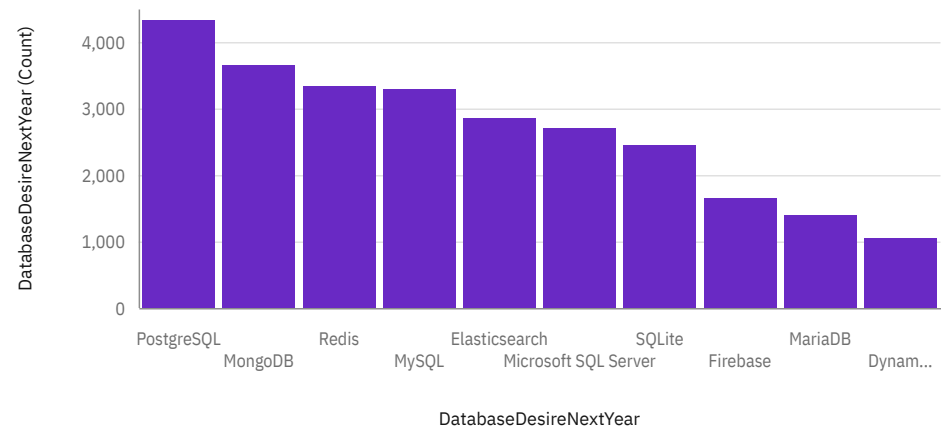
## Future Technology Trend

## LanguageDesireNextYear

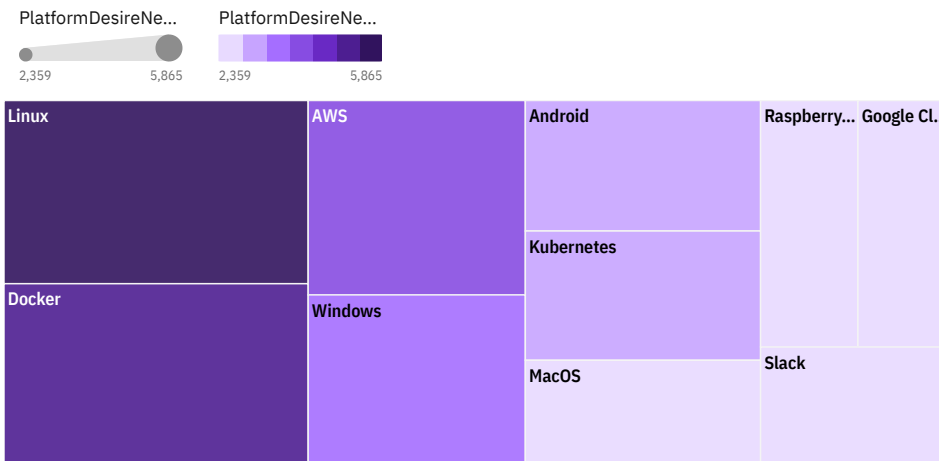


## 5 DatabaseDesireNextYear

6



## PlatformDesireNextYear and PlatformDesireNextYear across PlatformDesireNextYear7

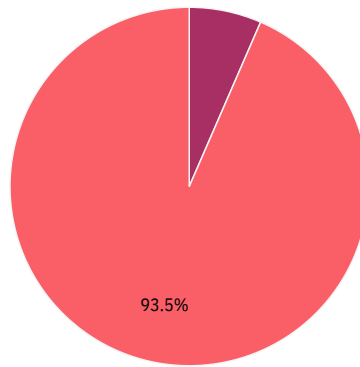


## Demographics

## Respondents Classified by Gender

Gender

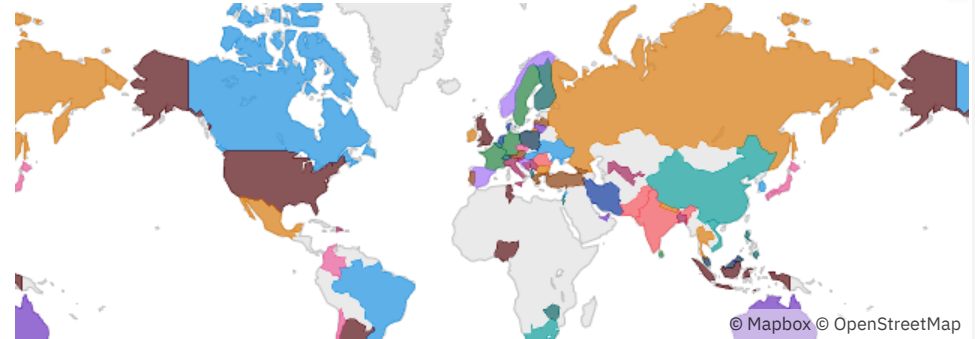
Woman Man



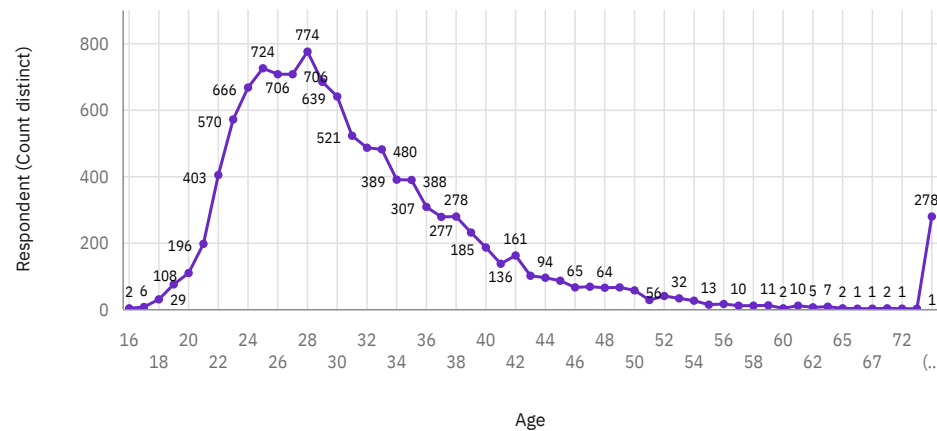
## Respondent by Country

Respondent

16 17 19 24 49 50 53 57 62 67 68 86 87  
 92 109 111 114 117 118 119 140 144 163 174 176 188  
 201 211 213 217 219 224 241 246 254 259 268 279 304  
 305 310 326 330 332 351 373 374 383 388 400 401 402



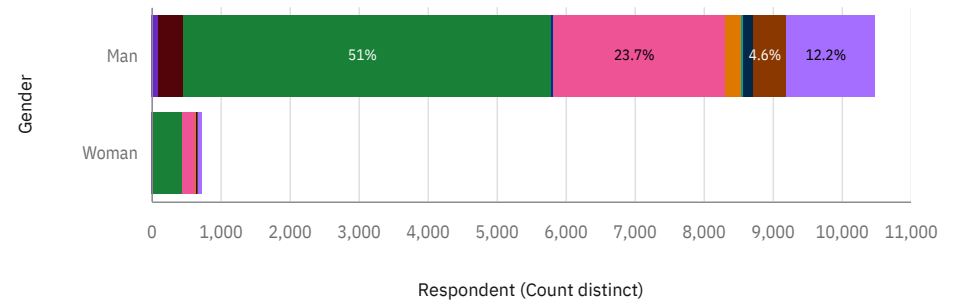
## Respondent by Age



## 10 Respondent Count by Gender, classified by Formal Education Level

EdLevel

(no value) Associate degree Bachelor's degree (BA, BS, B.Eng....  
 I never completed any formal edu... Master's degree (MA, MS, M.Eng.,... Other doctoral degree (Ph.D, Ed.D...  
 Primary/elementary school Professional degree (JD, MD, etc.) Secondary school (e.g. American ...  
 Some college/university study wit...



**Filter(s) applied to the visualization(s):****Widget 1**

LanguageWorkedWith Top 10

**Widget 2**

DatabaseWorkedWith Top 10

**Widget 3**

WebFrameWorkedWith Top 10

**Widget 4**

PlatformWorkedWith Top 10

**Widget 5**

LanguageDesireNextYear Top 10

**Widget 6**

DatabaseDesireNextYear Top 10

**Widget 7**

PlatformDesireNextYear Top 10

**Widget 8**

Gender Includes: Man, Woman

**Widget 9**

Gender Includes: Man, Woman

**Widget 10**

Gender Includes: Man, Woman

**Widget 11**

Gender Includes: Man, Woman