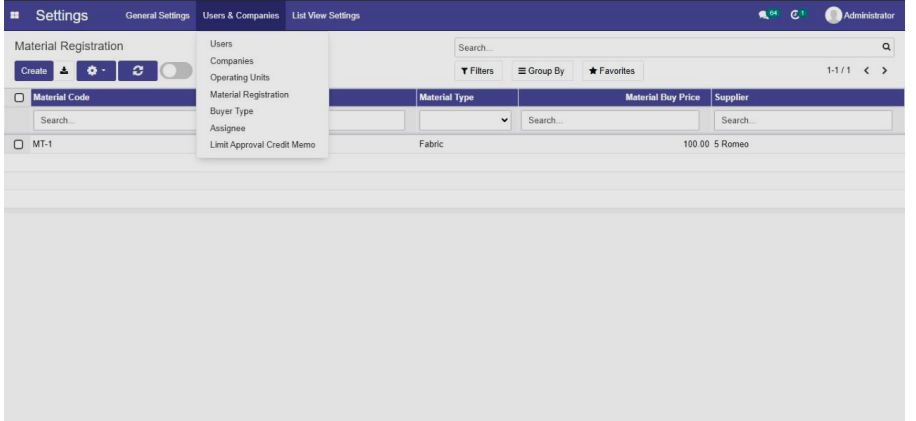
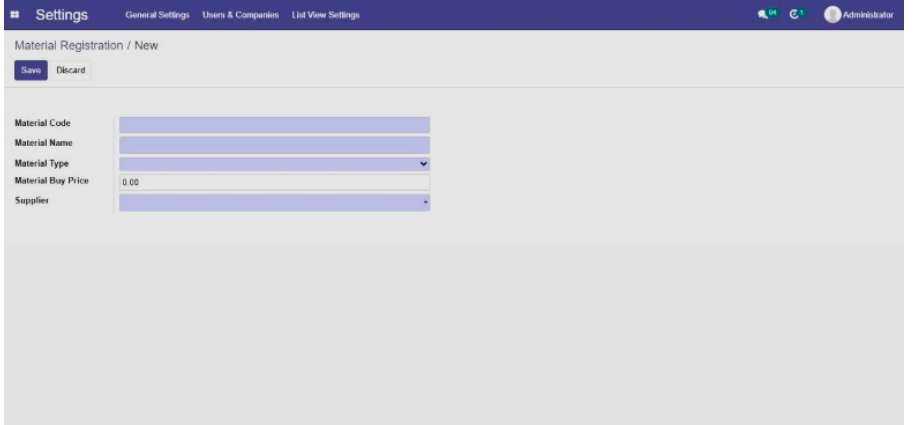
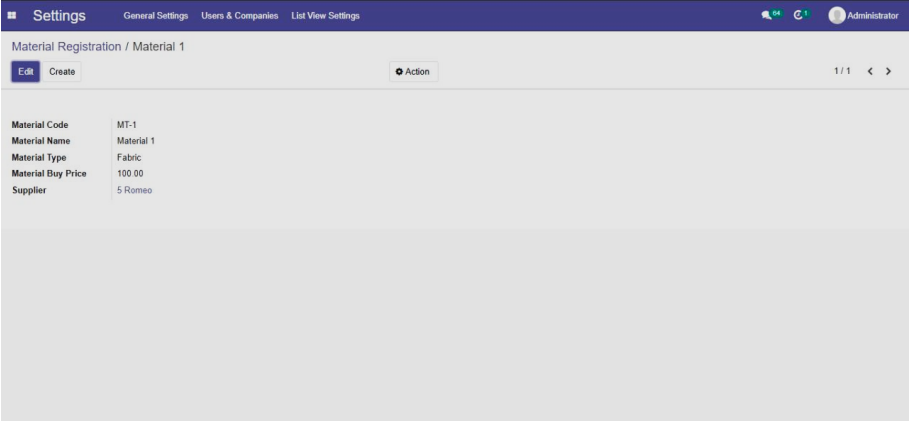
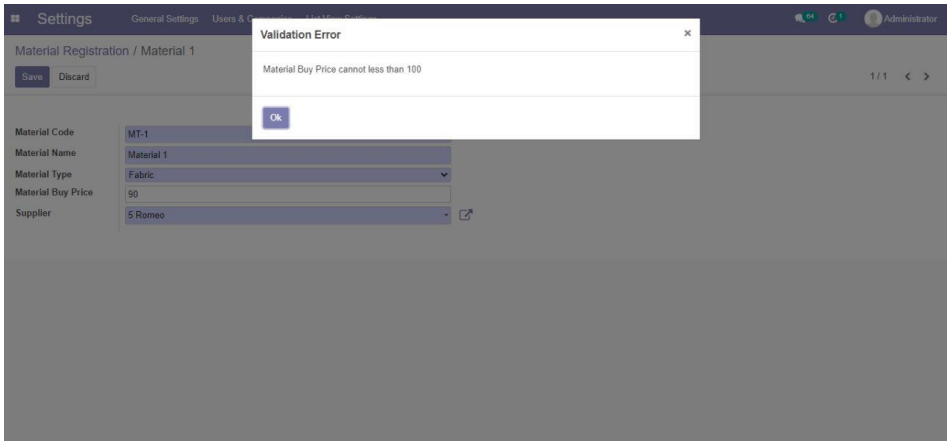
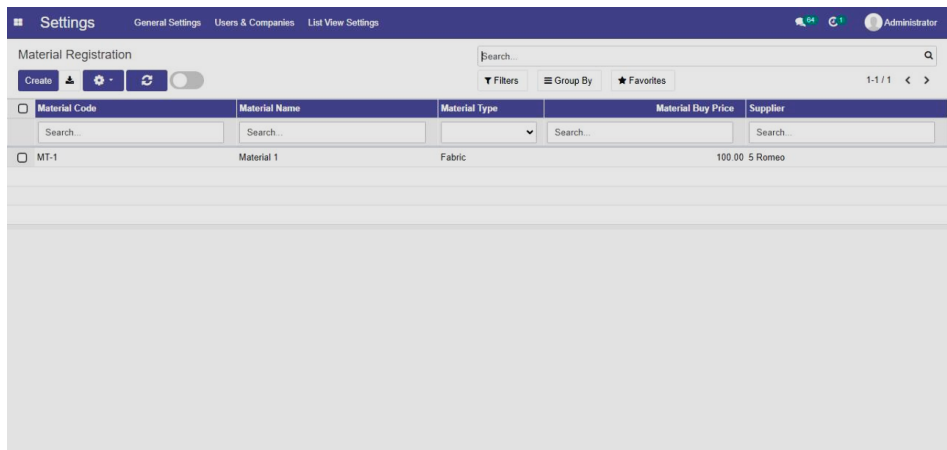


UnitTesting

“Material Registration”

No	Keterangan	Screenshoot Software
1	Menu berada di setting -> user & companies -> Material Registration	
2	Tampilan Form saat create 'Material Registration'	
3	Tampilan form setelah mengisi field yang ada dan di save	

4	Tampilan form jika mengisi field material buy price < 100, maka akan muncul pop up validasi “Material Buy Price cannot less than 100”	 <p>The screenshot shows a web application interface for 'Material Registration'. The form contains fields for 'Material Code' (MT-1), 'Material Name' (Material 1), 'Material Type' (Fabric), 'Material Buy Price' (90), and 'Supplier' (S Romeo). A modal dialog titled 'Validation Error' is displayed in the center, with the message 'Material Buy Price cannot less than 100' and an 'Ok' button. The background form is dimmed.</p>										
5	Tampilan Tree “Material Registration” dengan satu data yang baru di create di form	 <p>The screenshot shows the 'Material Registration' list view. It features a table with columns: Material Code, Material Name, Material Type, Material Buy Price, and Supplier. A single entry is listed: MT-1, Material 1, Fabric, 100.00, S Romeo. The interface includes search bars, filters, and a 'Create' button at the top.</p> <table><tr><th>Material Code</th><th>Material Name</th><th>Material Type</th><th>Material Buy Price</th><th>Supplier</th></tr><tr><td>MT-1</td><td>Material 1</td><td>Fabric</td><td>100.00</td><td>S Romeo</td></tr></table>	Material Code	Material Name	Material Type	Material Buy Price	Supplier	MT-1	Material 1	Fabric	100.00	S Romeo
Material Code	Material Name	Material Type	Material Buy Price	Supplier								
MT-1	Material 1	Fabric	100.00	S Romeo								