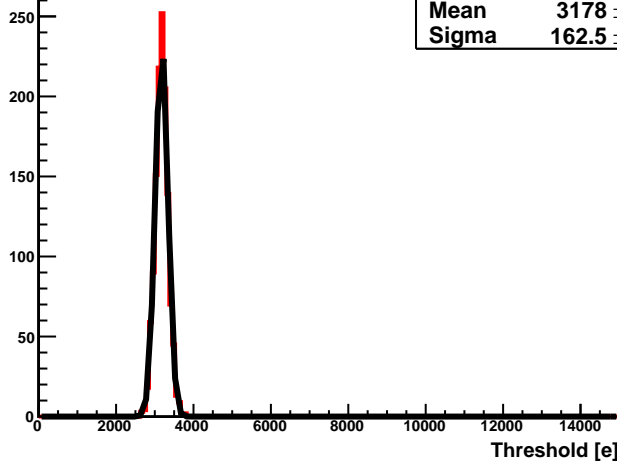


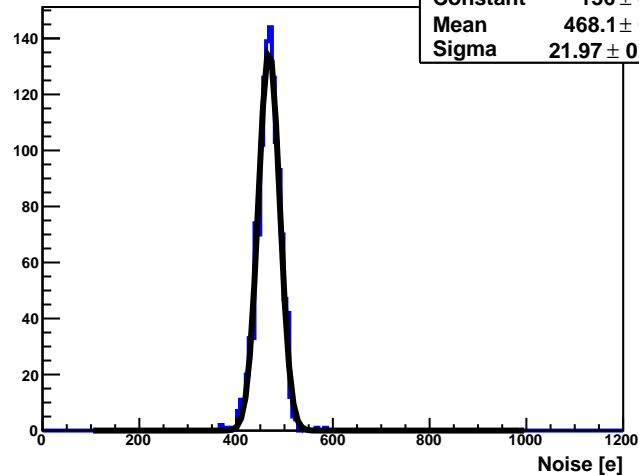
Mean distribution

| | |
|------------------------|-----------------|
| $\chi^2 / \text{n df}$ | 14.74 / 13 |
| Constant | 233 ± 8.3 |
| Mean | 3178 ± 4.6 |
| Sigma | 162.5 ± 3.6 |

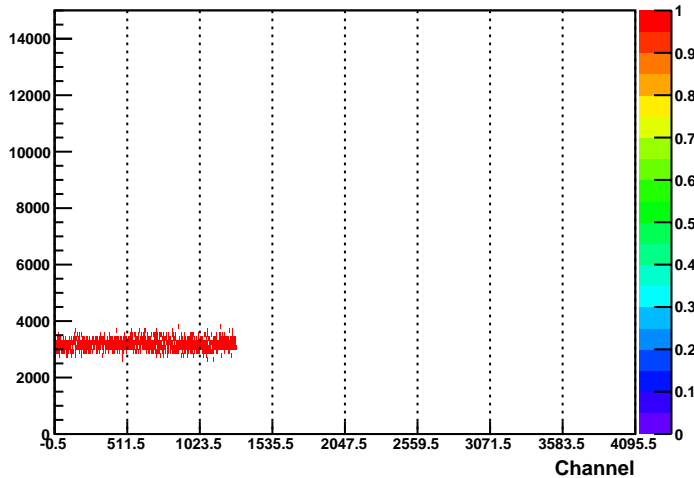


RMS distribution

| | |
|------------------------|------------------|
| $\chi^2 / \text{n df}$ | 34.97 / 25 |
| Constant | 136 ± 4.9 |
| Mean | 468.1 ± 0.6 |
| Sigma | 21.97 ± 0.49 |



Mean distribution



RMS distribution

