

Filter by Before 5G / After 5G

Filter by Months

Filter by Cities

Avg REVENUE

10.431

Chg % Before 5g vs
After 5g

Avg ARPU

56 %

Chg % Before 5g vs
After 5g

Monthly Active
Users

4.2

Chg % Before 5g vs
After 5g

Monthly
unsubscribed
Users

4.2

Chg % Before 5g vs
After 5g

Split by City

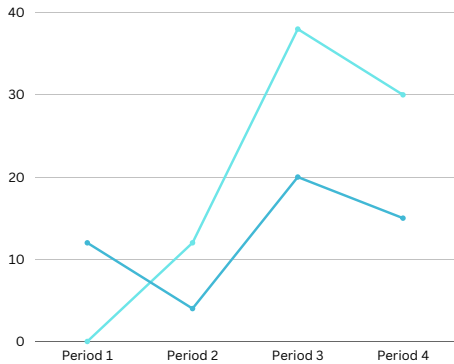
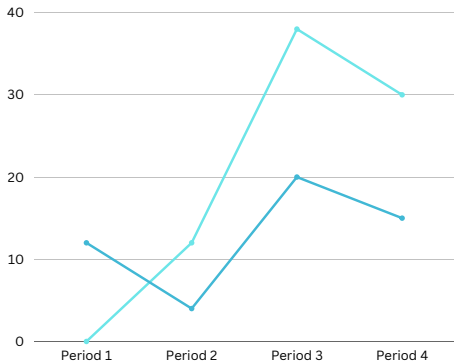
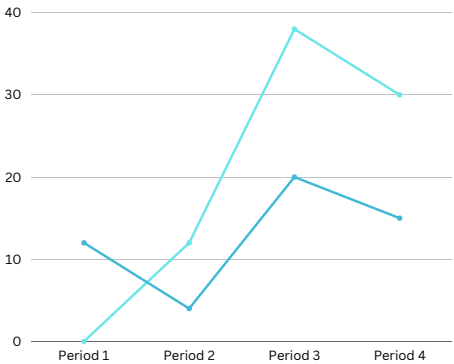
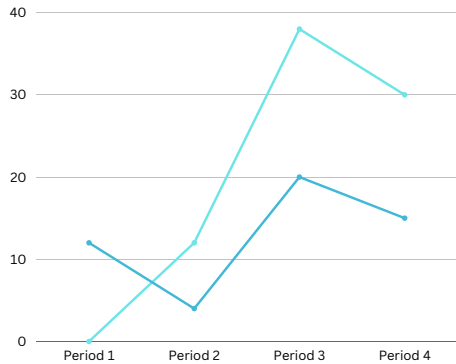
CI TY	Bef ore 5G	Aft er 5g	C hg %

CI TY	Bef ore 5G	Aft er 5g	C hg %

CI TY	Bef ore 5G	Aft er 5g	C hg %

CI TY	Bef ore 5G	Aft er 5g	C hg %

Monthly Trend (Before 5g vs
After 5G)



Filter by Before 5G /
After 5G

Filter by Months

Filter by Cities

Market Share over months for all companies

Top Plans by Revenue