

Employees Analytical Summary

Hire Date :



All



City :



All



Department :



All



22.21K

Total Employees

1515

Active

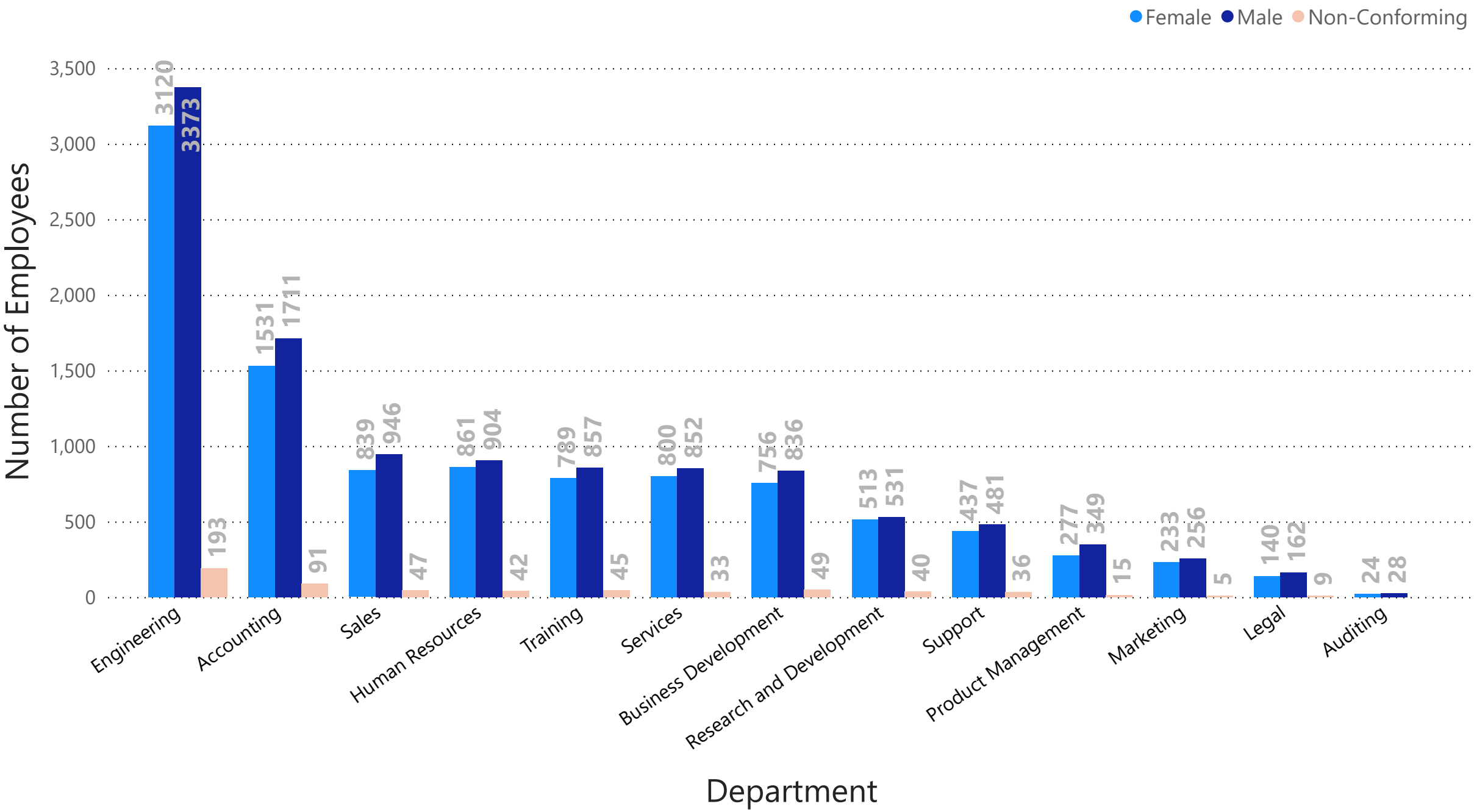
2414

Inactive

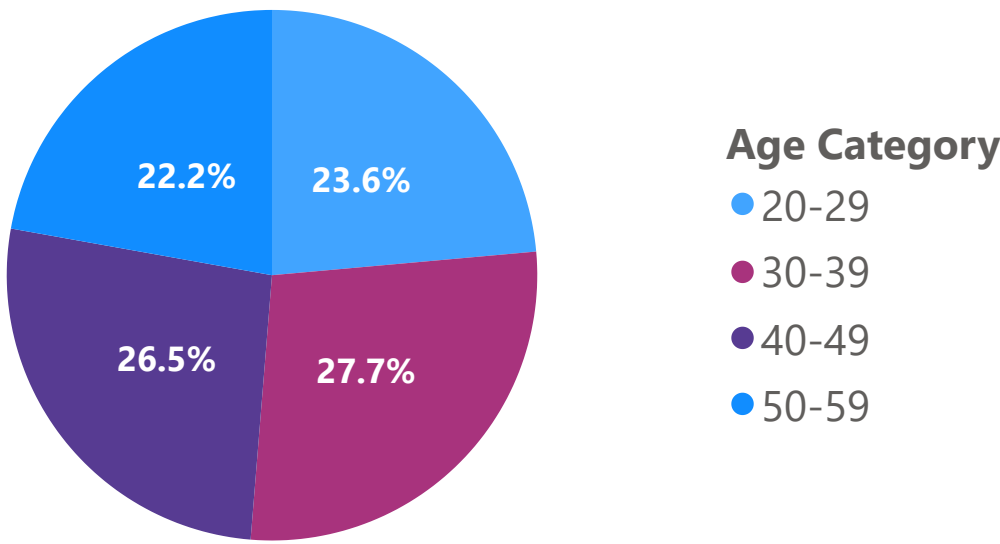
18282

Undetermined


Employees by Department



Employees by Location



Employees by State



Active Working Period

Full Name	Gender	Job Title	Hire Date	Term Date	by Year	by Month
Catlin Lalley	Female	Trainer III	03 October 2020	Tuesday, October 29, 2041	21	252
Hilly Jeskin	Female	Service Manager	02 July 2020	Sunday, February 17, 2041	21	247
Rafferty Stephens	Non-Conforming	Software Engineer I	15 October 2020	Tuesday, February 12, 2041	21	244
Dollie Nehls	Male	Trainer I	23 September 2019	Sunday, September 23, 2040	21	252
Maryann Mayoral	Female	VP Quality Control	14 August 2019	Friday, August 24, 2040	21	252
Rooney Beamand	Female	Cost Accountant	02 August 2019	Tuesday, August 21, 2040	21	252
Earvin Sumnall	Female	Solutions Engineer Manager	05 December 2019	Wednesday, June 27, 2040	21	246
Kathy Bee	Female	Recruiter	15 October 2020	Saturday, April 14, 2040	20	234
Rakel Rogeron	Male	Human Resources Analyst	05 April 2020	Friday, April 06, 2040	20	240
Fields Dailey	Female	Customer Success Manager	19 December 2019	Friday, January 13, 2040	21	241
Albrecht Patsall	Male	Tax Accountant	06 August 2020	Saturday, January 07, 2040	20	233