

Lembar Tugas Mobile Programming I

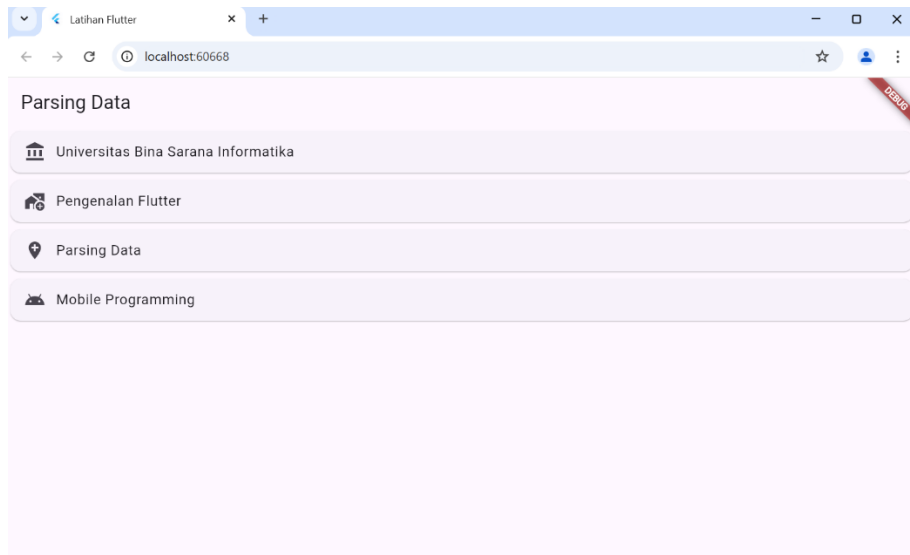
Nama : Nur Fajriani Absri

Kelas : 19.4A.05

Nim : 19230087

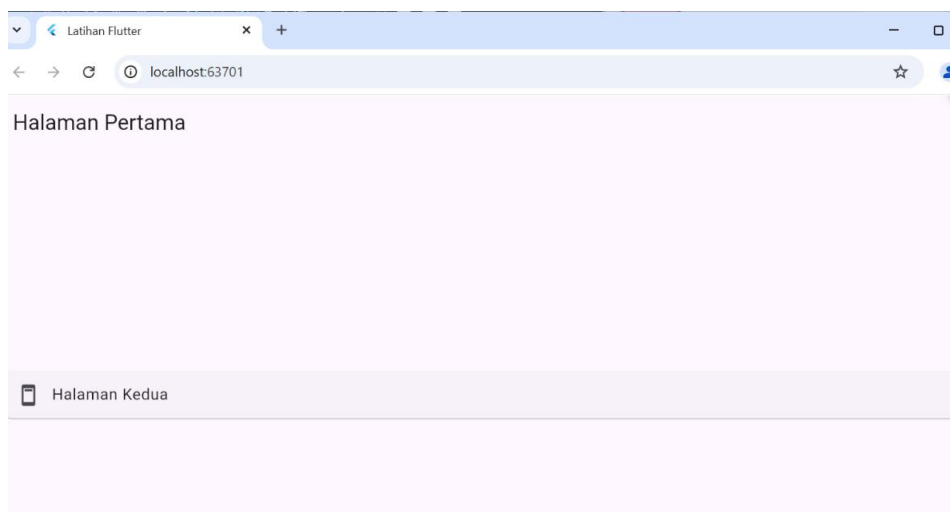
Pertemuan 5

1. Parsing.dart

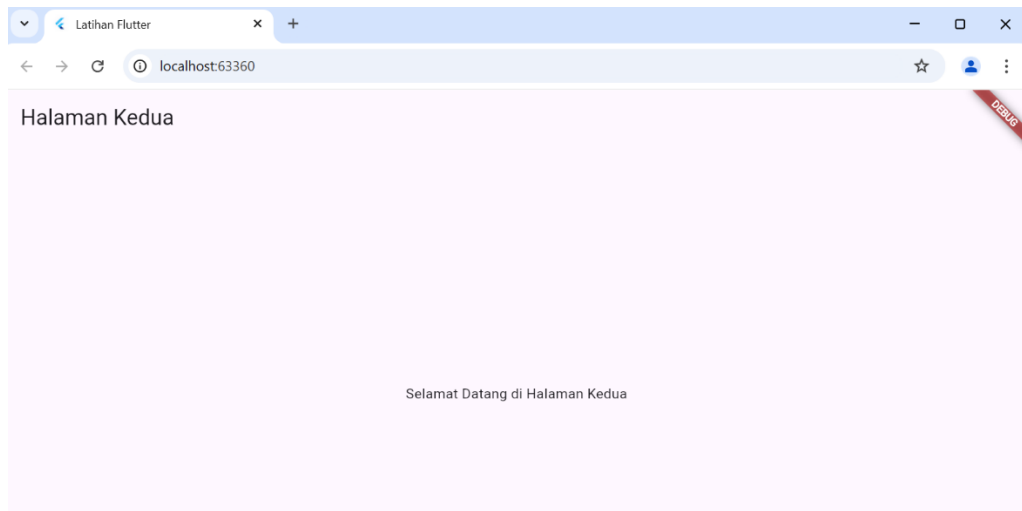


2. Navigasi berpindah halaman

a. Halaman_pertama.dart



b. Halaman_kedua.dart

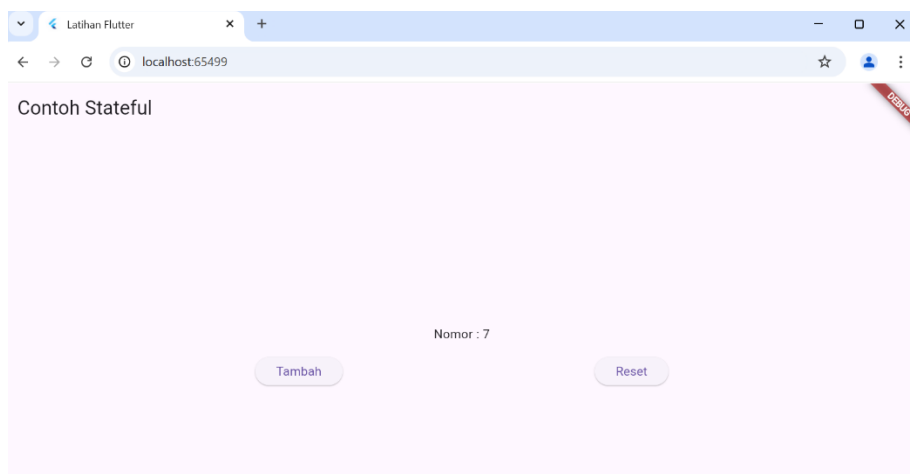


PERTEMUAN 6

1. Contoh Stateless



2. Contoh Stateful



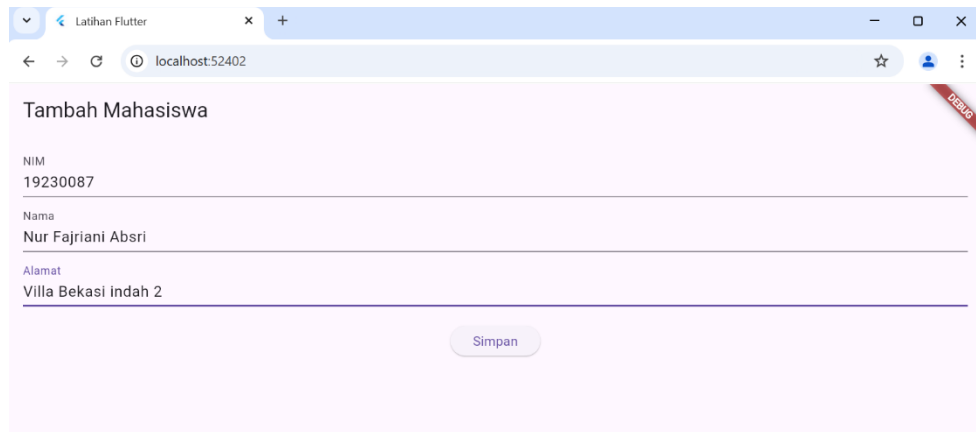
PERTEMUAN 7

1. Mahasiswa form

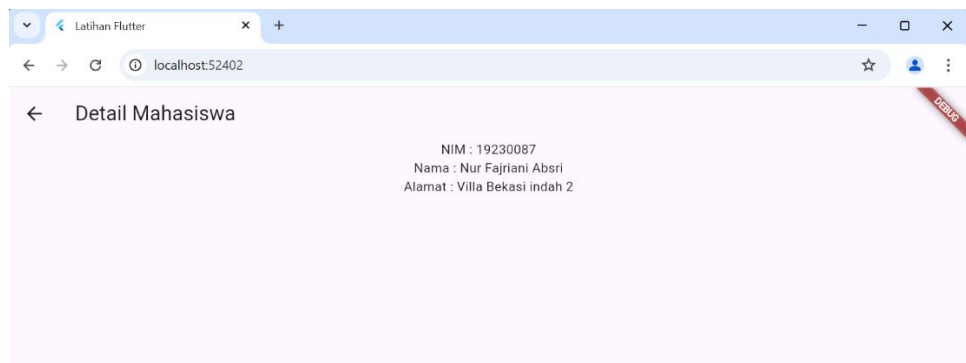


The screenshot shows a web browser window with the title 'Latihan Flutter' and the address bar displaying 'localhost:51865'. The page has a light pink background and a title 'Tambah Mahasiswa' at the top. Below the title are three input fields labeled 'NIM', 'Nama', and 'Alamat'. A 'Simpan' button is located at the bottom right of the form. A red 'DEBUG' banner is visible in the top right corner.

2. Mahasiswa detail



This screenshot shows the same 'Tambah Mahasiswa' form as above, but with data entered into the fields. The 'NIM' field contains '19230087', the 'Nama' field contains 'Nur Fajriani Absri', and the 'Alamat' field contains 'Villa Bekasi indah 2'. The 'Simpan' button remains at the bottom right. The browser address bar shows 'localhost:52402'. A red 'DEBUG' banner is visible in the top right corner.



The screenshot shows a web browser window with the title 'Latihan Flutter' and the address bar displaying 'localhost:52402'. The page has a light pink background and a title 'Detail Mahasiswa' at the top, preceded by a back arrow. Below the title, the student's details are displayed: 'NIM : 19230087', 'Nama : Nur Fajriani Absri', and 'Alamat : Villa Bekasi indah 2'. A red 'DEBUG' banner is visible in the top right corner.

3. Tugas form mata kuliah

The image displays two screenshots of a web application running on a browser at localhost:53119. The browser tab is labeled 'Latihan Flutter'.

The first screenshot shows a form titled 'Tambah Mata Kuliah' (Add Course). The form has three input fields: 'Mata Kuliah' (Course Name) with the value 'mobile programming 1', 'SKS' (Credits) with the value '3', and 'Semester' with the value '4'. A 'Simpan' (Save) button is located at the bottom right of the form. A red 'DEBUG' banner is visible in the top right corner.

The second screenshot shows a page titled 'Detail Mata Kuliah' (Course Details). It displays the entered information: 'Mata Kuliah : mobile programming 1', 'SKS : 3', and 'Semester : 4'. A red 'DEBUG' banner is also present in the top right corner.