

Transaction Report Dashboard

category

payment_method

Pilih rentang tanggal

Revenue

Rp8,69 M

Customer

4,0 rb

Profit

Rp2,03 M

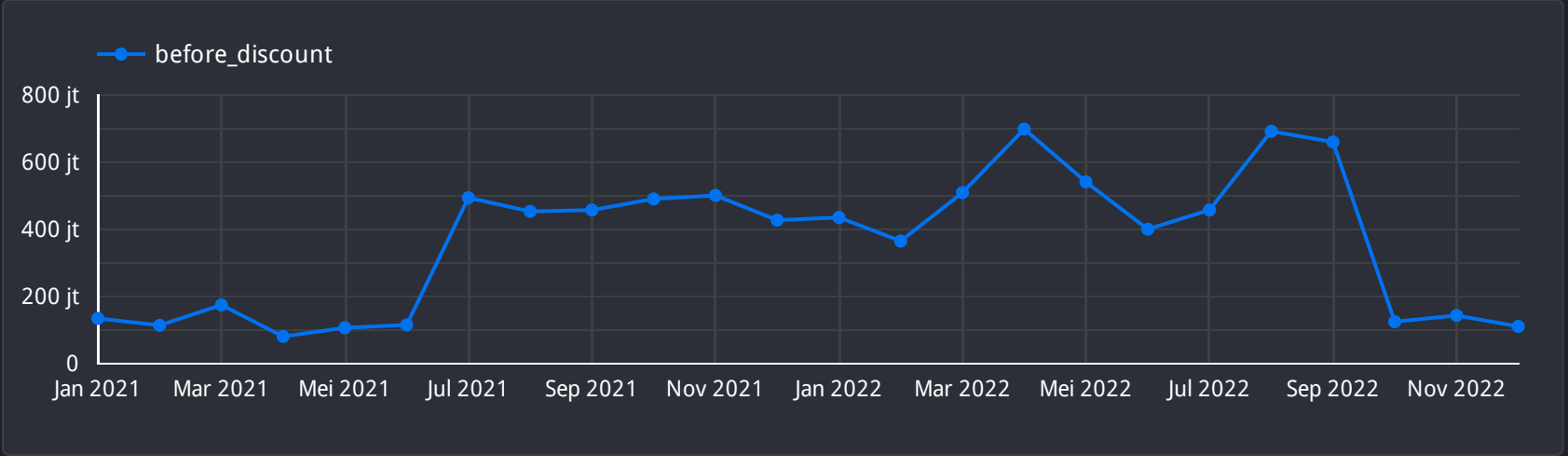
Discount

Rp33,83 jt

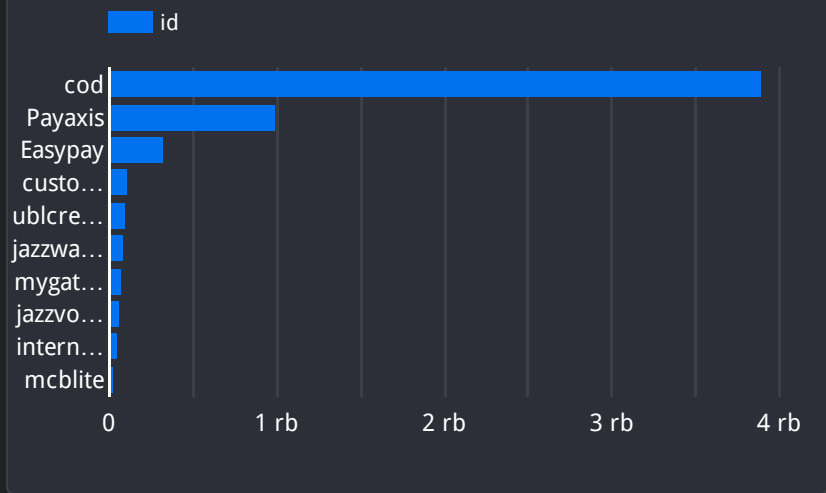
Quantity

13,6 rb

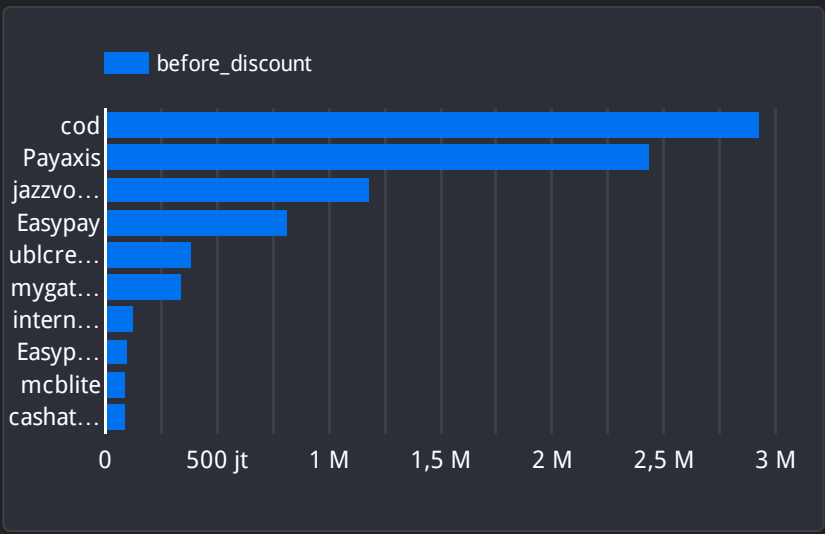
Revenue Trend



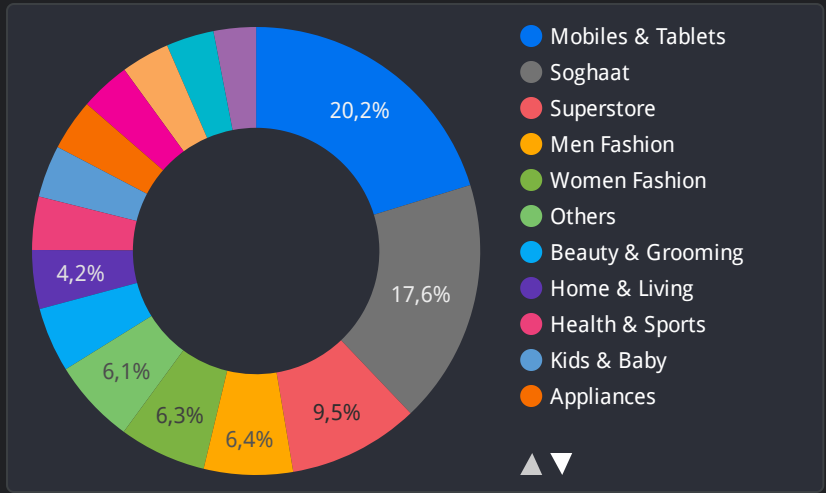
Payment Method Usage



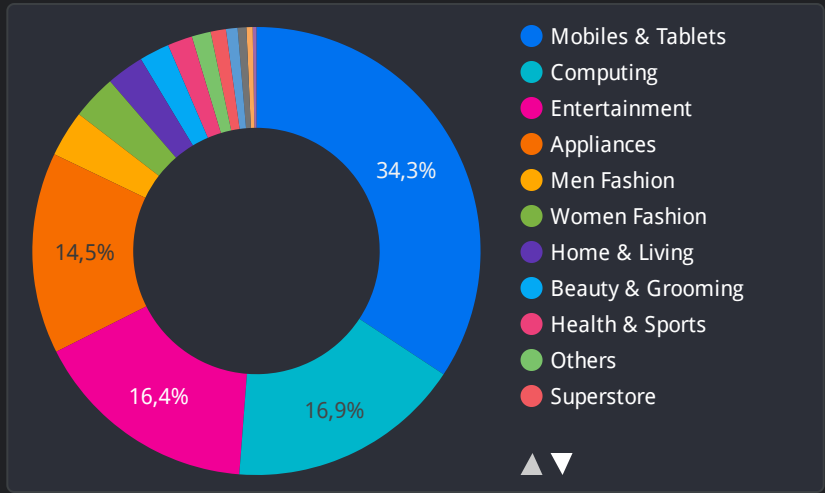
Value per Payment



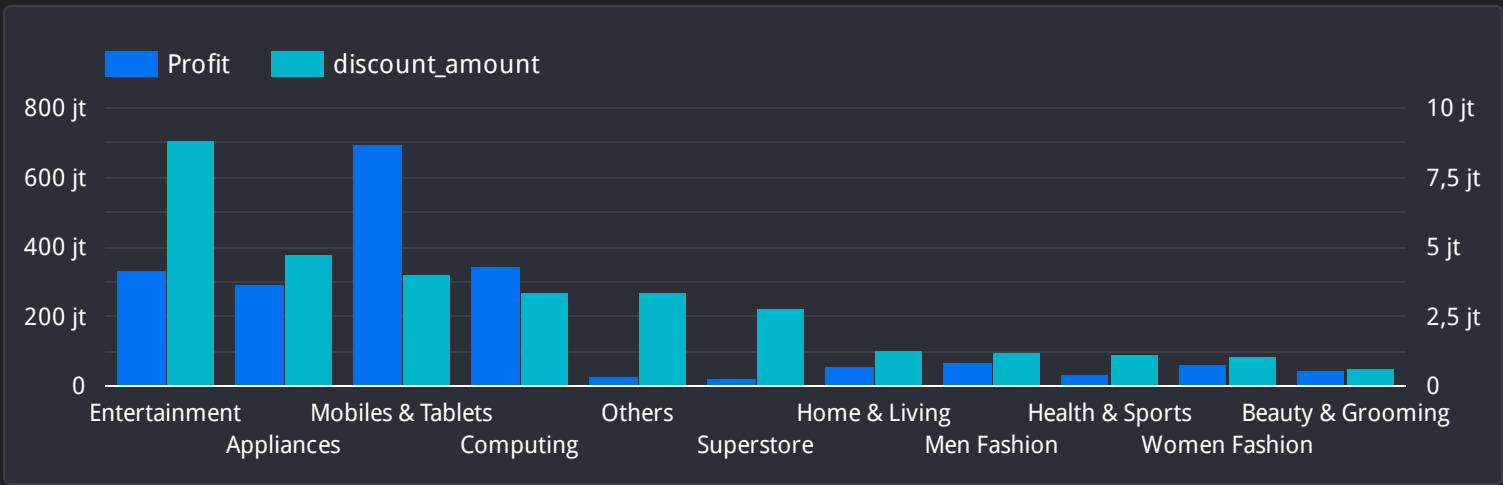
Quantity per Category



Profit per Category



Profit vs Discount



Product Summary

	category	sku_name	before_discount	qty_ord...	discount_a...	Profit
1.	Entertainment	PS4_Slim-500GB	21.594.038	11	3.450.898	7.158.360
2.	Others	RB_Dettol Germ ...	6.620.700	250	2.673.855	1.957.500
3.	Entertainment	Changhong Ruba...	7.482.000	1	2.065.344	2.319.420
4.	Superstore	Honda_BikeCD7...	14.732.000	4	1.657.350	2.209.800
5.	Appliances	dawlance_Invert...	3.593.680	1	1.455.440	539.052
6.	Computing	lenovo_80J2021...	42.314.190	16	1.292.211	6.348.448
1 - 100 / 3202						< >

Customer Summary

	customer_id	before_dis...	qty_ord...	discount_amount	Profit
1.	C713589L	14.053.922	202	2.610.000	4.061.682
2.	C551551L	9.859.710	5	2.464.927	3.253.800
3.	C685596L	7.482.000	1	2.065.344	2.319.420
4.	C830683L	3.593.680	1	1.455.440	539.052
5.	C822265L	34.872.210	11	1.248.263	8.997.656
6.	C191766L	6.717.270	23	1.059.172	1.949.496
1 - 100 / 3998					< >