


NAME: NUR SHAFIKAH BINTI ABDULLAH
MATRIC NUMBER: UI230502198
LECTURER: DR. HADI NAGHAVIPOUR
ASSIGNMENT: POWER BI DASHBOARD

Executive Summary: Finance Report

Sum of Profit and Sum of Year

Sum of Profit Sum of Year

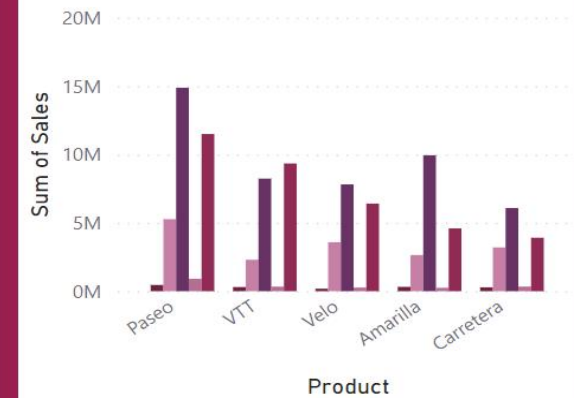


Sum of Sales and Sum of Profit by Country



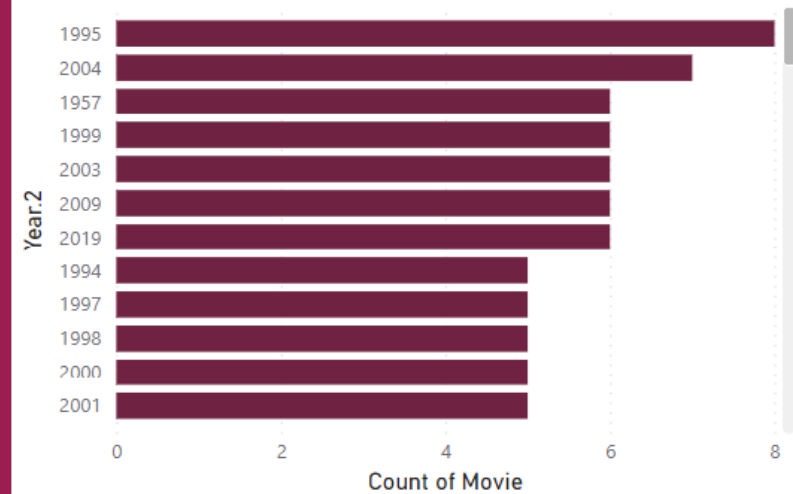
Sum of Sales by Product and Segment

Segment Channel P... Enterprise Govern...

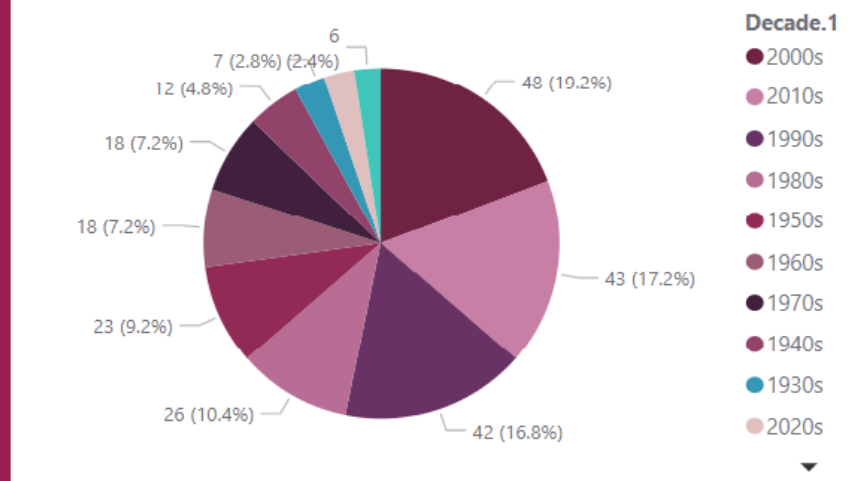


| Movie | Sum of Rank | Sum of Rating |
|---|--------------|-----------------|
| The Shawshank Redemption | 1 | 9.20 |
| The Godfather | 2 | 9.20 |
| The Dark Knight | 3 | 9.00 |
| The Godfather Part II | 4 | 9.00 |
| 12 Angry Men | 5 | 9.00 |
| Schindler's List | 6 | 8.90 |
| The Lord of the Rings: The Return of the King | 7 | 8.90 |
| Pulp Fiction | 8 | 8.80 |
| The Lord of the Rings: The Fellowship of the Ring | 9 | 8.80 |
| The Good, the Bad and the Ugly | 10 | 8.80 |
| Forrest Gump | 11 | 8.80 |
| Spider-Man: Across the Spider-Verse | 12 | 8.80 |
| Fight Club | 13 | 8.70 |
| The Lord of the Rings: The Two Towers | 14 | 8.70 |
| Total | 31375 | 2,063.70 |

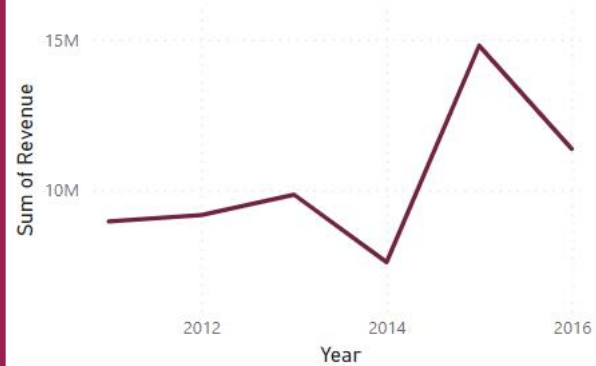
Count of Movie by Year.2



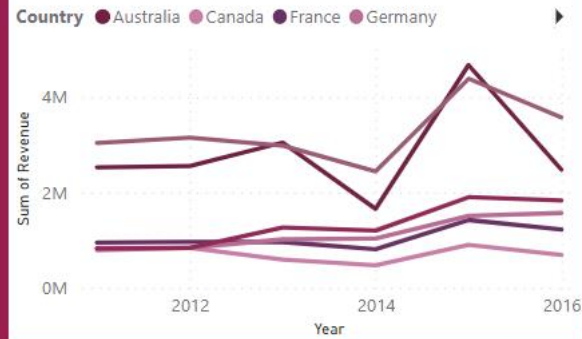
Count of Movie by Decade.1



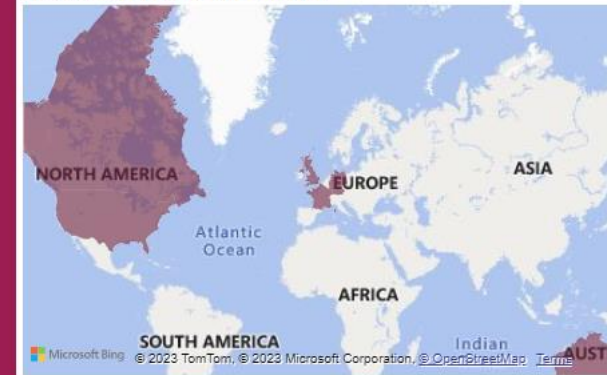
Sum of Revenue by Year



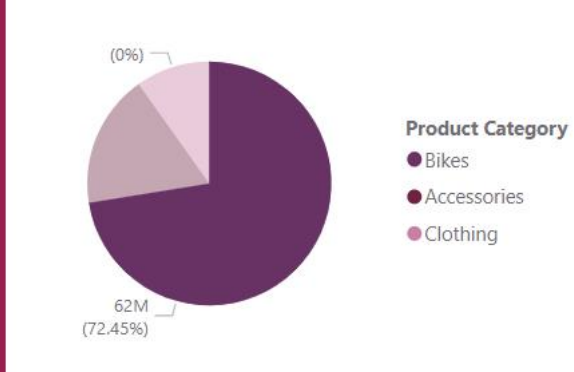
Sum of Revenue and Sum of Year by Year and Country



Sum of Revenue by Country



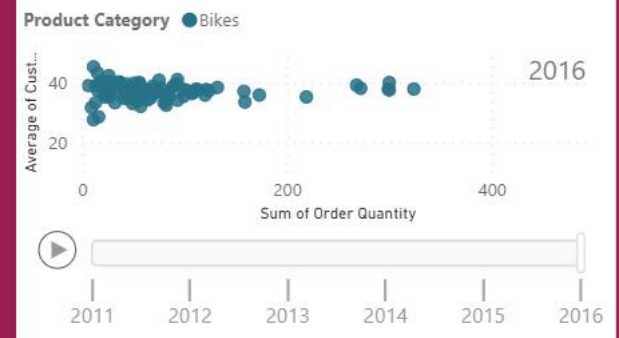
Sum of Revenue by Product Category



Sum of Revenue by Year, Sub Category and Product Category



Sum of Order Quantity and Average of Customer Age by Product, Product Category and Year

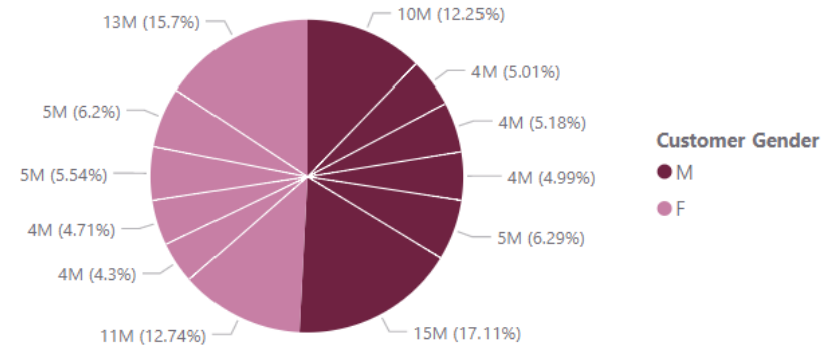


Year

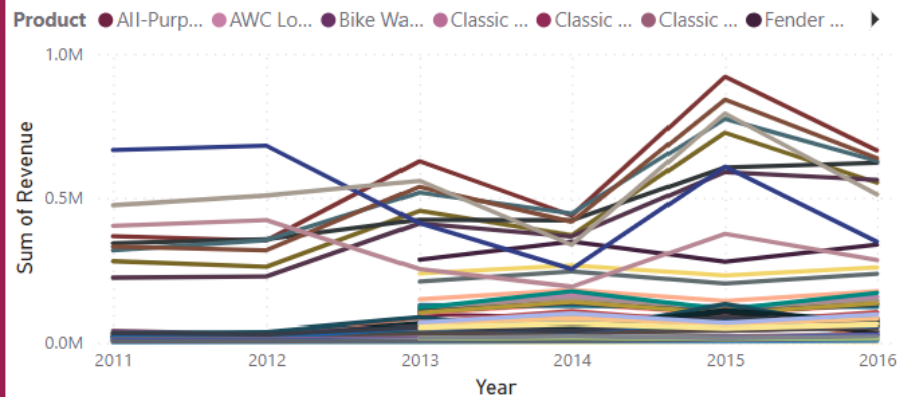
Sum of Order Quantity by Product Category and Sub Category



Sum of Revenue by Customer Gender and Country



Sum of Revenue by Year and Product



Sub Category

- ☐ Bike Racks
- ☐ Bike Stands
- ☐ Bottles and Cages
- ☐ Caps
- ☐ Cleaners
- ☐ Fenders
- ☐ Gloves
- ☐ Helmets
- ☐ Hydration Packs
- ☐ Jerseys
- ☐ Mountain Bikes