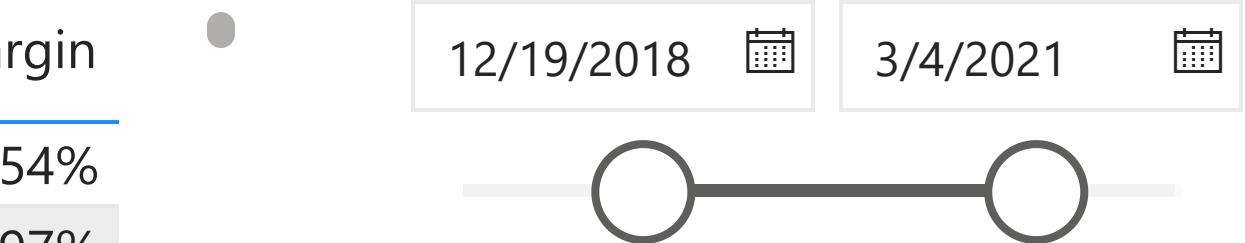
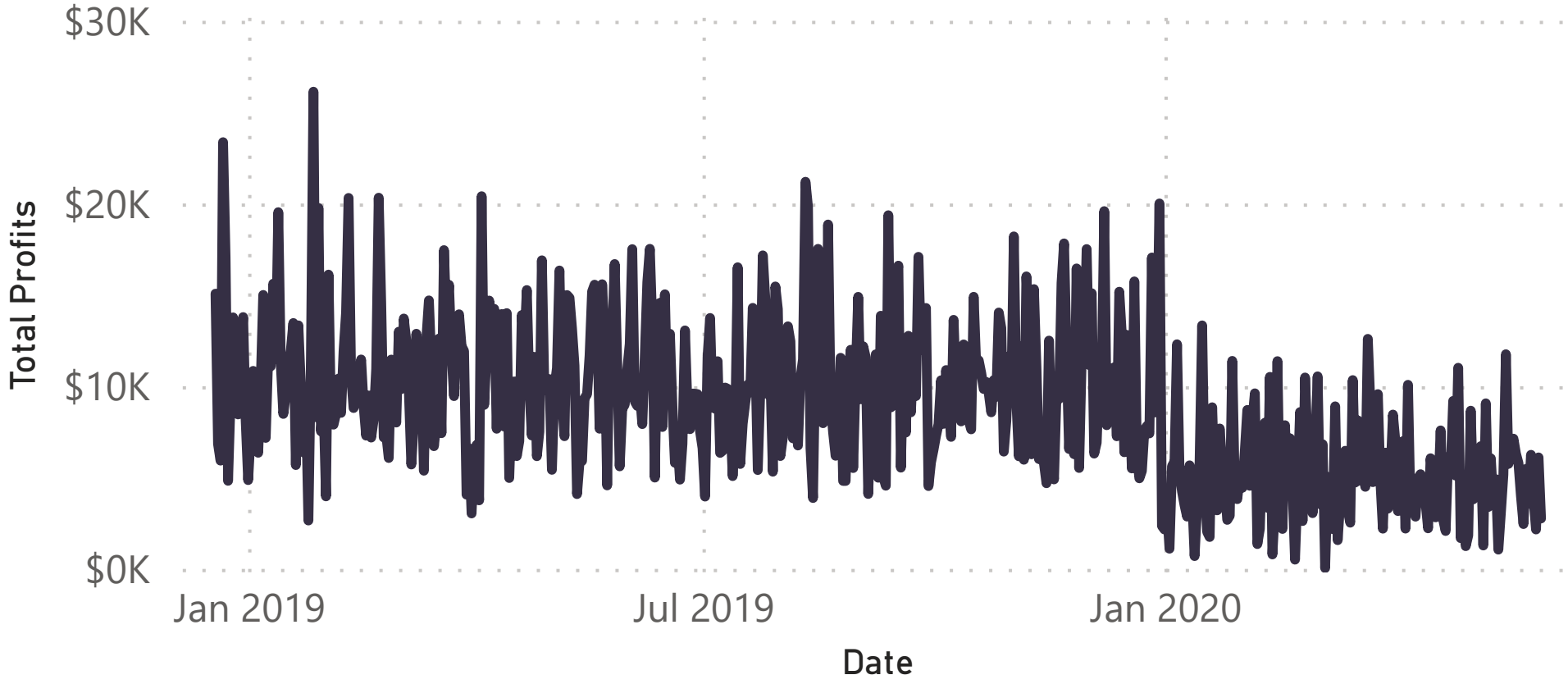


| Customer Name ▲ | Total Sales | Total Costs | Total Profits | Profit Margin |
|-----------------|--------------|-------------|---------------|---------------|
| Aaron Carr | \$21,086 | \$12,749 | \$8,337 | 39.54% |
| Aaron Cruz | \$15,917 | \$10,032 | \$5,885 | 36.97% |
| Aaron Day | \$17,900 | \$12,738 | \$5,162 | 28.84% |
| Aaron Johnson | \$2,087 | \$1,180 | \$907 | 43.46% |
| Aaron Miller | \$17,669 | \$11,058 | \$6,611 | 37.42% |
| Aaron Mills | \$9,517 | \$7,613 | \$1,904 | 20.01% |
| Aaron Moreno | \$22,000 | \$14,428 | \$7,572 | 34.42% |
| Aaron Tucker | \$20,369 | \$13,585 | \$6,784 | 33.31% |
| Adam Alexander | \$14,660 | \$10,112 | \$4,548 | 31.02% |
| Adam Bailey | \$33,310 | \$23,201 | \$10,109 | 30.35% |
| Adam Duncan | \$12,630 | \$8,227 | \$4,403 | 34.86% |
| Adam Hernandez | \$11,337 | \$7,136 | \$4,201 | 37.06% |
| Total | \$14,421,899 | \$9,735,900 | \$4,685,999 | 32.49% |

| Date | Total Sales | Sales LY | Cumulative Sales |
|------------------------------|--------------|--------------|------------------|
| Wednesday, December 19, 2018 | \$48,266 | | |
| Thursday, December 20, 2018 | \$20,240 | | |
| Friday, December 21, 2018 | \$18,053 | | |
| Saturday, December 22, 2018 | \$70,130 | | |
| Sunday, December 23, 2018 | \$42,569 | | |
| Monday, December 24, 2018 | \$19,501 | | |
| Tuesday, December 25, 2018 | \$31,693 | | |
| Wednesday, December 26, 2018 | \$44,831 | | |
| Total | \$14,421,899 | \$24,306,907 | \$14,421,899 |



Total Profits by Date



SALES PERFORMANCE

Drillthrough

Q1 Q2 Q3 Q4

2018 2019 2020 2021

\$309,686

Total Sales

\$94,837

Total Profits

260

Quantity Sold

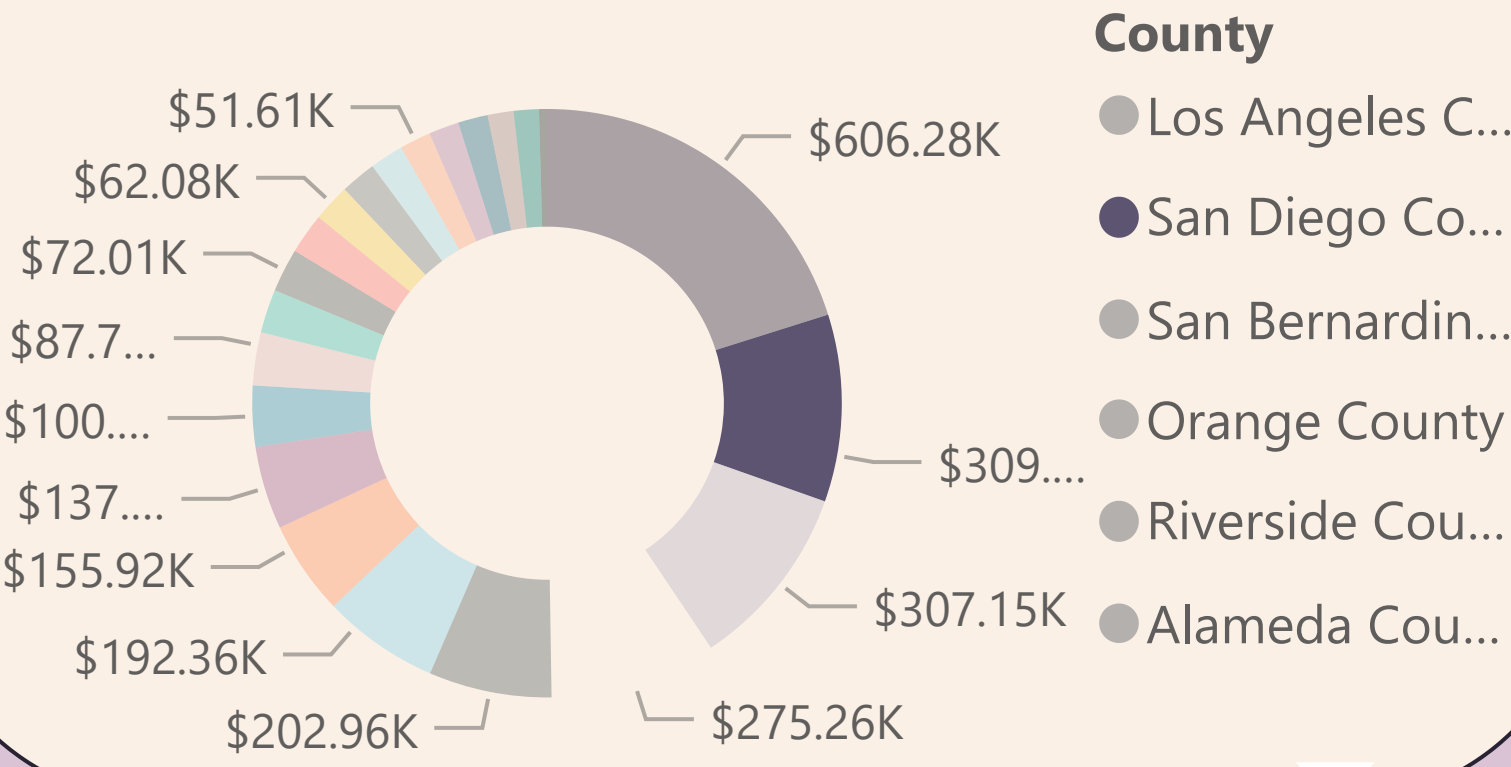
127

Total Transaction

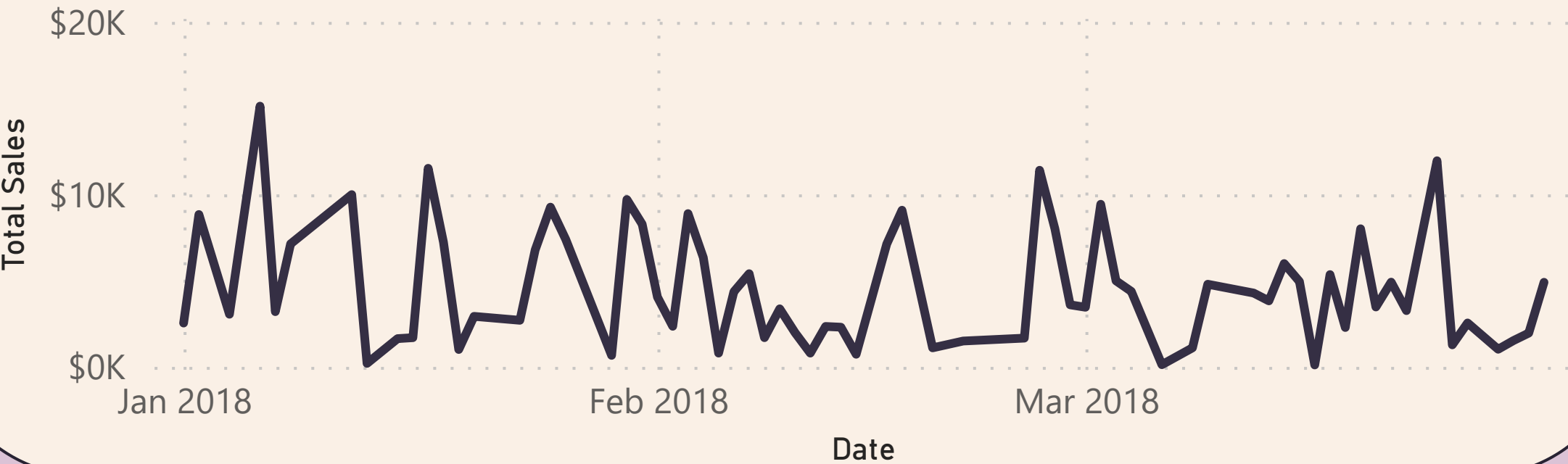
30.62%

Profit Margin

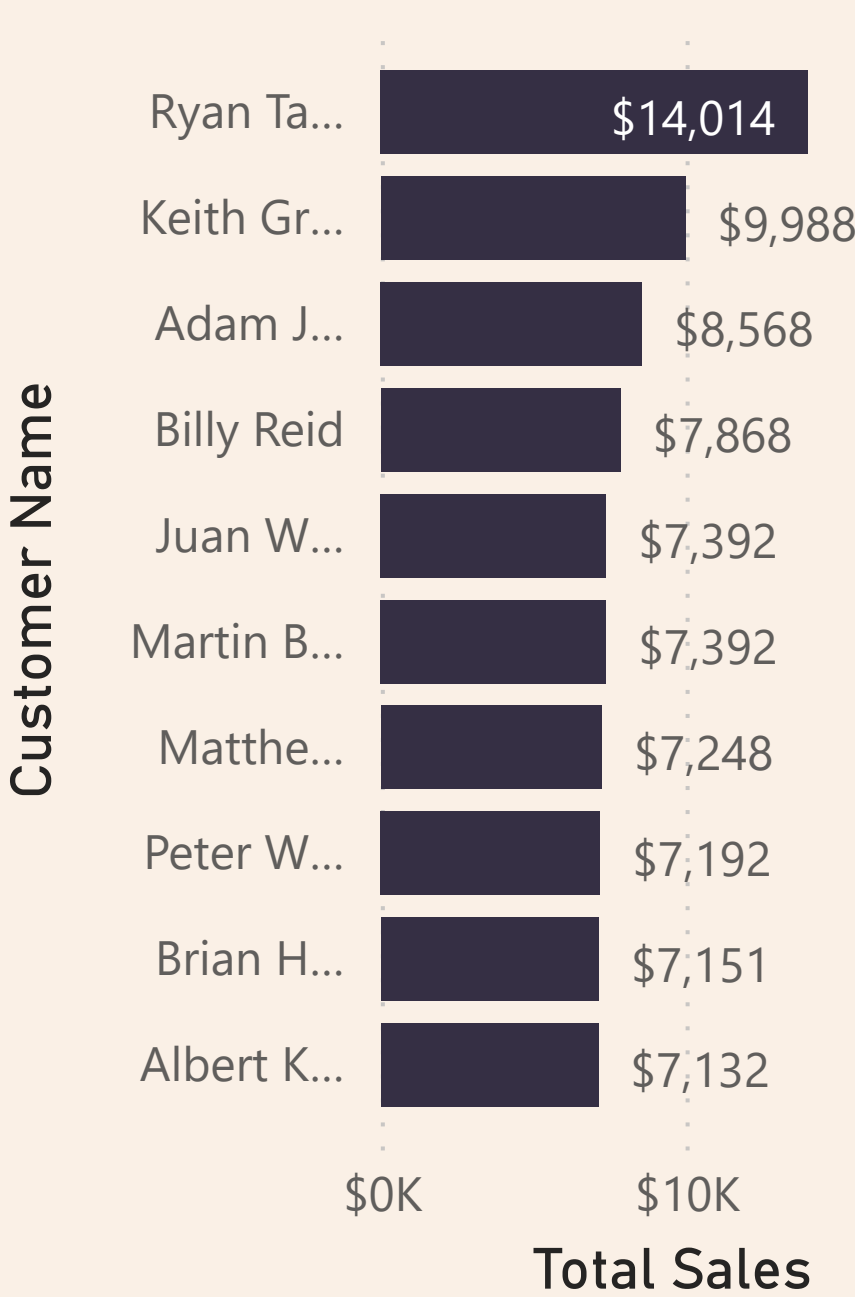
Total Sales by County



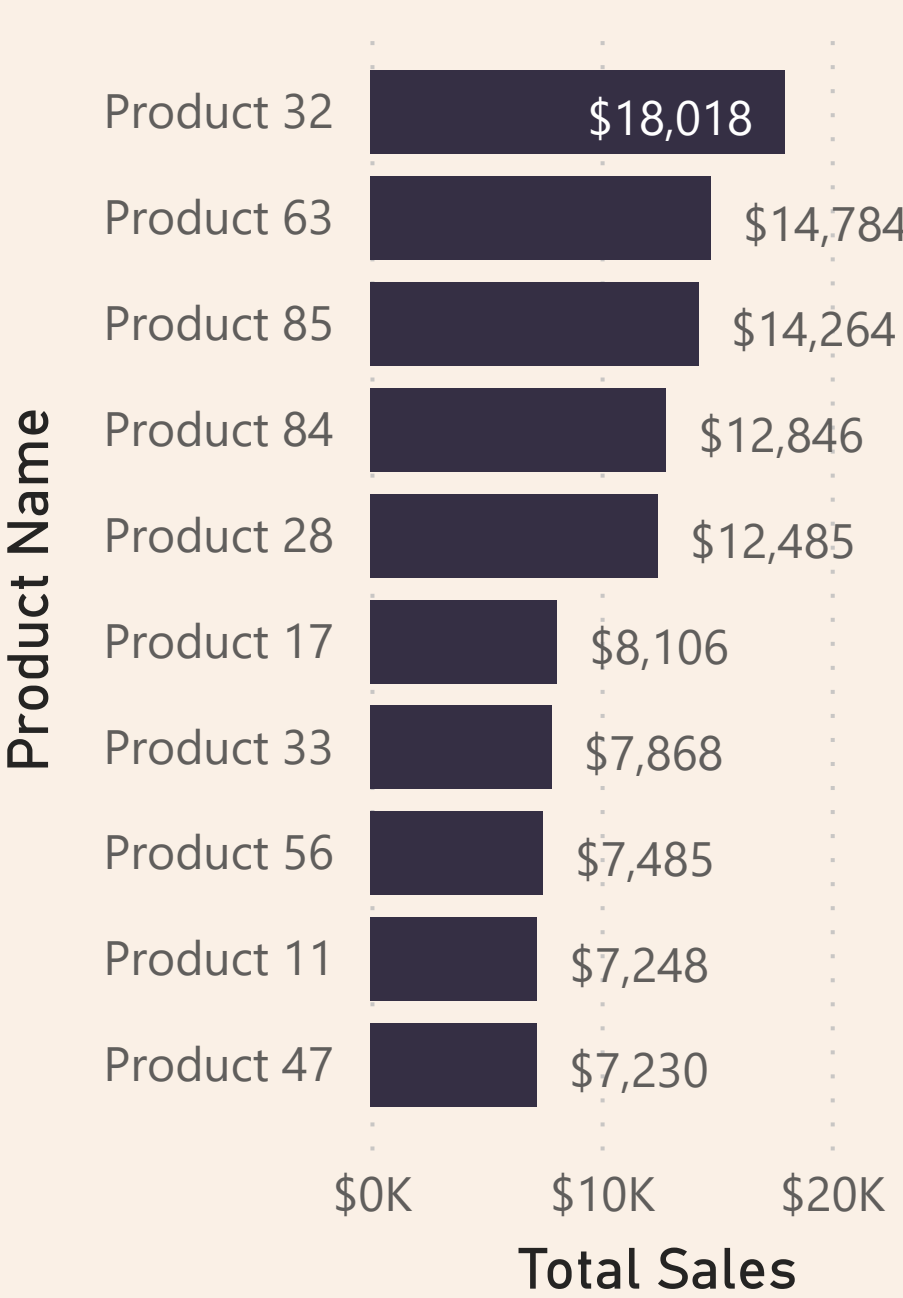
Total Sales by Date



Total Sales by Customer Name



Total Sales by Product Name



Map and filled map visuals aren't enabled for your org.
Contact your tenant admin to fix this. [See details](#)



| Customer Name | Product Name | County | Total Sales | Total Costs | Total Profits | Profit Margin |
|-----------------|--------------|--------------------|-------------|-------------|---------------|---------------|
| Aaron Carr | Product 7 | Los Angeles County | \$1,826 | \$1,443 | \$383 | 20.97% |
| Aaron Mills | Product 6 | Los Angeles County | \$684 | \$561 | \$123 | 17.98% |
| Adam Alexander | Product 43 | Los Angeles County | \$203 | \$154 | \$49 | 24.14% |
| Adam Bailey | Product 19 | Los Angeles County | \$1,972 | \$1,321 | \$651 | 33.01% |
| Adam Riley | Product 80 | Los Angeles County | \$1,725 | \$1,363 | \$362 | 20.99% |
| Adam Wheeler | Product 50 | Los Angeles County | \$826 | \$562 | \$264 | 31.96% |
| Alan Miller | Product 7 | Los Angeles County | \$1,826 | \$1,443 | \$383 | 20.97% |
| Alan Parker | Product 81 | Los Angeles County | \$2,353 | \$1,788 | \$565 | 24.01% |
| Alan Thomas | Product 27 | Los Angeles County | \$1,894 | \$1,572 | \$322 | 17.00% |
| Albert Rice | Product 98 | Los Angeles County | \$4,208 | \$2,356 | \$1,852 | 44.01% |
| Albert Young | Product 20 | Los Angeles County | \$800 | \$536 | \$264 | 33.00% |
| Anthony Simpson | Product 3 | Los Angeles County | \$847 | \$534 | \$313 | 36.95% |
| Antonio Dixon | Product 4 | Los Angeles County | \$1,783 | \$1,516 | \$267 | 14.97% |
| Antonio Dixon | Product 95 | Los Angeles County | \$1,542 | \$1,296 | \$246 | 15.95% |
| Antonio Green | Product 84 | Los Angeles County | \$2,141 | \$1,777 | \$364 | 17.00% |
| Antonio Morris | Product 18 | Los Angeles County | \$35 | \$22 | \$13 | 37.14% |
| Arthur Reid | Product 29 | Los Angeles County | \$6,849 | \$4,452 | \$2,397 | 35.00% |
| Arthur Roberts | Product 46 | Los Angeles County | \$556 | \$395 | \$161 | 28.96% |
| Benjamin Ryan | Product 53 | Los Angeles County | \$3,052 | \$2,502 | \$550 | 18.02% |
| Billy Kennedy | Product 61 | Los Angeles County | \$1,467 | \$807 | \$660 | 44.99% |
| Billy Olson | Product 79 | Los Angeles County | \$1,798 | \$971 | \$827 | 46.00% |
| Billy Reid | Product 30 | Los Angeles County | \$1,848 | \$1,294 | \$554 | 29.98% |
| Billy Reid | Product 65 | Los Angeles County | \$1,414 | \$962 | \$452 | 31.97% |
| Total | | | \$606,277 | \$418,500 | \$187,777 | 30.97% |

