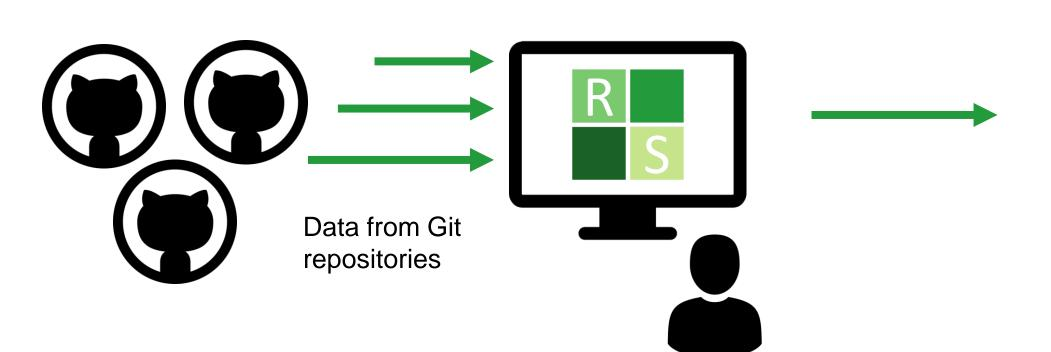


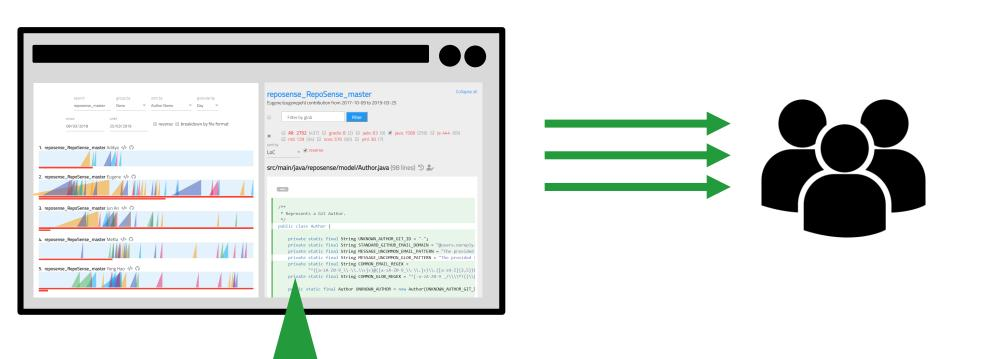
## RepoSense

Visualize multiple Git repositories in one place!

1. Use RepoSense to generate a report



2. Use the report to get insights



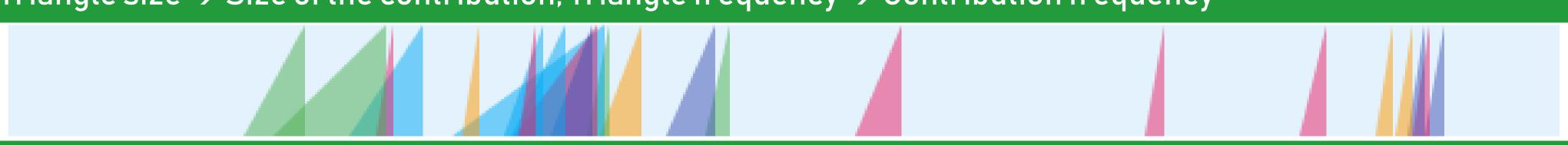
Visualize contributions timelines of multiple contributors across multiple repositories



Review code contributed by a specific contributor



Triangle size  $\rightarrow$  Size of the contribution, Triangle frequency  $\rightarrow$  Contribution frequency



Contribution bar length -> Total LoC contributed

Used by multiple NUS modules

- √ 100+ Git repositories
- √ 500+ students

Available at https://RepoSense.org

Developed as an OSS project (Java, JavaScript, HTML, CSS)

Team: Chelsey Ong, Gilbert Emerson,

Ong Shu Peng, Wang Chao

Mentors: Eugene Peh, Tan Jun An, Teng Yong Hao













