

User Manual
On
Hall Meal Management of Khulna University Automation System

Project Manager:

Dr. Kazi Masudul Alam

Associate Professor

Computer Science & Engineering Discipline

Khulna University, Bangladesh

Developed by:

Nusrat Jahan Pinky (150235)

Niloy Barmon(150237)

Anika Asfi (170224)

Hall Meal Management Home Page:

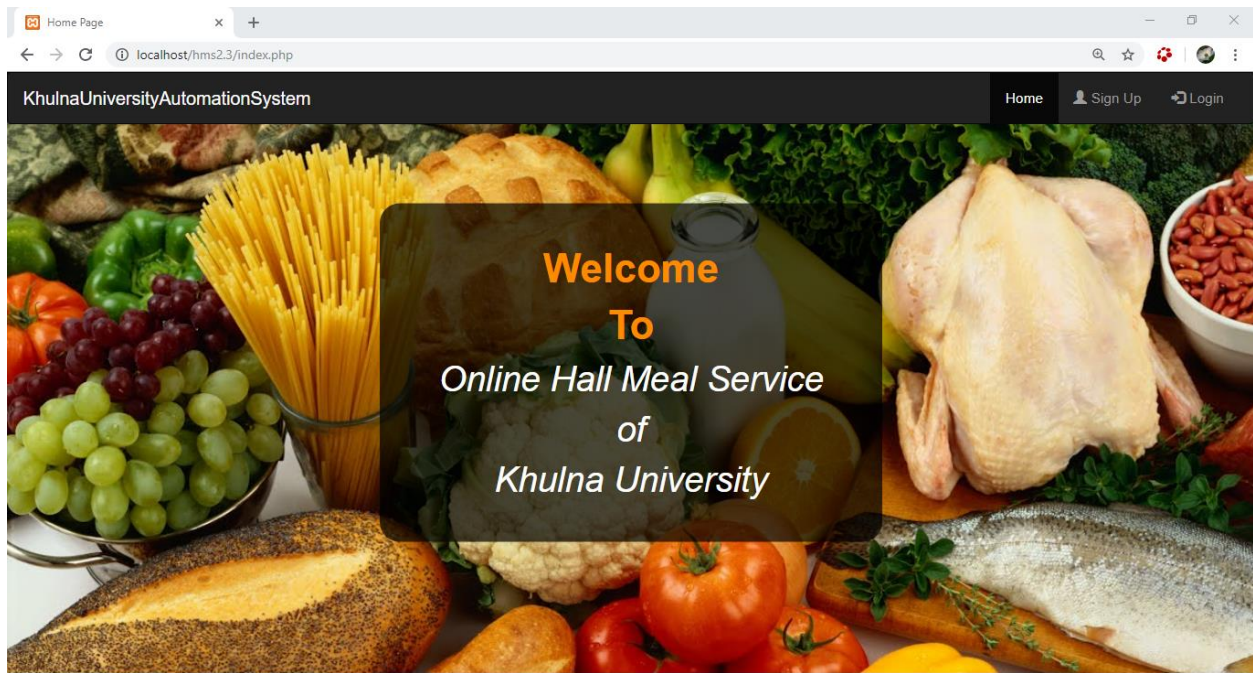


Fig: Hall Meal Management Homepage

There are two options:

- Login
- Sign Up

1. **Login:** Existing Users will be able to log in using this page.

Fig: Login Page

2. **Sign Up:** New users will be able to register using this page.

Apply To Be a New User

University ID:

First Name:

Last Name:

Email:

Password:

Confirm Password:

User Role::

Copyright © 2019 All rights reserved

Fig: Sign Up Page

There are three types of user in Hall Meal Management System:

- Admin
- Hall Assign
- Student

Details are given below:

I. **Admin:** This is the homepage of admin-

Home Page

localhost/hms2.3/home.php

Administration User Student Center Hall Management I AM ADMIN

Khulna University Automation System

Administration User Student Center Hall Management

Role Related

Manage Role
Manage Permission

Setup Related

Manage User
Manage Discipline
Manage School
Manage Position

Copyright © 2019 All rights reserved

Fig: Admin Home Page

There are two options for admin:

- Role Related
- Setup Related
- **Role Related:** There are two subdivisions:
 - Manage Role
 - Manage Permission

Details are given below:

1. **Manage Role:** In this section, Admin will be able to add a new Role name as well as he/she will be able to Edit and Delete the existing role.

Role Information

Role Name:

Role Name		
Administrator	edit	delete
Hall Assign	edit	delete
Registration Coordinator	edit	delete
Student	edit	delete
Stuff	edit	delete
Teacher	edit	delete
worker	edit	delete

Copyright © 2019 All rights reserved

Fig: Manage Role Page

2. **Manage Permission:** In this section, Admin will be able to give accessing permission to a different user in a different field.

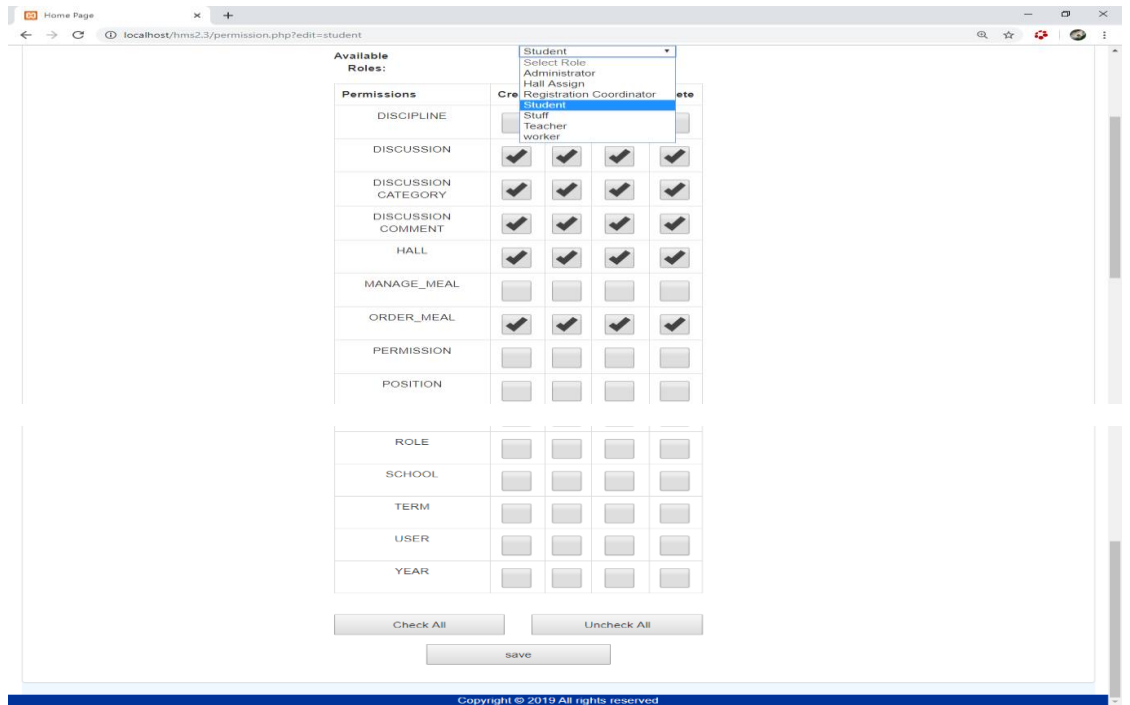


Fig: Manage Role Page

- **Setup Related:** There are two subdivisions:

- Manage User
- Manage Position

Details are given below:

1. **Manage User:** In this page, Admin will be able to add new User and also the admin will be able to Edit, Approve, Reject or Delete existing role.

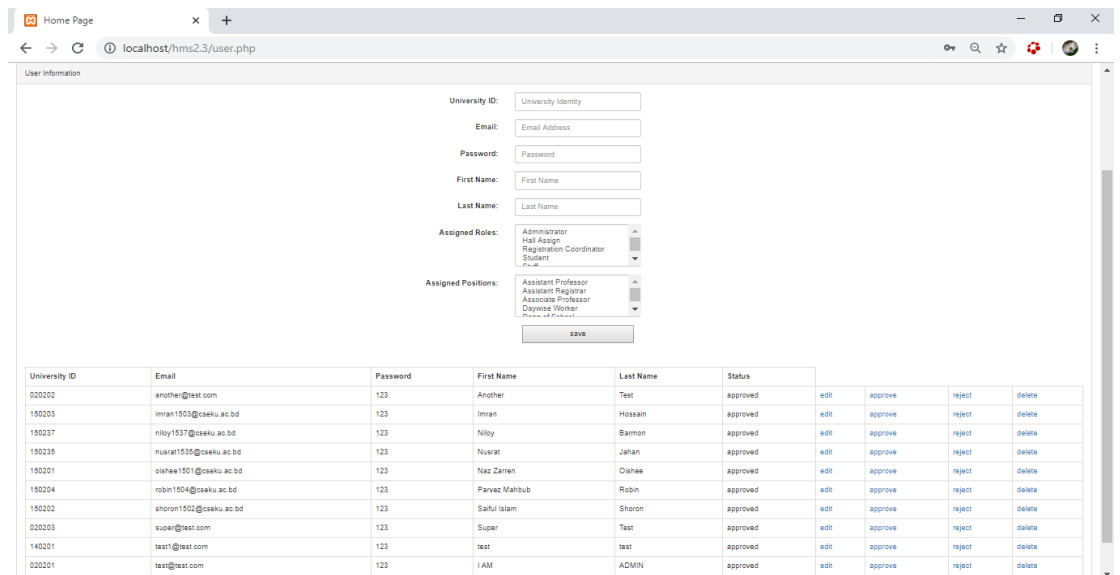


Fig: Manage User Page

2. **Manage Position:** In this page, Admin will be able to Add new Position Name, as well as admin, will be able to Edit, Delete existing Position.

Position Information

Position Name:

Position Name	edit	delete
Assistant Professor	edit	delete
Assistant Registrar	edit	delete
Associate Professor	edit	delete
Daywise Worker	edit	delete
Dean of School	edit	delete
Head of Discipline	edit	delete
Lecturer	edit	delete
Librarian	edit	delete
Pro-vice Chancellor	edit	delete
Professor	edit	delete
Registrar	edit	delete
Section Officer	edit	delete
Vice Chancellor	edit	delete

Fig: Manage User Page

- II. **Hall Assign:** Hall Assign will be able to Create Food, Menu and Meal type in which hall he/she will be assigned. Hall Assign also will be able to see all ordered list in his/her hall.

Hall Management

Nusrat Jahan

Khulna University Automation System

log:: exit the util

Manage Meal According To Hall

Hall Name	Create Food	Create Menu	Order List	Create Meal Type
Aparajita Hall	Create Food	Create Menu	Order List	Create Meal Type

Copyright © 2019 All rights reserved

Fig: Hall-Page of Hall Assign

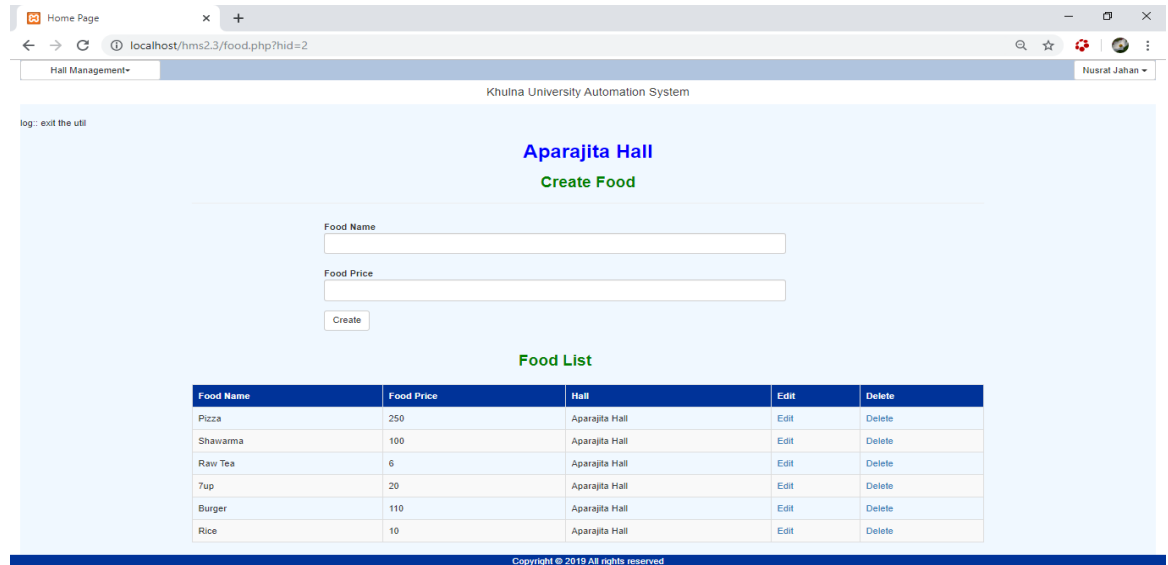
There are four options on this page:

- Create Food
- Create Menu

- Order List
- Create Meal Type

Details are given below:

- **Create Food:** In this page Hall, Assign will be able to Add new Food, as well as Hall Assign, will be able to Edit, Delete existing Food.



log.: exit the util

Aparajita Hall
Create Food

Food Name

Food Price

Create

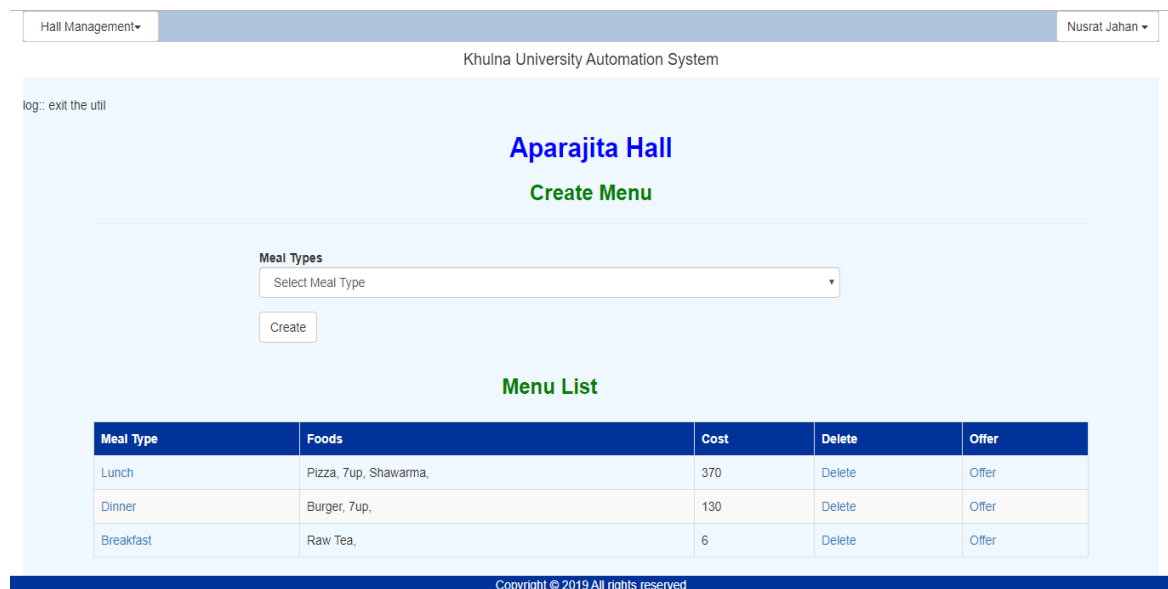
Food List

Food Name	Food Price	Hall	Edit	Delete
Pizza	250	Aparajita Hall	Edit	Delete
Shawarma	100	Aparajita Hall	Edit	Delete
Raw Tea	6	Aparajita Hall	Edit	Delete
7up	20	Aparajita Hall	Edit	Delete
Burger	110	Aparajita Hall	Edit	Delete
Rice	10	Aparajita Hall	Edit	Delete

Copyright © 2019 All rights reserved

Fig: Create Food Page

- **Create Menu:** In this page Hall, Assign will be able to Create new Menu, Delete existing Menu in his/her hall. He/she will be able to offer a menu in his/her hall from this page.



Hall Management

Khulna University Automation System

Nusrat Jahan

log.: exit the util

Aparajita Hall
Create Menu

Meal Types
Select Meal Type

Create

Menu List

Meal Type	Foods	Cost	Delete	Offer
Lunch	Pizza, 7up, Shawarma,	370	Delete	Offer
Dinner	Burger, 7up,	130	Delete	Offer
Breakfast	Raw Tea,	6	Delete	Offer

Copyright © 2019 All rights reserved

Fig: Create Menu Page

- **Order List:** On this page, Hall Assign will be able to see all orders in his/her hall.

Khan Jahan Ali Hall
Order List for 1

Ordered By	Meal Type	Food	Cost	Date
Safu Isam Shiron	Lunch	Chicken Fry, Pizza, Burger, Fried Rice,	430	12-Dec-2019
Safu Isam Shiron	Dinner	Coffee, Burger,	120	11-Dec-2019
Safu Isam Shiron	Lunch	Chicken Fry, Pizza, Burger, Fried Rice,	430	11-Dec-2019
Safu Isam Shiron	Lunch	Chicken Fry, Pizza, Burger, Fried Rice,	430	10-Dec-2019
Iman Hossain	Lunch	Chicken Fry, Pizza, Burger, Fried Rice,	430	10-Dec-2019
Iman Hossain	Breakfast	Chicken Fry, Fried Rice,	250	10-Dec-2019
Iman Hossain	Dinner	Coffee, Burger,	120	10-Dec-2019
Iman Hossain	Dinner	Coffee, Burger,	120	10-Dec-2019
Iman Hossain	Dinner	Coffee, Burger,	120	09-Dec-2019
Iman Hossain	Dinner	Coffee, Burger,	120	09-Dec-2019
Iman Hossain	Dinner	Coffee, Burger,	120	09-Dec-2019
Iman Hossain	Dinner	Coffee, Burger,	120	09-Dec-2019
Iman Hossain	Lunch	Chicken Fry, Pizza, Burger, Fried Rice,	430	09-Dec-2019
Safu Isam Shiron	Lunch	Chicken Fry, Pizza, Burger, Fried Rice,	430	30-Nov-2019
Safu Isam Shiron	Lunch	Chicken Fry, Pizza, Burger, Fried Rice,	430	24-Oct-2019
Safu Isam Shiron	Lunch	Chicken Fry, Pizza, Burger, Fried Rice,	430	24-Oct-2019
Safu Isam Shiron	Lunch	Chicken Fry, Pizza, Burger, Fried Rice,	430	24-Oct-2019
Safu Isam Shiron	Lunch	Chicken Fry, Pizza, Burger, Fried Rice,	430	24-Oct-2019
Safu Isam Shiron	Lunch	Chicken Fry, Pizza, Burger, Fried Rice,	430	24-Oct-2019
Safu Isam Shiron	Lunch	Chicken Fry, Pizza, Burger, Fried Rice,	430	17-Oct-2019
Safu Isam Shiron	Breakfast	Chicken Fry, Fried Rice,	250	15-Oct-2019
Safu Isam Shiron	Breakfast	Chicken Fry, Burger, Fried Rice,	330	15-Oct-2019
Safu Isam Shiron	Dinner	Coffee, Burger,	120	15-Oct-2019
Another Test	Lunch	Chicken Fry, Pizza, Burger, Fried Rice,	430	05-Sep-2019
LAB ADMIN	Breakfast	Chicken Fry, Fried Rice,	250	26-Oct-2017
Another Test	Dinner	Coffee, Burger,	120	26-Oct-2017
Super Test	Lunch	Chicken Fry, Pizza, Burger, Fried Rice,	430	26-Oct-2017

Fig: Order List Page

- **Create Meal Type:** On this page, Hall Assign will be able to Create a new Meal with a date as well as Hall Assign will be able to Edit and Delete existing Meal Type.

Create Meal Type

Meal Type

Time

Create

MealType List

Meal Type	Meal Time	Edit	Delete
Breakfast	09:00:00	Edit	Delete
Dinner	21:00:00	Edit	Delete
Lunch	14:20:00	Edit	Delete

Copyright © 2019 All rights reserved

III. **Student:** When the user will be logged in as Student, the home page will be-

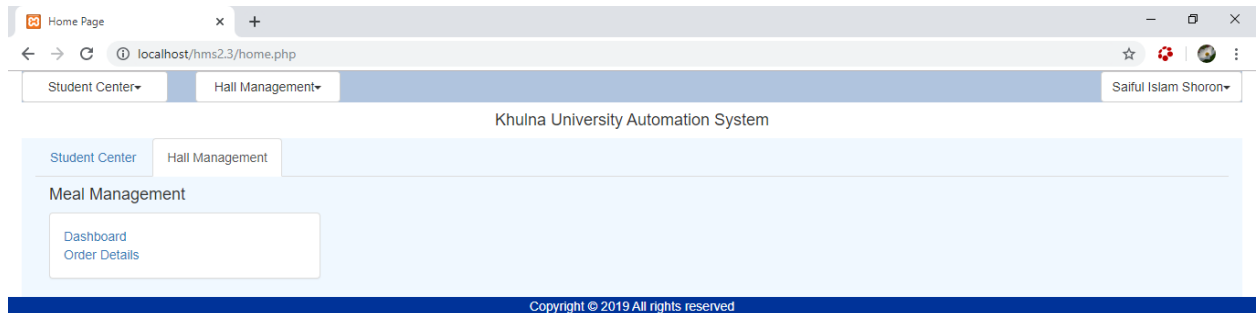


Fig: Hall-Page of Hall

There are two options on this page-

- Dashboard
- Order Details

Details are given below:

➤ **Dashboard:** On this page, the Student will be able to select the offered menu of a hall from all hall.

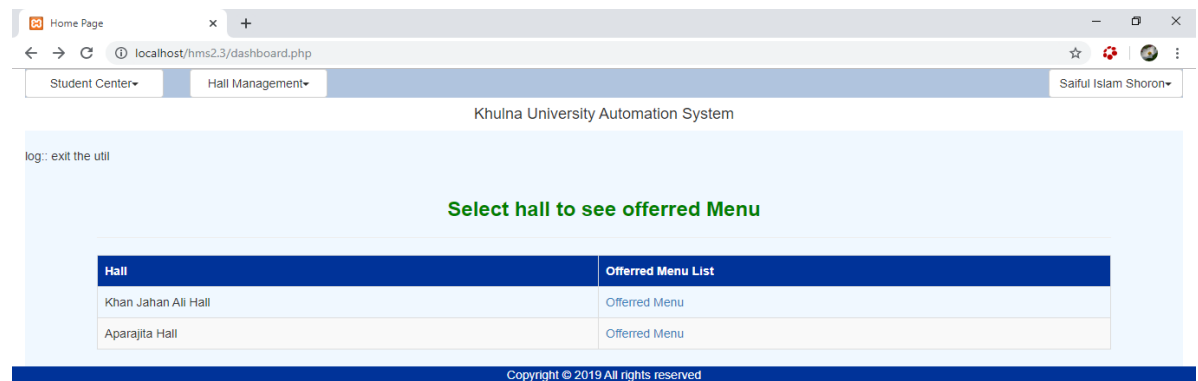


Fig: Dashboard Page

- **Offered Menu:** After clicking Offer Menu from dashboard page student will be going to the order page where he/she will be able to order Meal



Fig: Order Page

- After clicking order from this page Student will go to the order details page.

➤ **Order Details:** On this page, the student will be able to see his/her all orders with date and cost.

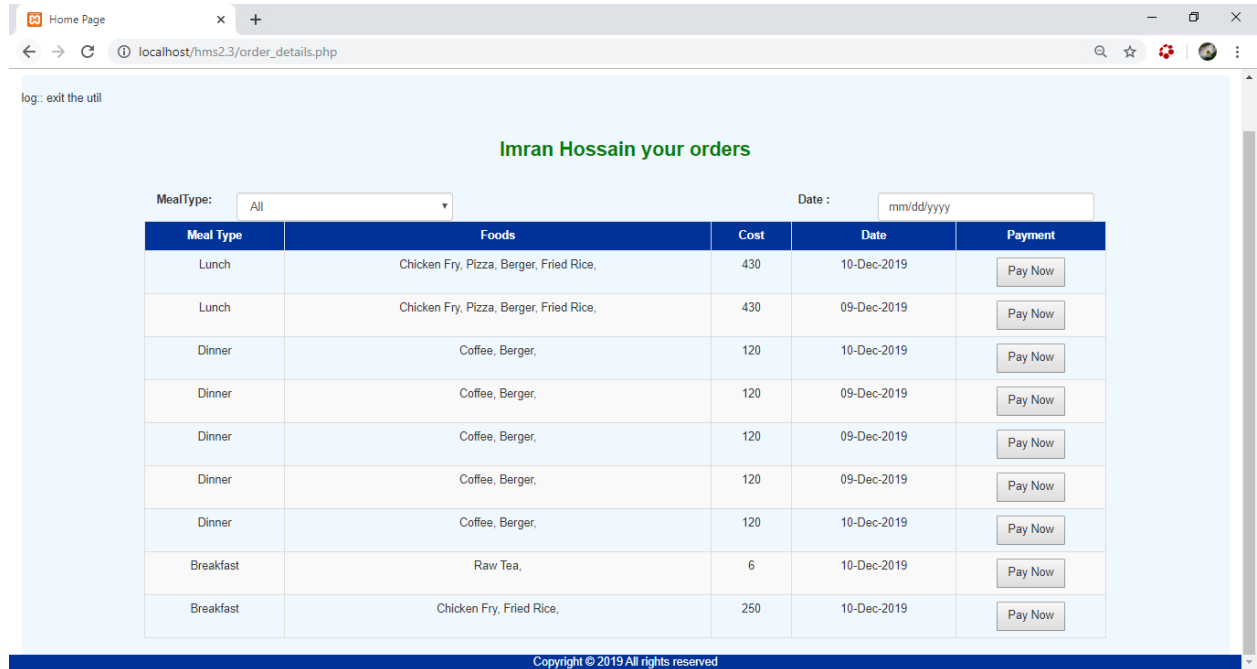


Fig: Order Details Page

- **Pay Now:** There is a Pay Now option in the order details page. After clicking this button, the Student will go to the Payment Page.
- ➔ If the Meal account balance of the Student is not sufficient for the payment, the payment page will be-

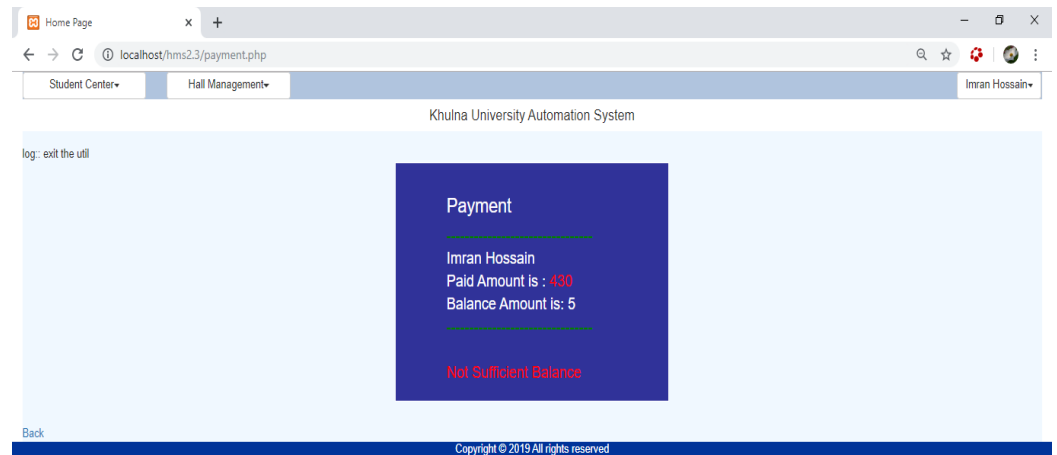


Fig: Payment Page

➔ If the Meal account balance of the student is sufficient for the payment, the payment page will be-

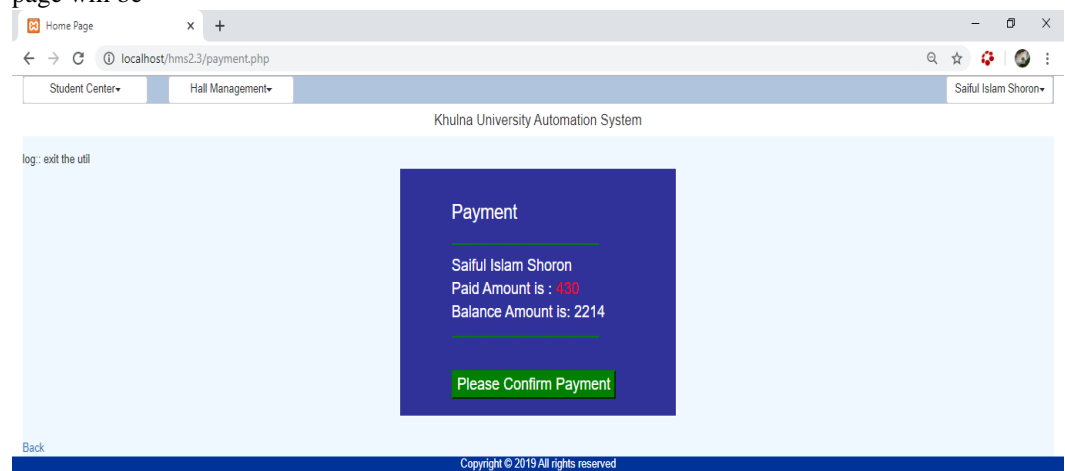


Fig: Payment Page

- **Please Confirm Payment:** After Clicking this button, the order will be confirmed and the paid amount will be reduced from the Meal account balance and will go to the Order Details page.

Thank You