




# Nikhil Dixit

 [linkedin.com/in/nxt](https://www.linkedin.com/in/nxt)

 [nxt-09.github.io](https://github.com/nxt-09)

 [dxt-nikhil@outlook.com](mailto:dxt-nikhil@outlook.com)

 9585 600 418

 Jaipur, Rajasthan

Enthusiastic Business Analyst eager to contribute to team success through hard work, attention to detail and excellent organizational skills. Clear understanding of Data Analysis & Visualization and training in Tableau, Python & SQL. Motivated to learn, grow and excel in the IT Industry.

## EDUCATION


**VIT University**, *B. Tech in Mechanical Engineering*  
CGPA - 7.22 out of 10

07/2015 – 08/2019  
Vellore, TN

**3D Science Academy**, *Senior Secondary*  
Pct - 82% in BSER

06/2013 – 04/2014  
Dausa, Rajasthan

## EXPERIENCE

**The Sparks Foundation**, *Business Analyst Intern* 

08/2020 – present

- Performed exploratory Data Analysis on a retail firm dataset provided by the mentors and derived business problems based on it.
- Discovered the weak areas of the company where it can make profit
- Analyzed the monthly product sales performance of firm against the target set
- Analyzed how each shipping method performs by region and date

**Earth Samvarta Foundation**, *Data Analyst Intern* 

06/2020 – 08/2020

- Collected, cleansed and provided analyses of data of Coronavirus cases in UP
- Identified key metrics & transformed raw patient data into meaningful information useful for government officials overseeing the reports
- Created visually impactful dashboards in Excel and Tableau for data reporting

## PROJECTS

**Covid-19 Live Tracker**, *Personal* 

- Created a live coronavirus tracker that shows daily confirmed cases, recoveries, deaths, testing rate, etc in all Indian states down to district level
- Tech Stack: Tableau, Python, Excel, CSS

**Stock Exchange Data Forecasting**, *Udacity* 

- Analyzed real life data and created case scenarios based forecast model from the New York Stock Exchange containing historical financial data from S&P 500 companies
- Tech Stack: Excel, SQLite, CSS

## SKILLS

### Visualization

Tableau, Data Studio

### Database

SQLite

### Programming

Python, SQL

### Data Prep

MS-Excel, Power Query

## CERTIFICATIONS

- Data Science, IBM
- IT Automation, Google
- Digital Marketing, Google
- Business Analytics, Udacity

## VOLUNTEERING

**Helphen India**, *Social Work*

Vellore, TN

**Blue Cross**, *Animal Welfare*

Chennai, TN