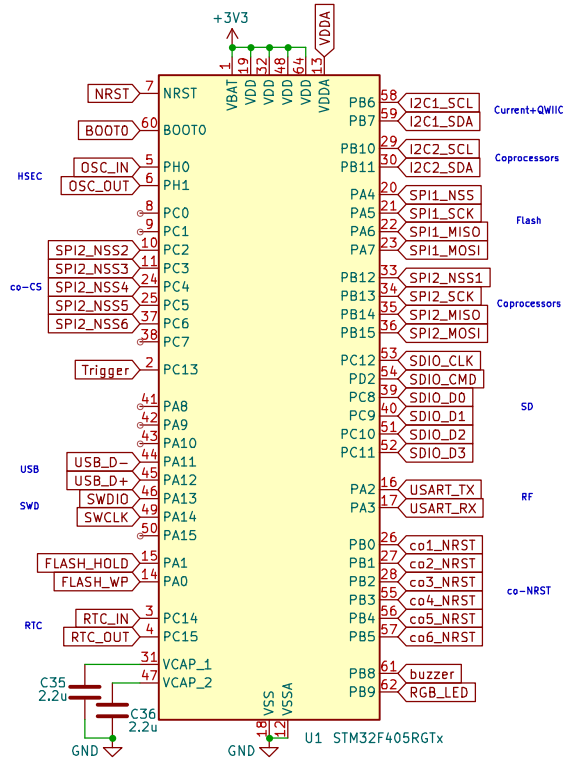
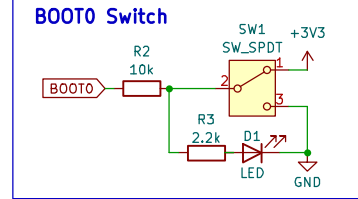
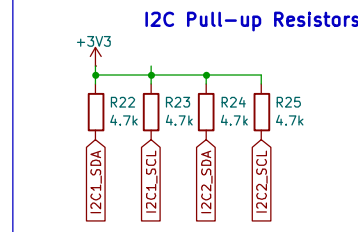
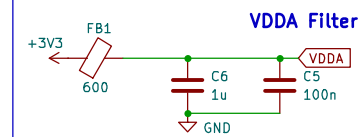
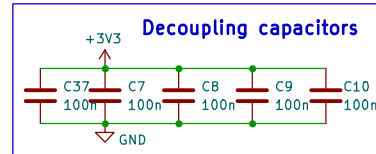


MCU-STMF405

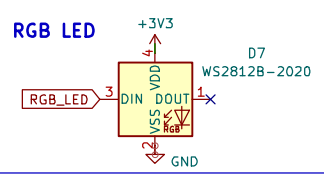
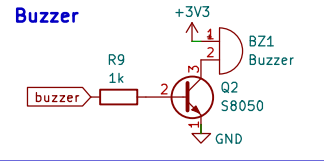


MCU Power and Filtering

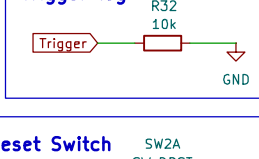
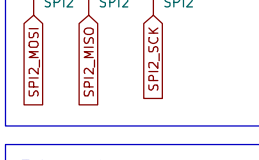
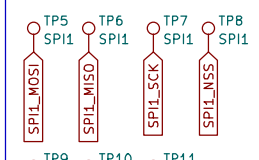
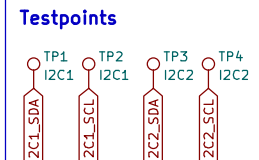
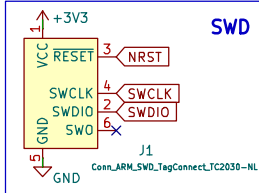


$$R3 = (V_{source} - V_{LED}) / I_{LED}$$

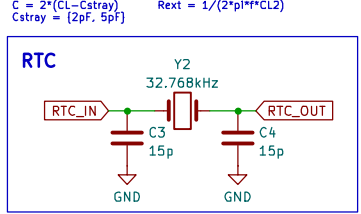
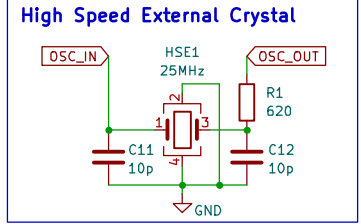
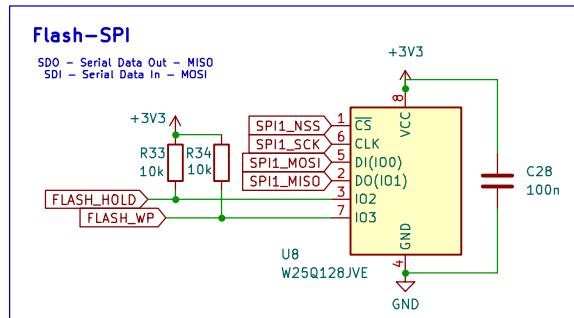
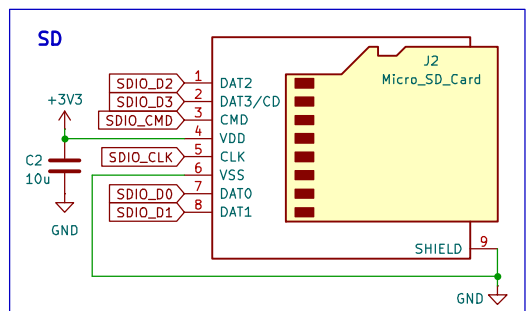
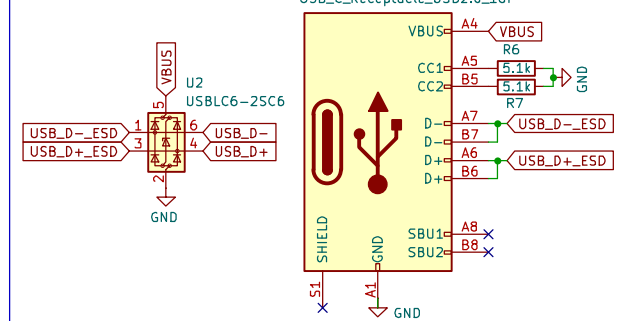
$$V_{LED} = \{2V, 3V\} \quad I_{LED} = \{10mA, 20mA\}$$



Debug



USB-C & ESD Protection



nyuad.space

Sheet: /
File: main-board.kicad_sch

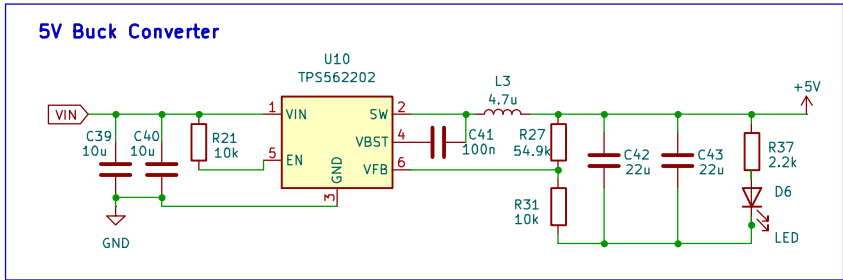
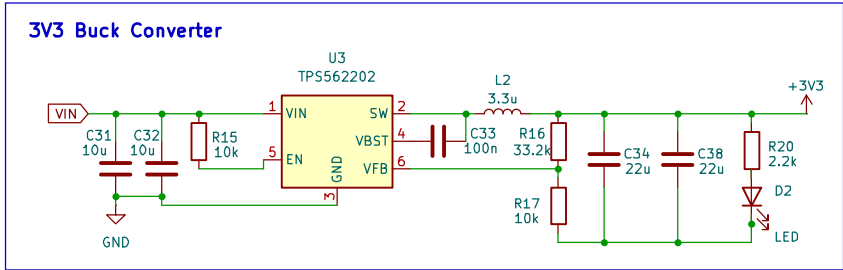
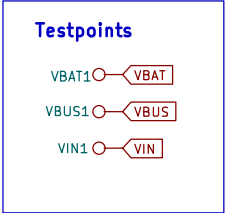
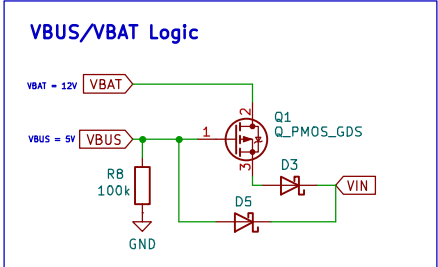
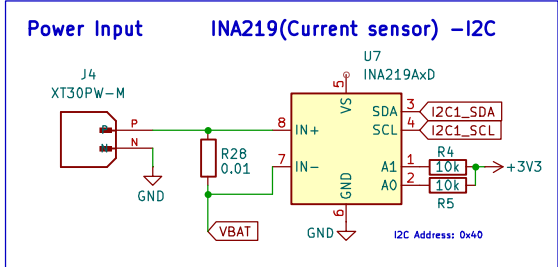
Title: Dumpling_Main

Size: A4 Date: 2025-02-26

KiCad E.D.A. 8.0.6

Rev: 0.1

Id: 1/3



co1-STMF411

MCU Power and Filtering

Decoupling capacitors

VDDA Filter

I2C Pull-up Resistors

Reset Switch

BOOT0 Switch

Flash-SPI

RGB LED

High Speed External Crystal

RTC

USB-C & ESD Protection

SWD

Testpoints

M.2(1)

SDO - Serial Data Out - MISO
SDI - Serial Data In - MOSI

Sheet: /Coproprocessor_1/
File: coprocessor_1.kicad_sch

Title:

Size: A4 Date: Rev:
KiCad E.D.A. 8.0.6 Id: 3/3

Title:		
Size: A4	Date:	Rev:
KICad E.D.A. 8.0.6		Id: 3/3