



Le Chaînon Team 02  
- The Capybaras

# STEPBYSTEP

Empowering women, through every step of their journey.



# Objectives

## Resident-side

Access an interface to view their intervention plan, associated goals, and customize their information.

Empowers residents to take their goals into their own hands, and ask for help if they need it.

## Caregiver-side

Create users for new residents, associate resident info, create plans, plan events.  
View resident info, associate resources, compile statistics

Enables the caregivers to access all the information and history of a resident. Automates processes, saving time for what really matters.

## Admin-side

Modify user and caregiver data

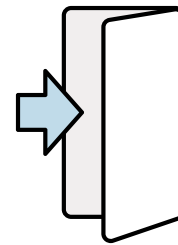
Gives the “keys” of the application directly to Le Chaînon.

# For the caregiver




## MANAGE RESIDENTS

Create resident accounts and assign them to specific caregivers



## MANAGE PLANS


Create and modify plans while underlying aspects like goals and feedback



## CREATE EVENTS


Create and view events through a calendar

# For the resident




## MANAGE INFORMATION AND CONTACTS

- Personal information
- Significant people
- View plan and goals



## CONSULT RESOURCES

Consult caregiver-uploaded resources linked to the plan's goals.



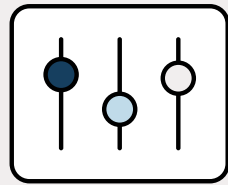
## GIVE FEEDBACK

Use the built-in chat functionality to chat with their caregiver and give feedback.

# Demo of the project

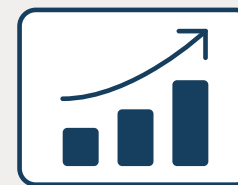


# Possible improvements



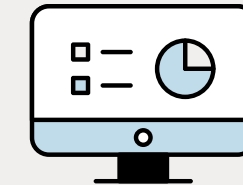
## STATISTICS IMPROVEMENTS

- Statistics filtering
- Data visualization
- Select users through a map
- Import existing data



## REMINDERS BY EMAIL

- Events
- End of stay date
- Exit survey
- Pending message



## UX IMPROVEMENTS

- Font size increase for elder residents
- Prioritize users under the caregiver's care in the view
- Video resource embedding

# Thank You

Any Questions ?

