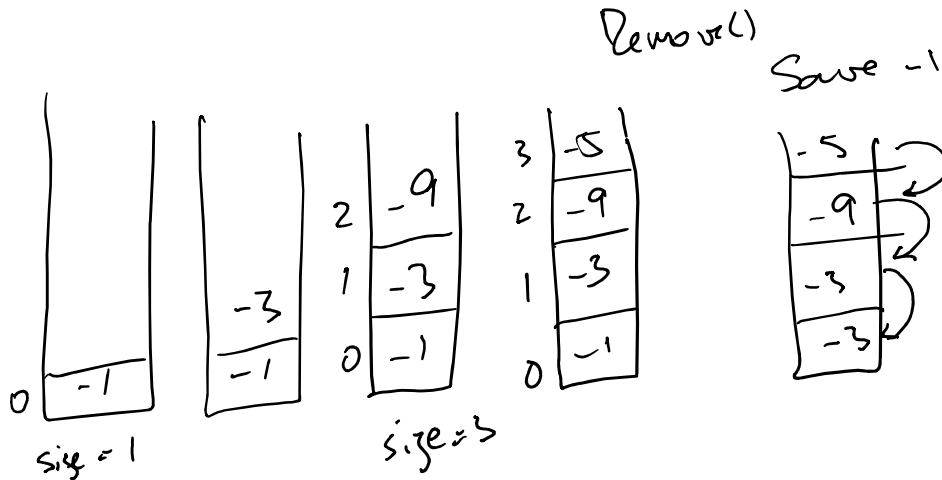


# Circular Queues

Tuesday, September 30, 2025

10:34 AM

.add(-1)    ~~.add(-3)~~    .add(-9)    .add(-5)




## Circular Queue

.add(-1).

first = -1    last = -1

Size = 0

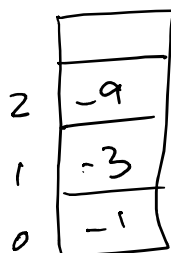
.add(-3)    .add(-9)    .add(-5)



first = 0  
last = 0  
Size = 1



first = 0  
last = 1  
Size = 2

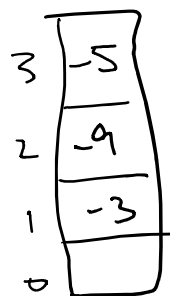


first = 0  
last = 2  
Size = 3



first = 0  
last = 3  
Size = 4

.remove()  
Save = A[first]  
= -1  
↓  
return



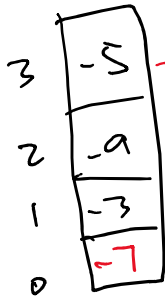
first = 1  
last = 3  
Size = 3

• add(-7) increment last then  $A[\text{last}] = \text{item}$ .

$$\text{last} = \text{last} + 1 = 3 + 1 = 4$$

$$= (\text{last} + 1) \% A.\text{length}$$

$$= (3 + 1) \% 4 = 4 \% 4 = 0$$

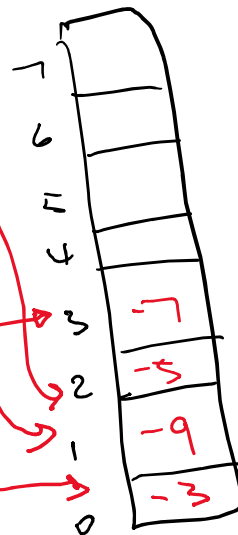


first = 1

last = 0  $(3+1) \% 4$

Size = 4

• add(-11) no space  $\rightarrow$  resize()



$$\text{Temp}[i] = A[(\text{first} + i) \% A.\text{length}]$$

first = 0  
last = 3  
Size = 4

Assume you have a Circular Queue with length 4  
Show the content of the queue (first, last, size) after  
each call to the following:

• add(-2) • add(-1) • add(-3) • remove() • add(-4)

• add(-5) • remove() • add(-7) • add(-9)

remove()  
returns -2

• remove()  
returns -1

1 11

• new()

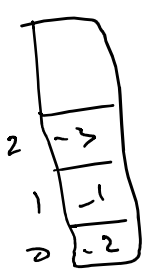
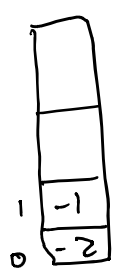

•

•


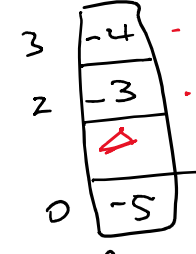
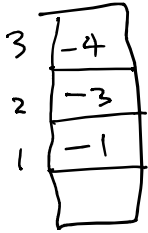
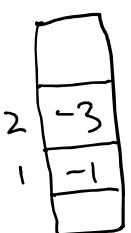
•

•

• remove() returns -1

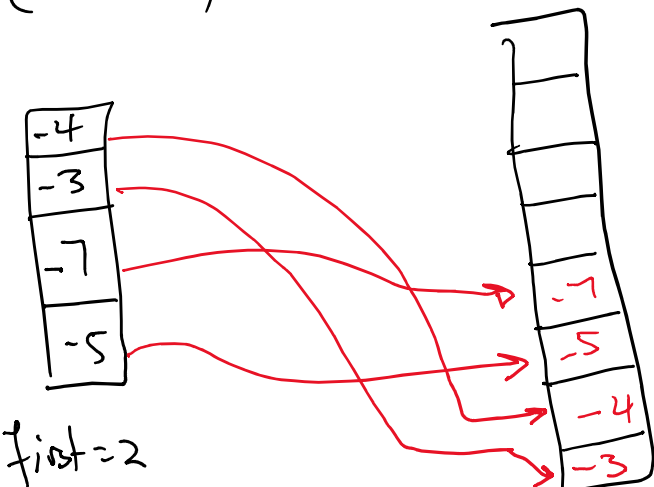


remove() returns -2



first = 0 last = 0 size = 1  
 first = 0 last = 1 size = 2  
 first = 0 last = 2 size = 3  
 first = 1 last = 2 size = 2  
 first = 1 last = 3 size = 3  
 first = 1 last = (3+1) % 4 = 0 size = 4  
 first = 2 last = 0 size = 3  
 first = 2 last = 1 size = 4

last = (last + 1) % A.length. first = (first + 1) % A.length.



first = 2  
 last = 1  
 size = 4

[-3, -4, -5, -7]

first = 0  
 last = size - 1 = 3  
 size = 4

2e size 1)