
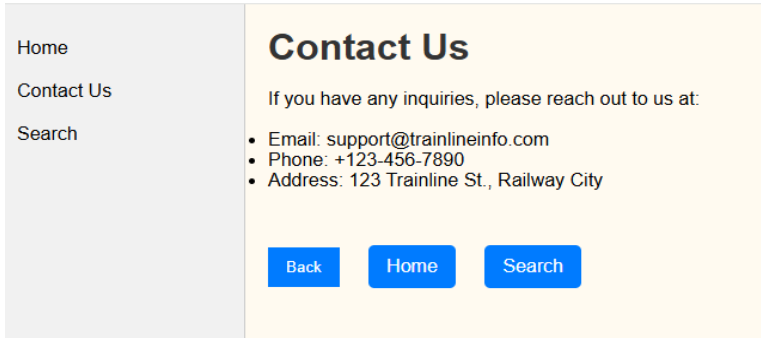
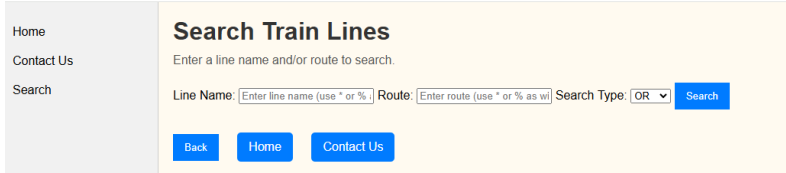
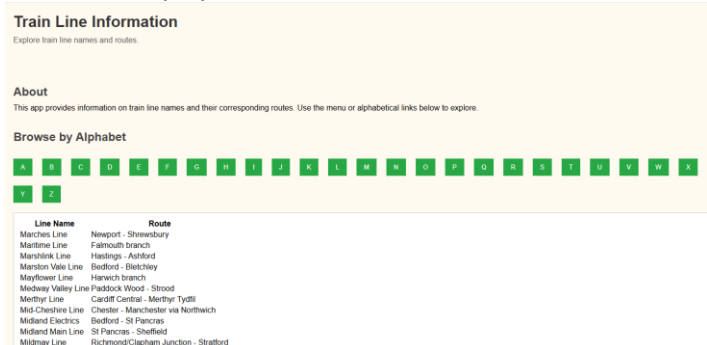
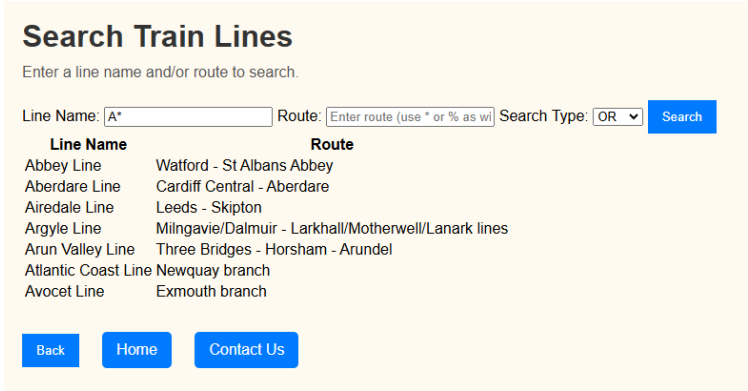
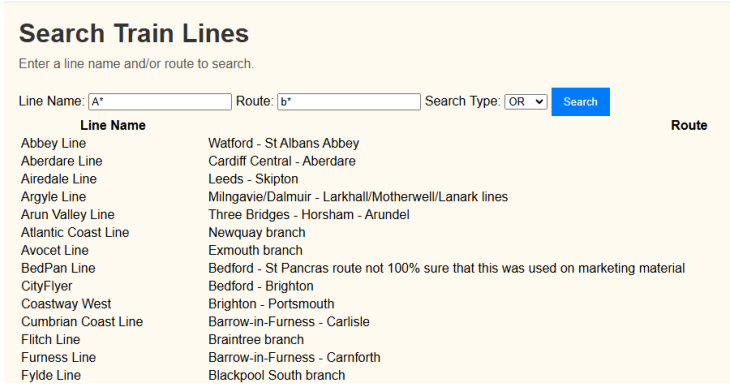
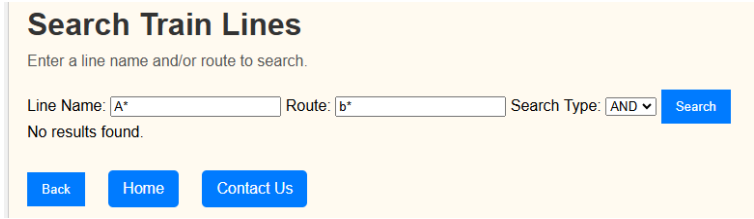


## User Interface Testing

S/N	Task	Expected Result	Pass/Fail
1	Run TIndex.html on a browser, for example Chrome		Pass
2	Click on “Contact Us” menu		Pass
3	Click on “Search” menu		Pass
4	Click on the “Back” and “Home” buttons on both “Contact Us” and “Search” pages	Back button should take user back to the last page visited before the current one.  The Home page should take user to the “Contact Us” page	Pass
5	Click any of the alphabets	All records with line names starting with the selected alphabet should be displayed.  	Pass

6	Search using one character only. For example 'A' and click on the search button	This should not display any record but instead display "No results found"	Pass
7	Search using at least one character and */% only. For example 'A*' in Line Name input field and click on the search button	<p>This should display all records with line name starting with 'A'</p> 	Pass
	Search using at least one character and * or % only in both the Name input and Route fields in combination with the "Search Type" options.	<p><b>OR</b> should return all records that meets the criteria :</p> <ul style="list-style-type: none"> <li>Line Name only</li> <li>Route Name only</li> <li>Both input fields</li> </ul>  <p><b>AND</b> should return all records that meets the criteria: In both fields together.</p> 	Pass