

Hello Sir, I am Md. Obaydullah from Bangladesh. My email id mdobaydullahornob@gmail.com

This is my project description.

Database: My project has three table (User, Task, Timesheet)

Relationship:

1. A user has many Tasks
2. A user has many timesheet (different work time for different pay)

Authentication: Using Laravel bootstrap auth

User: Admin can see user list, admin can do anything, admin can change user status(Active/Inactive), user delete, filter user status.

Timesheet: Admin can search by user, create, edit, delete using date time picker

Task: Admin and any user can search by status, create task and give three options (Private, Public, Admin & Assigned User)

I hope all the task I have solved. I hope that after reviewing my project you will consider me for next interview process.

How to run my test project?

At first open your git bash

1. Git clone my project
2. Cd **project_name**
3. Composer install
4. Copy env.example to .env
5. php artisan key:generate
6. Set database name

You can import my sql file, otherwise you need run some command

- php artisan migrate
- php artisan db:seed (If you run this command, you will get one admin and six users)

Admin and user credentials is:

For admin:

Email: admin@admin.com

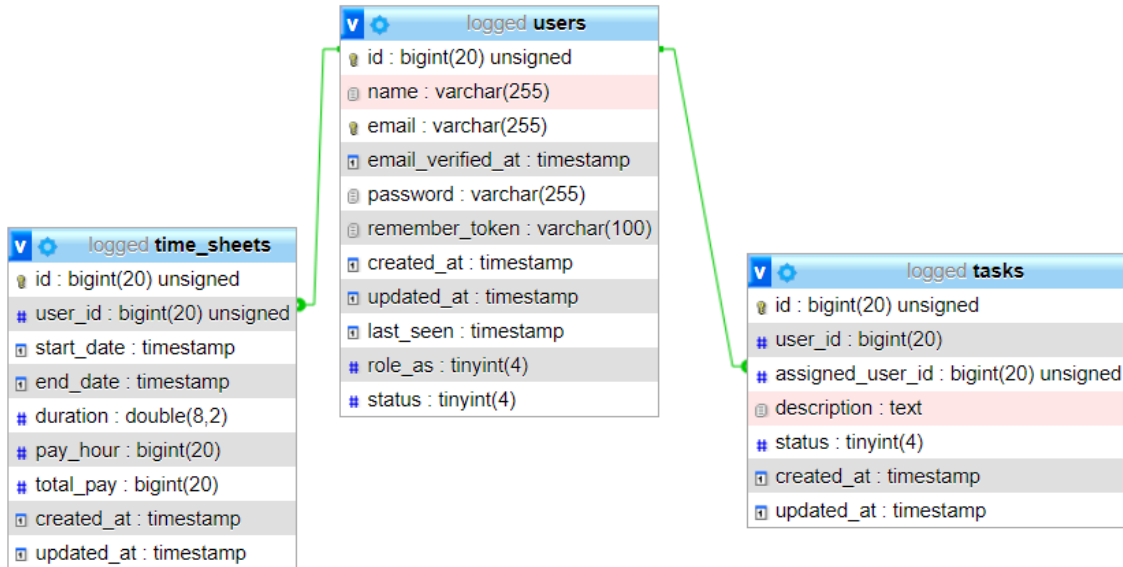
Password: 123456

For user:

Email: test1@test.com / test2@test.com / test3@test.com / test4@test.com / test5@test.com /

Password: 123456

ER Diagram of Project



Login Page

[ToDo](#) [Login](#) [Register](#)

Login

E-Mail Address

Password

Login

Register Page

[ToDo](#) [Login](#) [Register](#)

Register

Name

|

E-Mail Address

Password

Confirm Password

Register





After login any user can see home page

Note: Only admin can see Timesheet and User List menu






ToDo [Home](#) [My Task List](#) [TimeSheet](#) [Administrator](#) ▾

All User Task List

| | | |
|--------------------------------|-----------------------------|-----------------------------|
| Assigend for: Test One | Assigend for: Test One | Assigend for: Test Four |
| Created Role Management System | Accounting Settings | Product Category Settings |
| Last updated 41 minutes ago | Last updated 41 minutes ago | Last updated 34 minutes ago |
| Public | Public | Admin & Assigned User |
| Assigend for: Test Five | Assigend for: Test Four | |
| Inventory Settings | Invoice Settings Category | |
| Last updated 32 minutes ago | Last updated 31 minutes ago | |
| Public | Public | |

-  My Profile
-  Users List
-  Reset Password
-  Logout

All User Task List

| | | |
|---|---|--|
| <div>Assigend for: Test One</div> <div>Created Role Management System</div> <div>Last updated 41 minutes ago</div> <div> Public</div> | <div>Assigend for: Test Two</div> <div>Accounting Settings</div> <div>Last updated 41 minutes ago</div> <div> Public</div> | <div>Assigend for: Test Four</div> <div>Product Category Settings</div> <div>Last updated 34 minutes ago</div> <div> Admin & Assigned User</div> |
| <div>Assigend for: Test Five</div> <div>Inventory Settings</div> <div>Last updated 32 minutes ago</div> <div> Public</div> | <div>Assigend for: Test Four</div> <div>Invoice Settings Category</div> <div>Last updated 31 minutes ago</div> <div> Public</div> | |

Menu: My Task List

Note: User can search by status, add, delete task list.

User can change status from dropdown and get notification message.

ToDo [Home](#) [My Task List](#) [TimeSheet](#) [Administrator](#) ▾

My Task List

| Filter by: | <input type="text" value="--select status--"/> | <input type="button" value="Search"/> | <input type="button" value="+ Add Task"/> | |
|------------|--|---------------------------------------|--|----------------------------------|
| SI No | Task Assigned User | Task Description | Status | Action |
| 1 | Test One | Created Role Management System | <input type="button" value="Public"/> | <input type="button" value="🗑"/> |
| 2 | Test One | Accounting Settings | <input type="button" value="Public"/> | <input type="button" value="🗑"/> |
| 3 | Test Four | Product Category Settings | <input type="button" value="Admin & Assigned User"/> | <input type="button" value="🗑"/> |
| 4 | Test Five | Inventory Settings | <input type="button" value="Public"/> | <input type="button" value="🗑"/> |
| 5 | Test Four | Invoice Settings Category | <input type="button" value="Public"/> | <input type="button" value="🗑"/> |

ToDo [Home](#) [My Task List](#) [TimeSheet](#) [Administrator](#) ▾

✓ Task status has been changed

My Task List

| Filter by: | <input type="text" value="--select status--"/> | <input type="button" value="Search"/> | <input type="button" value="+ Add Task"/> | |
|------------|--|---------------------------------------|--|----------------------------------|
| SI No | Task Assigned User | Task Description | Status | Action |
| 1 | Test One | Created Role Management System | <input type="button" value="Admin & Assigned User"/> | <input type="button" value="🗑"/> |
| 2 | Test One | Accounting Settings | <input type="button" value="Public"/> | <input type="button" value="🗑"/> |
| 3 | Test Four | Product Category Settings | <input type="button" value="Admin & Assigned User"/> | <input type="button" value="🗑"/> |
| 4 | Test Five | Inventory Settings | <input type="button" value="Public"/> | <input type="button" value="🗑"/> |
| 5 | Test Four | Invoice Settings Category | <input type="button" value="Public"/> | <input type="button" value="🗑"/> |

Add Task

Task Description

Task for

Status

Submit

Menu: Timesheet

Note: Only admin can see the portion. Admin can add, edit, delete, search time sheet.

ToDo [Home](#) [My Task List](#) [TimeSheet](#) Administrator ▾

Timesheet list

Filter by: --Select User-- ▾

[Search](#)

[+ Add Timesheet](#)

| SI No | Name | Start Time | End Time | Duration | Pay Per Hour | Total Pay | Action | |
|-------|------------|---------------------|---------------------|----------|--------------|-----------|----------------------|------------------------|
| 1 | Test One | 2021-10-31 11:15:00 | 2021-11-03 11:15:00 | 72 Hour | \$ 5 | \$ 360 | Edit | Delete |
| 2 | Test Two | 2021-10-31 11:16:00 | 2021-11-05 18:16:00 | 127 Hour | \$ 3 | \$ 381 | Edit | Delete |
| 3 | Test Three | 2021-10-31 11:17:00 | 2021-11-02 19:17:00 | 56 Hour | \$ 7 | \$ 392 | Edit | Delete |

ToDo [Home](#) [My Task List](#) [TimeSheet](#) Administrator ▾

Add Timesheet

User Name

--Select User-- ▾

Starting Time

10/31/2021 12:02 PM



Ending Time

10/31/2021 12:02 PM



Pay Per Hour

\$


[Submit](#)

Menu: Administration -> My Profile

Note: User can see some info

[ToDo](#) [Home](#) [My Task List](#) [TimeSheet](#) [Administrator](#) ▾

Profile



Name: Administrator

Total Work Duration : 0 Hour

Total Pay: \$ 0

Total Task: 0

My Profile

Users List





Reset Password

Logout

Menu: Administration -> Users List

Note: Only admin can see the list, admin can filter status, status change, and delete user






ToDo [Home](#) [My Task List](#) [TimeSheet](#) Administrator ▾

-  My Profile
-  Users List
-  Reset Password
-  Logout

User list

Filter by: ▾

 Search

| SI No | Name | Email | Role | Status | Last Seen | Action |
|-------|---------------|-----------------|-------|----------|----------------|---|
| 1 | Administrator | admin@admin.com | Admin | Active | 1 second ago | No needed |
| 2 | Test One | test1@test.com | User | Active ▾ | 52 minutes ago |  |
| 3 | Test Two | test2@test.com | User | Active ▾ | 1 second ago |  |
| 4 | Test Three | test3@test.com | User | Active ▾ | 1 second ago |  |
| 5 | Test Four | test4@test.com | User | Active ▾ | 1 second ago |  |
| 6 | Test Five | test5@test.com | User | Active ▾ | 1 second ago |  |

Menu: Administration -> Reset Password

ToDo

 Home

 My Task List

 TimeSheet

Administrator ▾

New Password

Confirm Password

Update