

Blinkit

India's last-minute app

FILTER PANEL

Outlet Location Type
All

Outlet Size
All

Item Type
All

\$1.20M

TOTAL SALES



\$141

AVERAGE SALES



8,523

NO OF ITEMS



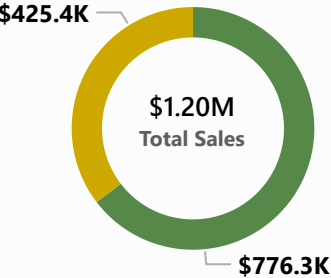
3.9

AVERAGE RATING



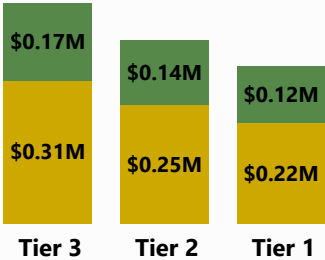
FAT CONTENT

Low Fat Regular

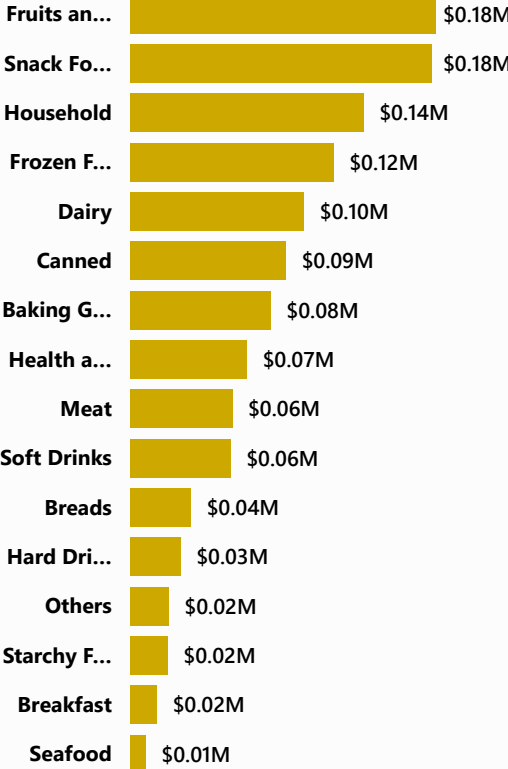


FAT BY OUTLET

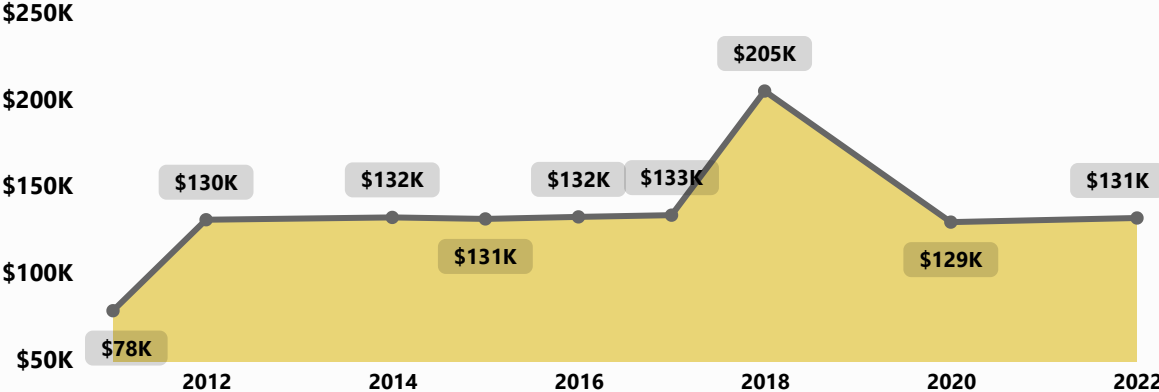
Low Fat Regular



ITEM TYPE

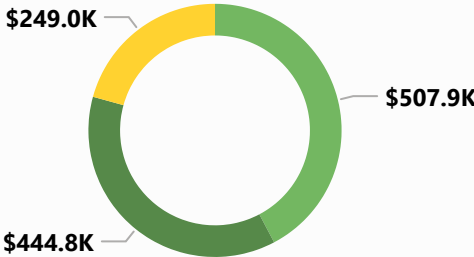


Outlet Establishment

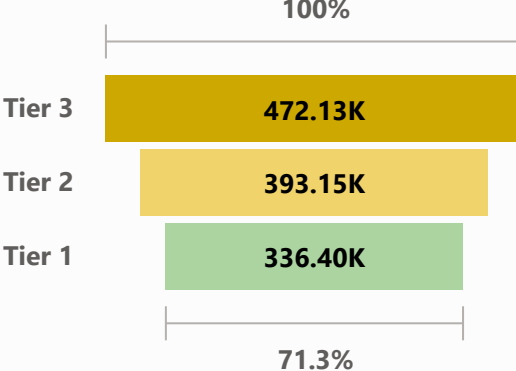


OUTLET SIZE

Medium Small High



Outlet Location



Outlet Type

Outlet Type	Total Sales	AVG Sales	AVG Rating	No Of Items	Item Visibility
Grocery Store	\$151.9K	\$140	3.93	1,083	0.1
Supermarket Type1	\$787.5K	\$141	3.92	5,577	0.1
Supermarket Type2	\$131.5K	\$142	3.93	928	0.1
Supermarket Type3	\$130.7K	\$140	3.91	935	0.1