

# Formação - Power BI Analyst - Desafio de Projeto - DIO

## Sales Report

Selecione a data

01/09/2013

01/12/2014



118,73 Mi

Soma de Sales

1,13 Mi

Soma de Units Sold

9,21 Mi

Soma de Discounts

127,93 Mi

Soma de Gross Sales

101,83 Mi

Soma de COGS

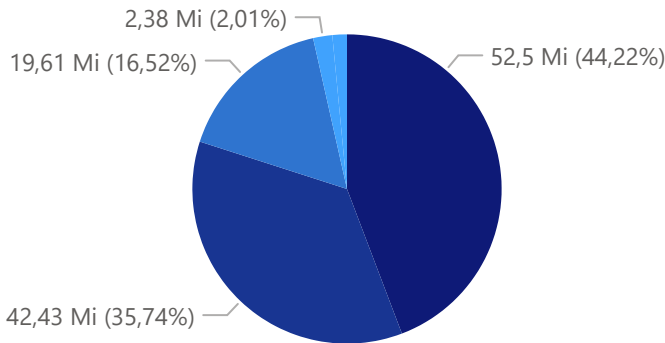
### Soma de Sales por Mês



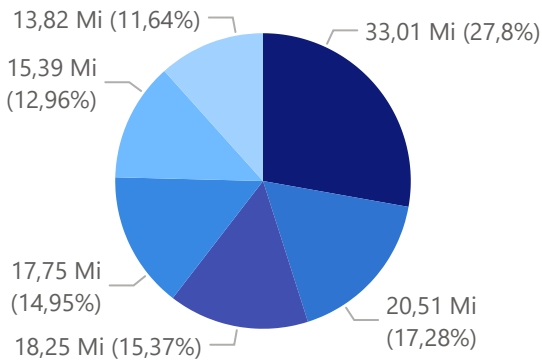
### Soma de Sales por Segment

PIZZA

COLONAS




### Soma de Sales por Product



### Soma de Sales por Country

TREEMAP

MAPA



# Formação - Power BI Analyst - Desafio de Projeto - DIO

## Report de Lucro Detalhado

Ano

2013

2014

Ano

2014

Country

**Soma de Profit**  
16.893.702,26

2013

3.878.464,51

**2014**

13.015.237,75

Canada  
2.725.557,11

**France**  
2.969.688,61

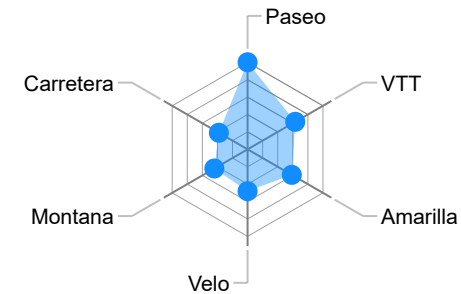
Germany  
2.562.169,35

Mexico  
2.314.852,85

United States of Ameri..  
2.442.969,84

### Soma de Profit por Product

Axis ● Soma de Profit



### Soma de Profit por Segment

Government

Small Business

Channe... M...

### Soma de Profit por Trimestre

● Aumentar ● Diminuir ● Total

