

# Car Insurance Analysis



Total Claim

1.88bn

Claim freq

19K

Avg.Houshold Income

147.25K

No of Customers

37541

No of zones

5

Gender

- ☐ Female  
☐ Male

KidsDriving

- ☐ No  
☐ Yes

Income Group

- ☐ High Income  
☐ Low Income  
☐ Middle Income  
☐ Upper-Middle Income

car\_use

- ☐ Commercial  
☐ Private

marital\_status

- ☐ Divorced  
☐ Married  
☐ Seperated  
☐ Single

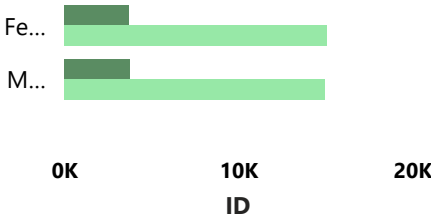
car\_make & mod...

All

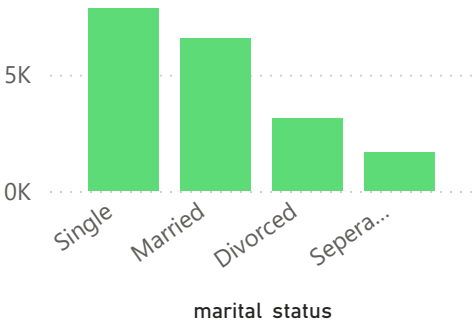
CLEAR

### Car Use by Gender

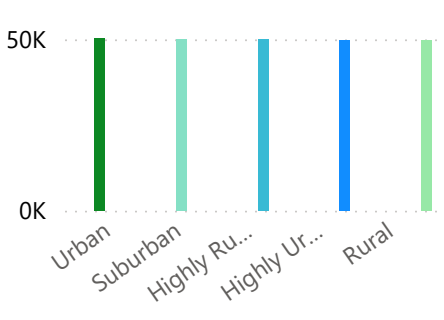
Car\_use ● Commercial ● Private



### Marital\_status & Claim Freq



### Claim\_amt by Coverage\_zone

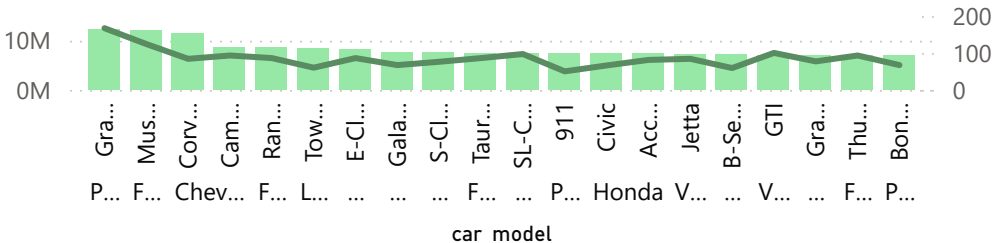


### car\_year claim\_freq

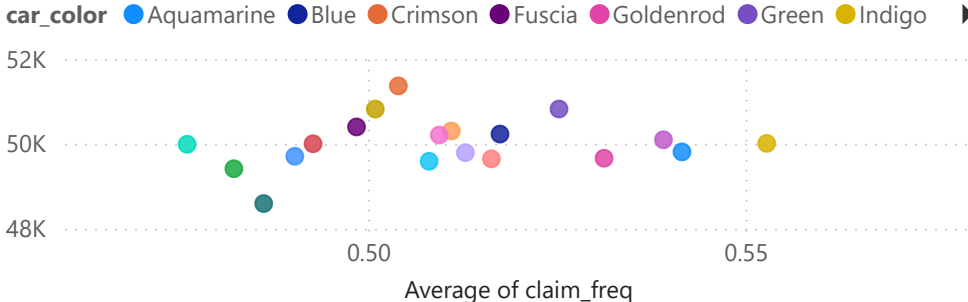
car_year	claim_freq
2006	1978
2008	1865
2009	1822
2010	1724
2007	1719
Total	37542

### Car\_make & car\_model by claim\_amt & claim\_freq

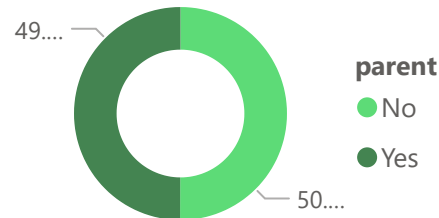
Sum of claim\_amt ● Sum of claim\_freq



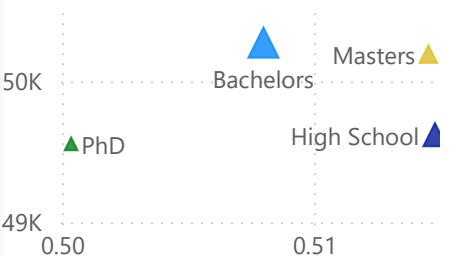
### Car\_color by claim\_freq & claim\_amt



### claim\_amt by parent



### Education by Claim\_amt & Claim Freq



### Houshold income by Claim Freq & claim\_amt

