

\$23,955

Profit

5615

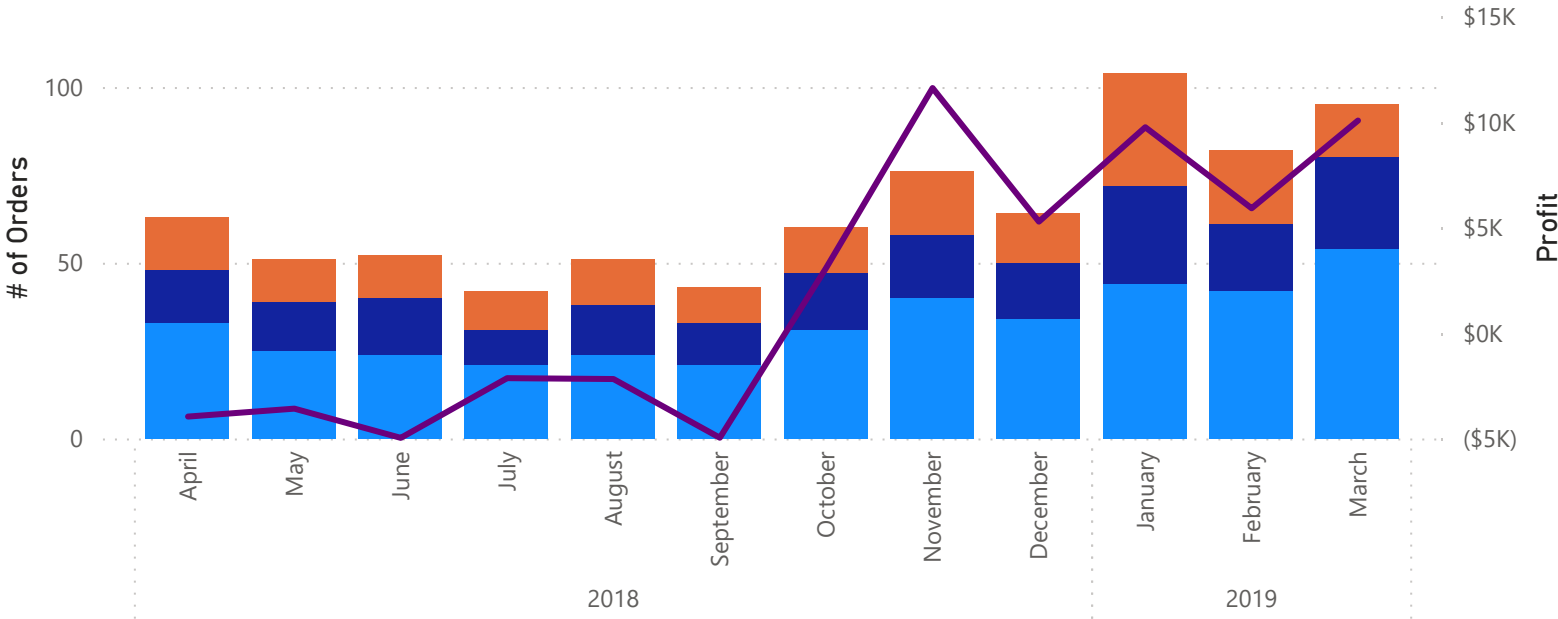
Quantity

501

of Order

Order and Profit By Category

Category Clothing Electronics Furniture Profit



4/1/2018

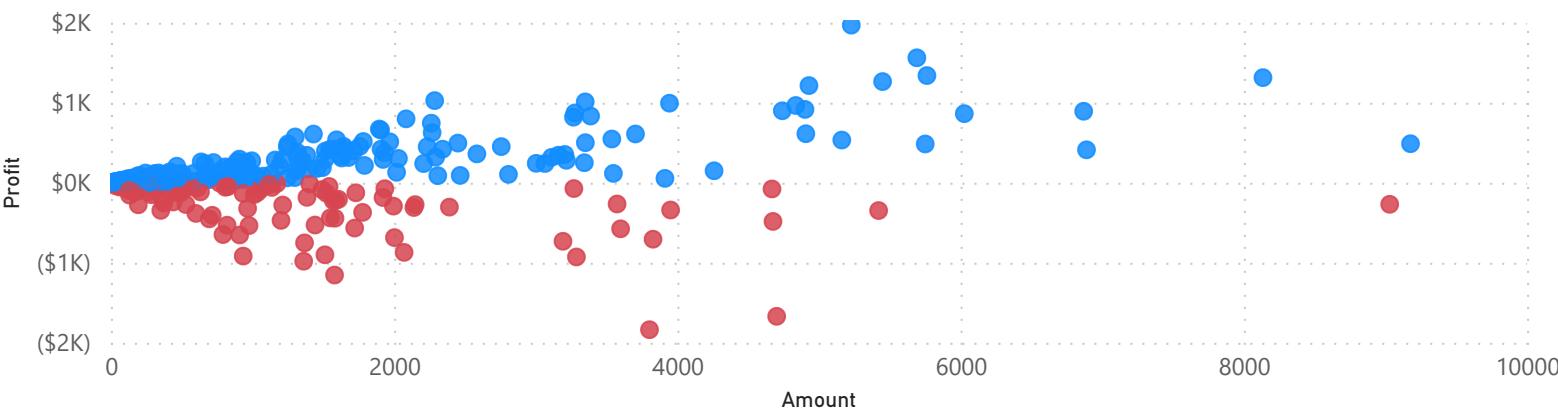
3/31/2019

Profit by Sub Category


Sub-Category	Clothing	Electronics	Furniture	Total
Accessories		\$3,559		\$3,559
Bookcases			\$4,888	\$4,888
Chairs			\$577	\$577
Electronic Games		(\$1,236)		(\$1,236)
Furnishings			\$844	\$844
Hankerchief	\$2,098			\$2,098
Kurti	\$181			\$181
Leggings	\$260			\$260
Phones		\$2,207		\$2,207
Printers		\$5,964		\$5,964
Saree	\$352			\$352
Shirt	\$1,131			\$1,131
Skirt	\$235			\$235
Stole	\$2,559			\$2,559
Tables			(\$4,011)	(\$4,011)
Total	\$11,163	\$10,494	\$2,298	\$23,955

Profit by Customer

Profit (\$1) \$1

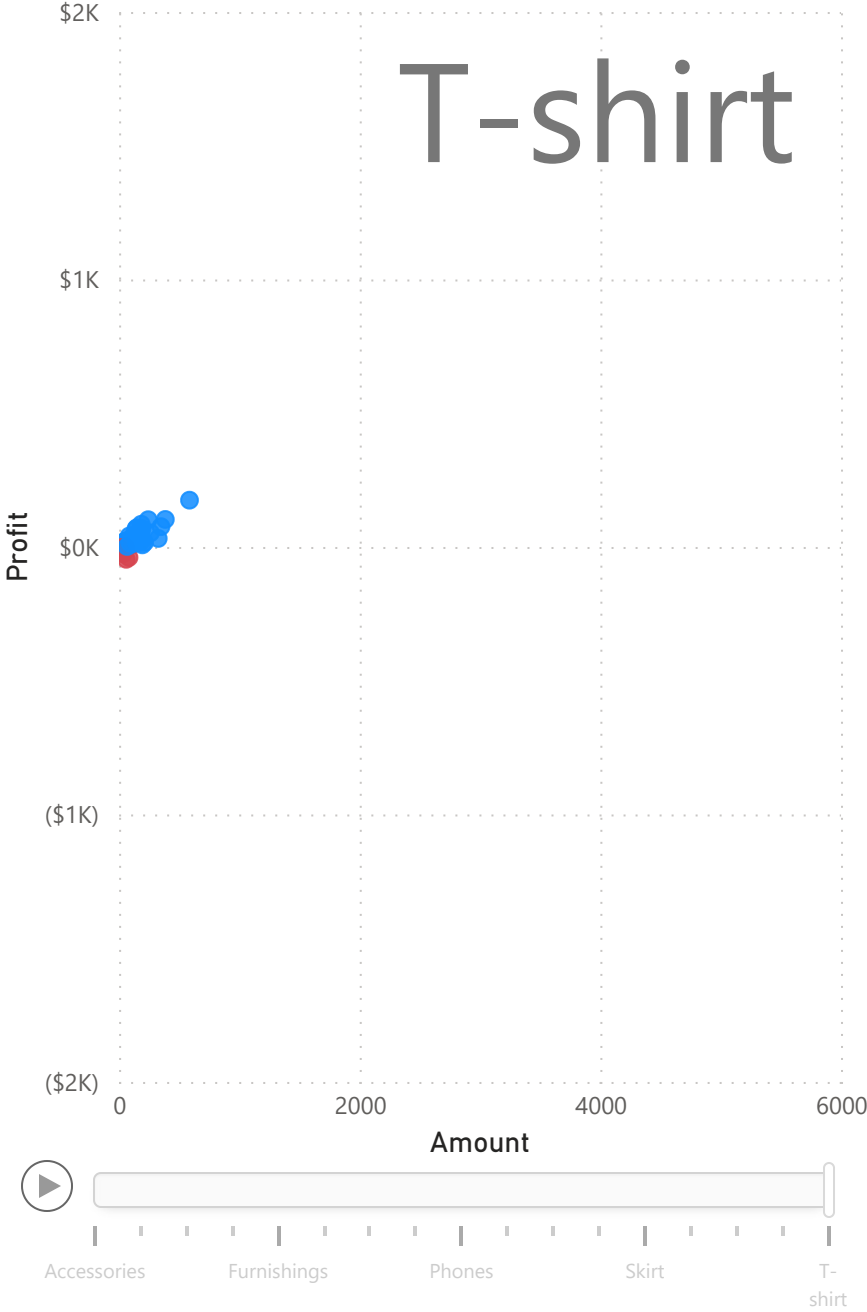


Amount and Profit by State



Profit by Customer

Profit (\$1)  \$1



Key influencers Top segments



What influences Amount to ?

When...the average of Amount increases by

Sub-Category is Printers


525.4

Sub-Category is Bookcases

456.1


Category is Electronics

313.2

 Help Q&A und...

[Add synonyms now](#)



 State that list of orders are in and total profit

